Section D Occupancy Sensors

Index

Category	Product Pag	e Number
Introduction	Adaptive Technology Occupancy Sensors	D-2
Features and Benefits	Adaptive Technology Wall Switches	D-3
	Adaptive Dual Technology Wall Switches	D-4
$\Lambda Y \mid A \mid Z \mid Z$	Adaptive Ultrasonic Wall Switches	D-4
יא איז איז	Adaptive Passive Infrared Wall Switches	D-5
$A \land X \land Z$	Passive Infrared Wall Switches	D-6
	Adaptive Technology Ceiling and Wall Mount Occupancy Sensors	D-7
Features and Benefits	Adaptive Dual Technology Ceiling Sensors	D-8
	Adaptive Ultrasonic Ceiling Sensors	D-9
$\mathcal{M} \land \mathcal{A} \lor$	Adaptive Passive Infrared Ceiling Sensors	D-10
114 / A. 14 k	Adaptive Dual Technology and Passive Infrared Wall Mount Sensors	D-11
67 / 22/ 1	Control Units and Add-A-Relay	D-12
	Outdoor Sensor	D-13
Specifications and Wiring Schematics	Dual Technology and Ultrasonic Wall Switches	D-14
	Passive Infrared Wall Switches	D-15–16
Statistical in the state	Ceiling and Wall Mount Sensors - Specifications	D-17
the state of size where we want	Outdoor Sensor	D-17
	Control Units and Add-A-Relay - Specifications	D-18
	Ceiling and Wall Mount Sensors/Control Unit - Wiring Schematics	D-19–20



H-MOSS[®] Occupancy Sensors Adaptive Technology Occupancy Sensors

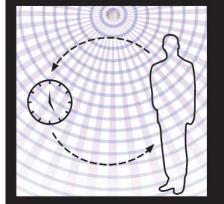
Introduction

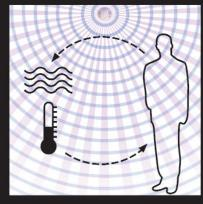
Adaptive Technology sensing technology is a Hubbell breakthrough that not only delivers benefits for those who occupy offices, conference rooms and other interior spaces. but significant advantages for architects, specifiers, contractors and building owners as well. That's because Adaptive Technology sensors use microprocessor-based technology to solve the three major problems of conventional occupancy sensors-false-ons, false-offs and the need for continuous manual adjustment.

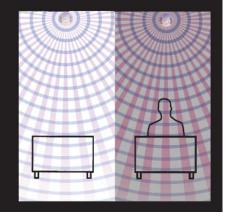
Switching lights off accidentally, even when a space is occupied, is no longer a nuisance with Hubbell Adaptive Technology sensors. Likewise, the false-ons caused by HVAC systems and other factors are a thing of the past.

Adaptive Technology Sensors Head a Complete Family of Hubbell Occupancy Sensors. Hubbell offers a full line of occupancy sensors that incorporates all three sensing technologies: Dual Technology, Passive Infrared (PIR) and Ultrasonic. Adaptive Technology is offered on Dual Technology, PIR and Ultrasonic models. For non-critical areas-for instance, seldom-used spaces such as storage closets-Hubbell also offers PIR wall switches without Adaptive Technology.

Hubbell occupancy sensors are available in wall and ceilingmount models as well as hallway and outdoor sensors. The product family also includes control units, adapter plates and all other accessories and peripheral devices. Hubbell occupancy sensors featuring Adaptive Technology sensing technology: They're assuring a bright future for all types of buildings, including yours.







Adaptive Technology Sensors Automatically Adjust Time Delays

Adaptive Technology sensors automatically adjust the time delay setting found in all occupancy sensors based on the activity level of the area's occupant or occupants. It literally "fingerprints" movements, motion patterns and occupancy habits by recording them in the microprocessor's memory. This prevents "false-offs" that result when a sensor's time delay is too short for the occupant's activity level.

Adaptive Technology Sensors Automatically Adjust Sensitivity


Not only can seasonal temperature changes cause false-offs, changes in office layout, including arrangement and density of furniture and the number of occupants, can cause them as well. Conversely falseons are caused by air currents created by HVAC systems and hallway traffic outside an area controlled by a nonadaptive sensor. Adaptive Technology sensors prevent these problems by automatically adjusting their sensitivity.

Adaptive Technology Sensors Put an End to False-Offs

Many people have had the experience: They're sitting in an office, not moving much and, suddenly, the lights go off. They wave their arms to get them back on. The same problem may occur when a large room is occupied in off-peak hours. With an Adaptive Technology sensor, if motion is detected within 15 seconds of a lights-off command, it is logged as a major error by the microprocessor. A number of corrections are initiated automatically by the sensor to adapt to the areas usage pattern.

H-MOSS[®] Occupancy Sensors Adaptive Dual Technology Wall Switches

Features and Benefits



Adaptive Passive Infrared Wall Switches

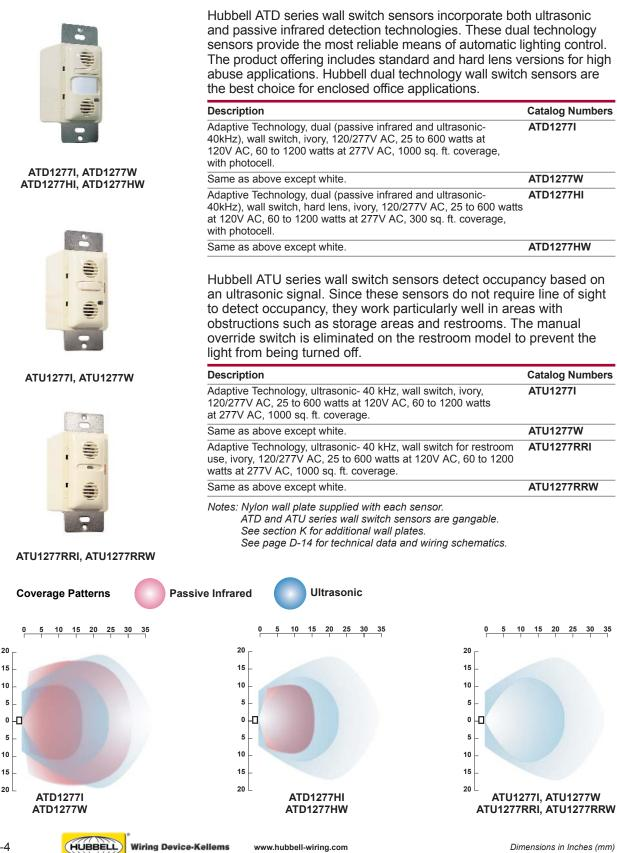
Features and Benefits

Ivory and white models available to match office decor.	Heavy-duty relay controls up 1800 watts at 120V AC or 4155 watts at 277V AC.
High density 1200 square foot coverage.	Soft tone alert provides aud indication of sensor time-ou 12 seconds prior to switchin lights out.
Front press switch allows the occupant to switch the sensor from automatic operation to momentary off mode. The sen- sor returns to automatic operation mode 30 minutes after the last detected motion.	Digital pushbutton ambient light level control located beh cover allows for quick, accura setting of ambient light thresh



H-MOSS[®] Occupancy Sensors Adaptive Technology Wall Switches

Dual Technology and Ultrasonic



H-MOSS® Occupancy Sensors Adaptive Technology Wall Switches

Passive Infrared

Hubbell AT1277 and ATP1277 series wall switch occupancy sensors utilize passive infrared technology to determine occupancy. These sensors require line of sight to detect body heat in motion. Wall switch occupancy sensors are best suited for small enclosed spaces such as offices, conference rooms, storage closets, small lunch rooms and copy rooms. Hubbell's complete offering of wall switch sensors enables you to choose the right product for these various applications.

Hubbell AT1277 series wall switches feature a heavy duty relay and zero crossing circuitry to provide the ability to switch up to 15A lighting loads. In addition, they incorporate Adaptive Technology for performance critical applications such as enclosed offices and conference rooms. Adaptive Technology sensors automatically adjust the time delay setting to fit the application. This prevents false-offs that result when a sensor's time delay is set too short for the activity level of the occupant. Product features and benefits are provided on page D-3.

Description	Catalog Numbers
Adaptive Technology, passive infrared, wall switch, ivory, 120/277V AC, 1800 watts at 120V AC, 4155 watts at 277V AC, 1200 sq. ft. coverage, with photocell.	AT1277I
Same as above except white.	AT1277W

Hubbell ATP series Adaptive Technology wall switch sensors are dual voltage rated for use on 120V or 277V AC applications. These sensors feature a pushbutton ambient light level control that allows for guick, accurate setting of the ambient light level threshold.

Description	Catalog Numbers	
Adaptive Technology, passive infrared, wall switch, ivory, 120/277V AC, 800 watts at 120V AC, 1200 watts at 277V AC, 1200 sq. ft. coverage, with photocell.	ATP1277I	
Same as above except white.	ATP1277W	
Same as above except grav.	ATP1277GY	

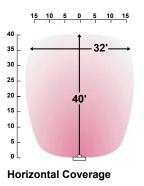
Notes: Nylon wall plate supplied with each sensor. AT and ATP series wall switches are gangable.

See section K for additional wall plates.

See page D-15 for technical data and wiring schematics.

Coverage Patterns

Passive Infrared

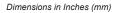


<u>.</u>	ا <u>ا</u>	₽. * ₩}		
		4.		(77.5m)
1	ابا ******		*;	
		- P		
	unden He b.off	*		
	¥764	i Santj		terizaniai Ger Renge

HUBBELL

Wiring Device-Kellems

forlied Coverage





AT1277I, AT1277W



ATP1277I, ATP1277W ATP1277GY

H-MOSS® Occupancy Sensors Wall Switches Passive Infrared



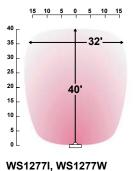
WS1277I, WS1277W



WS120I, WS120W WS277I, WS277W



Coverage Patterns

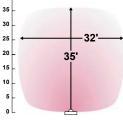


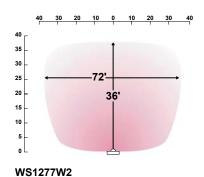
HUBBELL


Wiring Device-Kellems

40 35

Passive Infrared







www.hubbell-wiring.com

Dimensions in Inches (mm)

Hubbell WS1277 series wall switch sensors include a manual adjustment that allows the time delay to be set from 20 seconds to 30 minutes. This adjustment is concealed behind a front cover to prevent tampering. These sensors also feature a pushbutton ambient light level control that allows for guick, accurate setting of the ambient light level threshold.

Description	Catalog Numbers
Passive infrared, wall switch, ivory, 120/277V AC, 800 watts at 120V AC, 1200 watts at 277V AC, 1200 sq. ft. coverage, with photocell.	WS1277I
Same as above except white.	WS1277W

Hubbell WS series wall switch sensors include a manual adjustment that allows the time delay to be set from 30 seconds to 30 minutes. These sensors provide the most economical means of automatic lighting control.

Description	Catalog Numbers
Passive infrared, wall switch, ivory, 120V AC, 800 watts incandescent, 1000 watts fluorescent, 900 sq. ft. coverage.	WS120I
Same as above except white.	WS120W
Passive infrared, wall switch, ivory, 277V AC, 1800 watts fluorescent, 900 sq. ft. coverage.	WS277I
Same as above except white.	WS277W

Hubbell WS1277W2 passive infrared wall switch sensor is a double pole, single throw wall switch with two separate relays. This wall switch can be used for dual level switching from one or two circuits.


Description	Catalog Numbers
Passive infrared, wall switch, ivory, double pole, white 120/277V AC, 600 watts per circuit at 120V AC incandescent, 1000 watts per circuit at 120V AC fluorescent, 1800 watts at 277V AC fluorescent, 1000 sq. ft. coverage.	WS1277W2
Wall switch adapter plate for Hubbell WS1277W2. Two-gang wall plate allows one WS1277W2 to mount to a two gang box.	WSAP
Notes: Nylon wall plate supplied with each sensor except WS12 (not required in 1-gang applications).	77W2

All wall switches are gangable except WS1277W2. See section K for additional wall plates. See pages D-15-16 for technical data and wiring schematics.


Wall Switches

H-MOSS[®] Occupancy Sensors Adaptive Technology Ceiling Sensors

Features and Benefits



Adaptive Technology Wall Mount Sensors Features and Benefits





H-MOSS[®] Occupancy Sensors Adaptive Technology Ceiling Sensors

Dual (Ultrasonic and Passive Infrared)

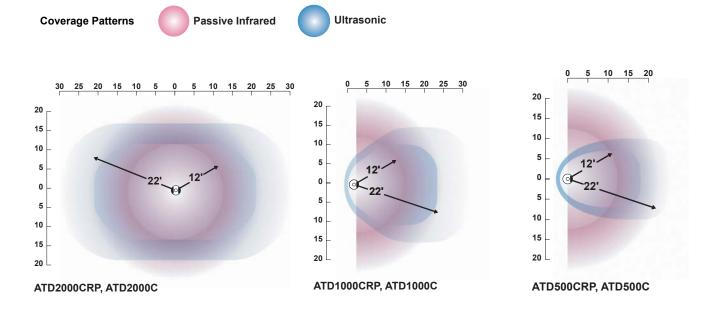


ATD2000CRP, ATD2000C

ATD500CRP, ATD500C ATD1000CRP, ATD1000C Hubbell ATD series sensors incorporate both ultrasonic and passive infrared detection technologies. These dual technology sensors provide the most reliable means of automatic lighting control. Common applications include open office spaces, conference rooms, classrooms and executive offices where flawless performance is necessary. An isolated relay and photocell are included on models with "RP" suffix. A CU series control unit is required for use with ATD series sensors.

DescriptionCatalog NumbersAdaptive Technology, dual (passive infrared & ultrasonic-32kHz), 2000 sq. ft. coverage, with isolated relay and photocell.ATD2000CRPAdaptive Technology, dual (passive infrared & ultrasonic-32kHz), 2000 sq. ft. coverage.ATD2000CAdaptive Technology, dual (passive infrared & ultrasonic-32kHz), 2000 sq. ft. coverage.ATD1000CRPAdaptive Technology, dual (passive infrared & ultrasonic-32kHz), 1000 sq. ft. coverage, with isolated relay and photocell.ATD1000CRPAdaptive Technology, dual (passive infrared & ultrasonic-32kHz), 1000 sq. ft. coverage.ATD1000CAdaptive Technology, dual (passive infrared & ultrasonic-32kHz), 1000 sq. ft. coverage.ATD500CRPAdaptive Technology, dual (passive infrared & ultrasonic-40kHz), 500 sq. ft. coverage, with isolated relay and photocell.ATD500CRPAdaptive Technology, dual (passive infrared & ultrasonic-40kHz), 500 sq. ft. coverage, with isolated relay and photocell.ATD500CRPAdaptive Technology, dual (passive infrared & ultrasonic-40kHz), 500 sq. ft. coverage, with isolated relay and photocell.ATD500CRP		
ultrasonic-32kHz), 2000 sq. ft. coverage, with isolated relay and photocell. AtD2000C Adaptive Technology, dual (passive infrared & ultrasonic-32kHz), 2000 sq. ft. coverage. AtD1000CRP Adaptive Technology, dual (passive infrared & ultrasonic-32kHz), 1000 sq. ft. coverage, with isolated relay and photocell. AtD1000CRP Adaptive Technology, dual (passive infrared & ultrasonic-32kHz), 1000 sq. ft. coverage, with isolated relay and photocell. AtD1000C Adaptive Technology, dual (passive infrared & ultrasonic-32kHz), 1000 sq. ft. coverage. AtD500CRP Adaptive Technology, dual (passive infrared & ultrasonic-40kHz), 500 sq. ft. coverage, with isolated relay and photocell. AtD500CRP Adaptive Technology, dual (passive infrared & AtD500CRP AtD500CRP	Description	Catalog Numbers
ultrasonic-32kHz), 2000 sq. ft. coverage. Adaptive Technology, dual (passive infrared & ultrasonic-32kHz), 1000 sq. ft. coverage, with isolated relay and photocell. Adaptive Technology, dual (passive infrared & ultrasonic-32kHz), 1000 sq. ft. coverage. Adaptive Technology, dual (passive infrared & ultrasonic-32kHz), 1000 sq. ft. coverage. Adaptive Technology, dual (passive infrared & ultrasonic-40kHz), 500 sq. ft. coverage, with isolated relay and photocell. Adaptive Technology, dual (passive infrared & ultrasonic-40kHz), 500 sq. ft. coverage, with Adaptive Technology, dual (passive infrared & AtD500CRP	ultrasonic-32kHz), 2000 sq. ft. coverage, with	ATD2000CRP
ultrasonic-32kHz), 1000 sq. ft. coverage, with isolated relay and photocell. Adaptive Technology, dual (passive infrared & ATD1000C ultrasonic-32kHz), 1000 sq. ft. coverage. Adaptive Technology, dual (passive infrared & ATD500CRP ultrasonic-40kHz), 500 sq. ft. coverage, with isolated relay and photocell. Adaptive Technology, dual (passive infrared & ATD500CRP		ATD2000C
ultrasonic-32kHz), 1000 sq. ft. coverage. Adaptive Technology, dual (passive infrared & ultrasonic-40kHz), 500 sq. ft. coverage, with isolated relay and photocell. Adaptive Technology, dual (passive infrared & ATD500CRP Adaptive Technology, dual (passive infrared & ATD500CRP)	ultrasonic-32kHz), 1000 sq. ft. coverage, with	ATD1000CRP
ultrasonic-40kHz), 500 sq. ft. coverage, with isolated relay and photocell. Adaptive Technology, dual (passive infrared & ATD500C		ATD1000C
	ultrasonic-40kHz), 500 sq. ft. coverage, with	ATD500CRP
		ATD500C

Notes: A CU series control unit is required for use with ATP series ceiling sensors. See page D-12 for control units and Add-A-Relay. See pages D-17–20 for technical data and wiring schematics.



D-8

H-MOSS[®] Occupancy Sensors Adaptive Technology Ceiling Sensors Ultrasonic

Hubbell ATU series sensors detect occupancy based on an ultrasonic signal. Since these sensors do not require line of sight to detect occupancy, they work particularly well in areas with obstructions such as restrooms and storage rooms. Another common application is hallways. An isolated relay and photocell are included on models with "RP" suffix. A CU series control unit is required for use with ATU series sensors

Description	Catalog Numbers	
Adaptive Technology, ultrasonic-32kHz, 2000 sq. ft. coverage, with isolated relay and photocell.	ATU2000CRP	
Adaptive Technology, ultrasonic-32kHz, 2000 sq. ft. coverage.	ATU2000C	
Adaptive Technology, ultrasonic-32kHz, 1000 sq. ft. coverage, with isolated relay and photocell.	ATU1000CRP	
Adaptive Technology, ultrasonic-32kHz, 1000 sq. ft. coverage.	ATU1000C	
Adaptive Technology, ultrasonic-40kHz, 500 sq. ft. coverage, with isolated relay and photocell.	ATU500CRP	
Adaptive Technology, ultrasonic-40kHz, 500 sq. ft. coverage.	ATU500C	

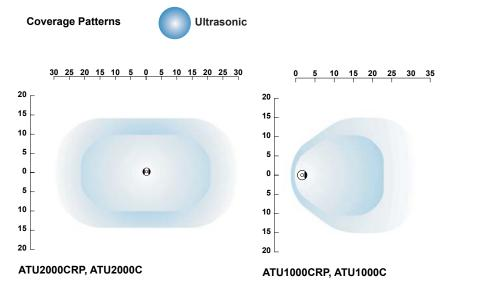
Notes: A CU series control unit is required for use with ATU series ceiling sensors. See page D-12 for control units and Add-A-Relay. See pages D-17–20 for technical data and wiring schematics.



ATU2000CRP, ATU2000C



ATU500CRP, ATU500C ATU1000CRP, ATU1000C







H-MOSS[®] Occupancy Sensors Adaptive Technology Ceiling Sensors

Passive Infrared



ATP600CRP, ATP600C ATP1500CRP, ATP1500C

Hubbell ATP series ceiling sensors detect occupancy based on a passive infrared signal. They are available with a wide view lens (ATP 1500C series) for large areas with multiple occupants and a high density lens (ATP600C series) for areas with a single occupant where small motion detection is desired. Each sensor includes an infrared masking kit which can be used to reduce the coverage area. Models with an "RP" suffix include an isolated relay and photocell. A CU series control unit is required for use with ATP series ceiling sensors.

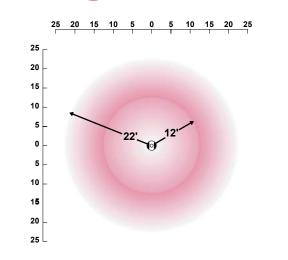
Description	Catalog Numbers
Adaptive Technology, passive infrared, wide view lens, 1500 sq. ft. coverage, with isolated relay and photocell.	ATP1500CRP
Adaptive Technology, passive infrared, wide view lens, 1500 sq. ft. coverage.	ATP1500C
Adaptive Technology, passive infrared, wide view lens, 600 sq. ft. coverage, with isolated relay and photocell.	ATP600CRP
Adaptive Technology, passive infrared, wide view lens, 600 sq. ft. coverage.	ATP600C

Notes: A CU series control unit is required for use with ATP series ceiling sensors. See page D-12 for control units and Add-A-Relay.

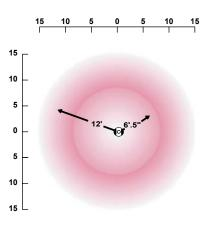
See pages D-17–20 for technical data and wiring schematics.

Coverage Patterns

Passive Infrared



ATP1500CRP, ATP1500C



ATP600CRP, ATP600C



H-MOSS[®] Occupancy Sensors Adaptive Technology Wall Mount Sensors

Dual (Ultrasonic and Passive Infrared) and Passive Infrared

The Hubbell Adaptive Technology wall mount sensor offering includes dual technology and passive infrared sensors with a 1600 square foot coverage pattern as well as passive infrared sensors for high bay applications in warehouse aisle ways. The wall mount sensors include a swivel mounting bracket that allows the sensor to be ceiling or wall mounted. This makes them suitable for applications with ceiling heights over 12 ft. The ceiling bracket is also designed to accept surface raceway for hard ceiling applications. Models with "RP" suffix include an isolated relay and photocell. A CU series control unit is required for use with ATD and ATP series wall mount sensors.

Dual Technology

Description	Catalog Numbers
Adaptive Technology, dual (passive infrared & ultrasonic- 32kHz), 1600 sq. ft. coverage, with isolated relay and photocell.	ATD1600WRP
Adaptive Technology, dual (passive infrared & ultrasonic- 32kHz), 1600 sq. ft. coverage.	ATD1600W
Passive Infrared	
Description	Catalog Numbers
Adaptive Technology, passive infrared, 1600 sq. ft. coverage, with isolated relay and photocell.	ATP1600WRP
Adaptive Technology, passive infrared, 1600 sq. ft. coverage.	ATP1600W
Adaptive Technology, passive infrared, 120 linear ft. coverage for aisle ways in high bay applications, with isolated relay and photocell.	ATP120HBRP
Adaptive Technology, passive infrared, 120 linear ft. coverage for aisle ways in high bay applications.	ATP120HB

Notes: A CU series control unit is required for use with ATD & ATP series sensors. See page D-12 for control units and Add-A-Relay.

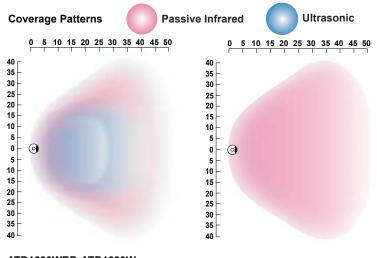
See pages D-17-20 for technical data and wiring schematics.

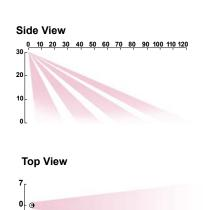


ATD1600W, ATD1600WRP



ATP1600W, ATP1600WRP ATP120HB, ATP120HBRP





ATP120HBRP, ATP120HB

ATD1600WRP, ATD1600W

Dimensions in Inches (mm)

ATP1600WRP, ATP1600W

www.hubbell-wiring.com





CU120A, CU230A CU277A, CU347A



AAR

Control Units

Hubbell CU series control units are required for use with Hubbell ATD, ATU and ATP series ceiling and wall mount sensors. The control units provide a 24V DC power supply for 1 to 3 sensors or sensor/Add-A-Relay combinations and contain an internal relay for the control of an external lighting load.

Description	Catalog Numbers
Control Unit, 120V AC, 60 Hz, for use with ATD, ATU and ATP series ceiling and wall mount sensors.	CU120A
Control Unit, 230V AC, 50/60 Hz, for use with ATD, ATU and ATP series ceiling and wall mount sensors.	CU230A
Control Unit, 277V AC, 60 Hz, for use with ATD, ATU and ATP series ceiling and wall mount sensors.	CU277A
Control Unit, 347V AC, 60 Hz, for use with ATD, ATU and ATP series ceiling and wall mount sensors.	CU347A

Add-A-Relay

Hubbell AAR Add-A-Relay is designed for use with Hubbell CU series control units and Hubbell ATD, ATU and ATP series ceiling and wall mount sensors. The AAR contains an internal relay for control of an external lighting load. The AAR requires a 24V DC power supply from the Hubbell CU series control unit. The AAR is typically used when:

- 1. It is desired to switch more than one circuit when occupancy is sensed.
- 2. The lighting load exceeds the maximum rating of the control unit.

Description	Catalog Number
Add-A-Relay, for use with CU series control units.	AAR
Note: One nerve D 10 00 for to obvious data and wining achematics	

Note: See pages D-18-20 for technical data and wiring schematics.



H-MOSS® Occupancy Sensors MOTION ALERT Outdoor Sensor

Passive Infrared

Hubbell OS270BZ is a passive infrared sensor specifically designed for outdoor applications. The OS270BZ features a rugged metallic housing with an integral lens guard for abuse resistance, a conformal coated printed circuit board to prevent premature failure caused by moisture ingress and a durable multi-segmented lens for improved coverage and reliability. The OS270BZ provides a 270 degree coverage pattern with a range of up to 100 feet. Hubbell OS270BZ offers energy savings, convenience and security in outdoor applications.

Description	Catalog Number
Outdoor sensor, passive infrared, bronze, 120V AC, 1000 watts,	OS270BZ
incandescent, with photocell.	

Operating Characteristics

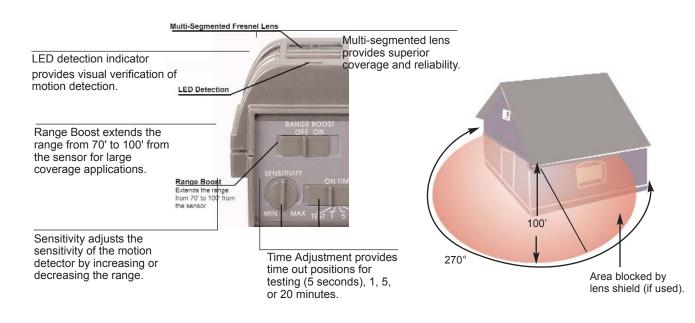
st (5 seconds), 1, 5 or 20 minutes.
) degrees.
evels of vertical fields.
2 feet above ground.

Control Adjustments

The Hubbell OS270BZ motion detector has adjustments for time, sensitivity and range. The controls are located in a concealed control compartment on the bottom of the motion detector and are illustrated below.



OS270BZ



Outdoor Sensor



H-MOSS® Occupancy Sensors Specifications and Wiring Schematics

Dual Technology and Ultrasonic Wall Switches

Adaptive Dual Technology Wall Switch ATD1277 Series Wall Switches

Electrical	ATD1277 Series
Power Supply Load Capacity	120/277V AC, 60 Hz.
120V AC	25 to 600 watts.
277V AC	60 to 1200 watts.
Agency Approvals	UL Listed, cUL Certified.
Physical	
Housing Lens	High impact plastic. Polyethylene.
Dimensions Mounting Height	Face 2.60"H x 1.28"W, 0.58"D (from wall out). 42 to 54 inches above floor.
Environmental	
Operating	32° F to 104° F (0° C to 40° C) with rate of change not exceeding 20° F (11° C) per hour; 0% to 95% non-condensing relative humidity.
Storage	-20° F to 150° F (-29° C to 65° C); 0% to 95% non-condensing relative humidity.
Controls	
Time Delay Ambient Light Front Press Switch Sensitivity	Adaptive 0% to 100%.
Service Switch	Air gap off.
Sensing Indicator	
Passive Infrared	Red LED.
Ultrasonic	Green LED.

Adaptive Technology Ultrasonic Wall Switch ATU1277 Series Wall Switches

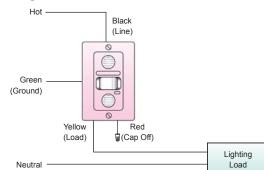
Electrical	ATU1277 Series		
Power Supply Load Capacity	120/277V AC, 60 Hz.		
120V AC	25 to 600 watts.		
277V AC	25 to 1200 watts.		
Agency Approvals	UL Listed, cUL Certified.		
Physical			
Housing	High impact plastic		
Dimensions	Face 2.60"H x 1.28"W, 0.58"D (from wall out).		
Mounting Height	42 to 54 inches above floor.		
Environmental			
Operating	32° F to 104° F (0° C to 40° C) with		
	rate of change not exceeding 20° F		
	(11° C) per hour; 0% to 95% non-condensing		
Ctorogo	relative humidity.		
Storage	-20° F to 150° F (-29° C to 65° C); 0% to 95% non-condensing relative humidity.		
	non-condensing relative numbers.		
Controls			
Time Delay	Digital, adaptive 4-32 mins.		
	(Restroom Model) 20 min. default.		
	Auto/Off except Restroom Model.		
Sensitivity	Adaptive 0% to 100%.		
Service Switch	Air gap off.		
Sensing Indicator			
Ultrasonic	Green LED.		

Wiring Schematic ATD1277 and ATU1277 Series Wall Switch Sensors

Low Wattage Applications (yellow wire): 25-240 Watts at 120V AC 60-550 Watts at 277V AC

Normal Wiring

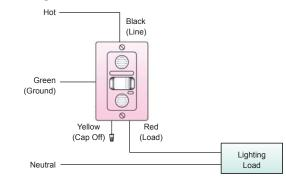
Specifications and Wiring Schematics



Wiring Schematic ATD1277 and ATU1277 Series Wall Switch Sensors

Low Wattage Applications (red wire): 160-600 Watts at 120V AC 370-1200 Watts at 277V AC

Normal Wiring

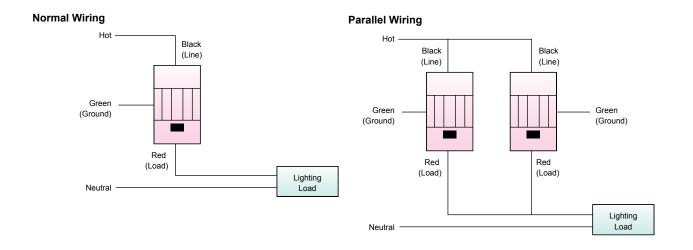


Adaptive Technology PIR Wall Switch AT1277 Series Wall Switches

Electrical	AT1277 Series
Power Supply Load Capacity	120/277V AC, 50/60 Hz.
120V AC	0 to 1800 watts.
277V AC	0 to 4155 watts.
Agency Approvals	UL Listed, cUL Certified.
Physical	
Housing	Flame retardant UL 94 V-0 ABS
Lens	Polyethylene.
Dimensions	Face 2.61" H x 1.29" W, 0.73" D (from wall out).
Mounting Height	42 to 54 inches above floor.
Environmental	
Operating	32° F to 122° F (0° C to 50° C) with rate of change not exceeding 20° F (11° C) per hour; 20% to 90% non- condensing relative humidity.
Storage	-20° F to 150° F (-29° C to 65° C); 20% to 90% noncondensing relative humidity.
Controls	
Time Delay	Digital, test (15 seconds), Adaptive 5 to 30 minutes.
Ambient Light	Digital, pushbutton, 30 to 300 foot candles.
Front Press Switch	Auto/Momentary Off (30 minutes after last motion, switch returns to automatic mode).
Service Switch	Auto/Off.
Sensing Indicators	
Passive Infrared	2-color LED, (red,green).

Adaptive Technology PIR Wall Switch ATP1277 and WS1277 Series Wall Switches			
Electrical	ATP1277 Series, WS1277 Series		
Power Supply Load Capacity	120/277V AC, 60 Hz.		
Incandescent	0 to 800 watts		
120V Ballast	0 to 800 watts.		
277V Ballast	0 to 1200 watts.		
Agency Approvals	UL Listed, cUL Certified.		
Physical			
Housing	Flame retardant UL 94 V-0 ABS		
Lens	Polyethylene.		
Dimensions	Face 2.61" H x 1.29" W, 0.73" D (from wall out).		
Mounting Height	42 to 54 inches above floor.		
Environmental			
Operating Storage	32° F to 122° F (0° C to 50° C) with rate of change not exceeding 20° F (11° C) per hour; 20% to 90% non- condensing relative humidity. -40° F to 150° F (-40° C to 65° C); 20% to 90% noncondensing relative humidity.		
Controls			
Time Delay			
ATP1277 Series	Digital, test (20 seconds),		
W04077 0	Adaptive 5 to 30 minutes.		
WS1277 Series	Manual 20 seconds -30 minutes. Digital, pushbutton,		
Ambient Light	30 to 300 foot candles.		
Front Press Switch	Auto/Momentary Off		
	(30 minutes after last motion,		
	switch returns to automatic mode).		
Service Switch	Auto/Off		
Sensing Indicators			
Passive Infrared	Red LED.		

Wiring Schematic AT1277, ATP1277 and WS1277 Series Wall Switches





H-MOSS[®] Occupancy Sensors **Specifications and Wiring Schematics**

Passive Infrared Wall Switches

Passive Infrared Wall Switches WS120I, WS120W, WS277I, WS277W		Wiring Schematic WS120 and WS277 Series Wall Switches	
Electrical	WS120I, WS120W	WS277I, WS277W	Normal Wiring
Power Supply Load Capacity	120V AC, 60 Hz.	277V AC, 60 Hz.	Hot Black (Line)
Incandescent 120V Ballast 277V Ballast Agency Approvals	0 to 800 watts. 0 to 1000 watts. NA UL Listed, cUL Certified.	NA NA 0 to 1800 watts. UL Listed, cUL Certified.	Green (Ground)
Physical	WS120I, WS120W, WS2	77I, WS277W	
Housing Lens Dimensions Mounting Height	High-impact ABS. Polyethylene. Face 2.6"H x 1.3"W, 0.51 42 to 54 inches above flo	· · · · · · · · · · · · · · · · · · ·	Red (Load) Neutral
Environmental			
Operating	32° F to 122° F (0° C to 5 rate of change not excee (11° C) per hour; 20% to relative humidity.	ding 20° F	Parallel Wiring Hot Black (Line) Black (Line)
Storage	-40° F to 150° F (-40° C t 20% to 90% noncondens		
Controls			Green Green
Time Delay Front Press Switch Manual Override Bypass	30 seconds to 30 minutes Auto/Off. Override ON key provide		(Ground) (Ground) (Ground)
Sensing Indicator			(Load) (Load)
Passive Infrared	Red LED.		

Passive Infrared Wall Switches

Wiring Schematic

Passive Infrared Wall Switch for Dual Level Lighting	
WS1277W2	

Electrical	WS1277W2
Power Supply Load Capacity	120/277V AC, 60 Hz.
Incandescent	0 to 600 watts each circuit.
120V Ballast	0 to 1000 watts each circuit.
277V Ballast	0 to 1800 watts each circuit.
Agency Approvals	UL Listed, cUL Certified.
Physical	
Housing	High-impact ABS.
Lens	Polyethylene.
Dimensions	Face 4.54"H x 2.79"W, 0.95" (from wall out).
Mounting Height	42 to 54 inches above floor.
Environmental	
Operating	32° F to 122° F (0° C to 50° C) with rate of change not exceeding 20° F (11° C) per hour; 20% to 90% noncondensing relative humidity.
Storage	-40° F to 150° F (-40° C to 65° C);
	20% to 90% noncondensing relative humidity.
Controls	
Time Delay	3 to 30 minutes.
Front Rocker Switches (two)	Auto/Off.
Manual Override Bypass	Override ON key provided.
Sensing Indicator	
Passive Infrared	Red LED.

Wiring Schematic WS1277W2 Wall Switch

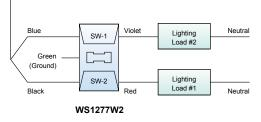
Neutral

Dual Level Switching of Two Circuits

Line (Hot) Circuit #1 Line (Hot) Circuit #2 Blue Violet Lighting Load #2 Neutral SW-1 Green (Ground) Γ Lighting SW-2 Load #1 Black Red Neutral WS1277W2

Dual Level Switching of a Single Circuit

Line (Hot)





Lighting Load

H-MOSS[®] Occupancy Sensors Specifications and Wiring Schematics

Ceiling and Wall Mount Sensors, Outdoor Sensor

Adaptive Dual Technology, Ultrasonic and Passive Infrared Ceiling and Wall Mount Sensors ATD, ATU, ATP Series Ceiling and Wall Mount Sensors

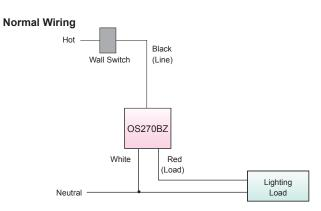
-		
-	o ofri o ol	

Electrical				
Power Requirements	24V DC nominal, 33mA from Hubbell CU series control unit			
Isolated Relay	Normally open and normally closed.			
(sensors with RP suffix)				
Agency Approvals	UL Listed.			
Physical	Ceiling Sensors			
Housing	Flame retardant UL 94 V-0 ABS.			
Lens	Polyethylene.			
Dimensions	4.5" diameter, 1.5" height.			
Color	Office white.			
Mounting Height	8 to 12 feet.			
Physical	Wall Mount Sensors			
Housing	Flame retardant UL 94 V-0 ABS.			
Lens	Polyethylene.			
Dimensions	6" H x 2" W x 1.5" D.			
Color	Office white.			
Mounting Height	8 to 12 feet.			
Environmental				
Operating	32° F to 104° F (0° C to 40° C) with			
	rate of change not exceeding 20° F			
	(11° C) per hour; 0% to 95% non-			
	condensing relative humidity.			
Storage	-20° F to 150° F (-29° C to 65° C);			
	0% to 95% non-condensing relative			
	humidity.			
Controls				
Time Delay	Test (8 seconds), adaptive 8 to 40 minutes.			
Ambient Light	1 to 1000 foot candles.			
(sensors with RP suffix)) terminals available			
Sensitivity	Adaptive 0 to 100%.			
Sensing Indicators				
Ultrasonic	Green LED.			
(ATD and ATU Series)				
Passive Infrared	Red LED.			
(ATD and ATP Series)				

MOTION ALERT Passive Infrared Outdoor Sensor OS270BZ

Electrical			
Power Supply Sensor Load Capa Agency Approvals			
Physical			
Housing Lens Dimensions Mounting Height	Cast metal. Polyethylene. 9.75" L x 4" W x 2.75" H. 6 to 12 feet above ground.		
Environmental			
Operating Storage Relative Humidity	-40° F to 150° F (-40° C to 66° C) with rate of change not exceeding 20° F (11° C) per hour. -40° F to 150° F (-40° C to 66° C). Raintight per UL773A.		
Controls			
Time Delay Ambient Light Sensitivity Range Boost	Test (5 seconds), 1, 5 or 20 minutes. Photocell deactivates unit in daylight. 0 to 100%. Extends range from 70 ft. to 100 ft.		
Sensing Indicator	rs		
Passive Infrared	Red LED.		

Wiring Schematic OS270BZ Outdoor Sensor





H-MOSS® Occupancy Sensors Specifications Control Units and Add-A-Relay

CU Series Control Units CU120A, CU230A, CU277A, CU347A

Electrical	CU120A		CU230A	CU277A	CU347A	
Power Supply	120V AC, 60 Hz.		230V AC, 50/60 Hz.	277V AC, 60 Hz.	347V AC, 60 Hz.	
Power Output	24V DC, 100mA.		24V DC, 100mA.	24V DC, 100mA.	24V DC, 100mA.	
Load Capacity						
Incandescent	0 to 1800 watts.		NA	NA	NA	
120V Ballast	0 to 2400 watts.		NA	NA	NA	
230V Ballast	NA		0 to 3680 watts.	NA	NA	
277V Ballast	NA		NA	0 to 5540 watts.	NA	
347V Ballast	NA		NA	NA	0 to 5205 watts.	
AT Sensor/AAR Capacity	1 to 3 combined.		1 to 3 combined.	1 to 3 combined.	1 to 3 combined.	
Agency Approvals	UL Listed, cUL Cer	tified.	UL Listed, cUL Certified.	UL Listed, cUL Certified.	UL Listed, cUL Certified.	
Physical		All Cl	J Series Control Units			
Housing		Flame	e retardant UL 94-5V plasti	C.		
Dimensions			. x 2.33"W x 1.36"H. ່			
Color		Black.				
Environmental						
Operating			32° F to 104° F (0° C to 40° C);			
		0% to 90% noncondensing relative humidity.				
Storage		-20° F to 150° F (-29° C to 65° C);				
5		0% to 90% noncondensing relative humidity.				

Add-A-Relay

24V DC nominal, 33mA from Hubbell CU series control unit.		
0 to 1800 watts.		
0 to 2400 watts.		
0 to 3680 watts.		
0 to 5540 watts.		
0 to 5205 watts.		
UL Listed.		
Flame retardant UL 94-5V plastic.		
3.69" L x 2.33" W x 1.36" H.		
Black.		
32° F to 104° F (0° C to 40° C);		
0% to 90% noncondensing relative humidity.		
-20° F to 150° F (-29° C to 65° C);		
0% to 90% noncondensing relative humidity.		



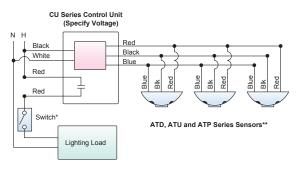
H-MOSS® Occupancy Sensors Wiring Schematics

Ceiling and Wall Mount Sensors

Adaptive Dual Technology, Ultrasonic, and Passive Infrared Ceiling and Wall Mount Sensors ATD, ATU and ATP Series Ceiling and Wall Mount Sensors

Single Circuit Application:

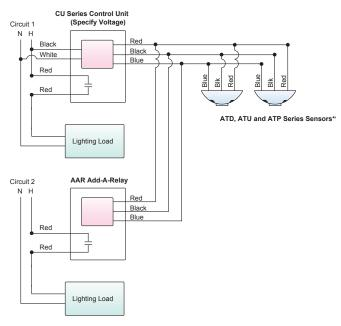
1 to 3 sensors wired to control unit with optional override off switch.



* Optional Override Off Switch

Two Circuit Application:

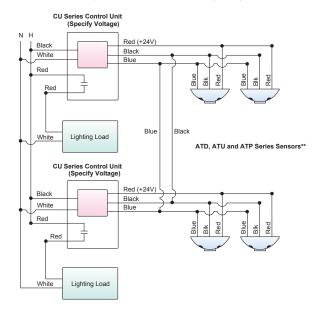
1 to 2 sensors wired to control unit and Add-A-Relay (control unit switches circuit 1, Add-A-Relay switches circuit 2).



**NOTE: For wiring sensors with isolated relay and photocell option (models with "RP" suffix): Photocell Option: Cap off Blue sensor wire. Connect Grey sensor wire to Blue control unit wire. Isolated Relay Option: Common-Blue/White wire, Normally Closed-Black/White wire, Normally Open-Yellow/White wire.

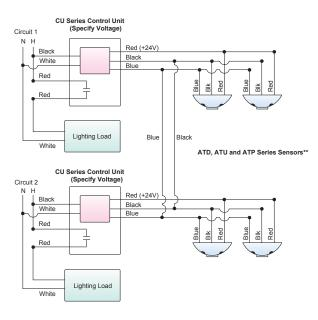
Single Circuit Application:

Two control units wired in parallel to operate 4 to 6 sensors in a single zone. Maximum 3 sensors per control unit. (Any sensor will activate lighting.)



Two Circuit Application:

Two control units wired in two circuits to operate 3 to 6 sensors in a single zone. Maximum 3 sensors per control unit. (Any sensor will activate both lighting loads.)



Wiring Device-Kellems

HUBBELL

H-MOSS[®] Occupancy Sensors Wiring Schematics

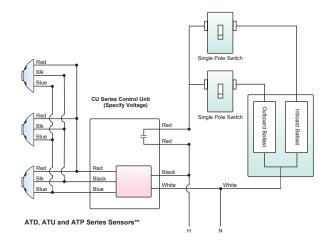
Ceiling and Wall Mount Sensors

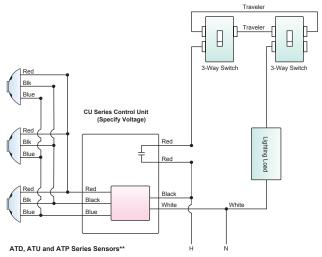
Adaptive Technology Dual, Ultrasonic, and Passive Infrared Ceiling and Wall Mount Sensors. ATD, ATU and ATP Series Ceiling and Wall Mount Sensors

Single Circuit, Dual Level Switching Application: 1 to 3 sensors wired to control unit with optional override off switches.

Single Circuit, 3-Way Switching Application:

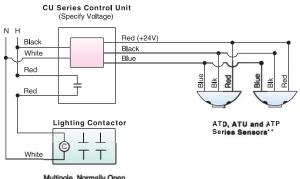
1 to 3 sensors wired to control unit with optional override off switches.





Multi-Circuit Application:

1 to 3 sensors wired to control unit that is wired to a multi-pole lighting contactor.



Multipole, Normally Open Lighting contactor to be supplied by Contractor

**NOTE: For wiring sensors with isolated relay and photocell option (models with "RP" suffix): Photocell Option: Cap off Blue sensor wire. Connect Grey sensor wire to Blue control unit wire. Isolated Relay Option: Common-Blue/White wire, Normally Closed-Black/White wire, Normally Open-Yellow/White wire.

Single Circuit, 4-Way Switching Application:

1 to 3 sensors wired to control unit with optional override off switches.

