3.2x1.6mm SMD CHIP LED LAMP

Part Number: APTR3216QBC/D Blue



ATTENTION OBSERVE PRECAUTIONS FOR HANDLING ELECTROSTATIC DISCHARGE SENSITIVE DEVICES

Features

- 3.2mmx1.6mm SMT LED,1.05mm thickness.
- Low power consumption.
- Wide viewing angle.
- Ideal for backlight and indicator.
- Vavrious colors and lens types available.
- Package : 2000pcs / reel.
- Moisture sensitivity level : level 3.
- RoHS compliant.

Description

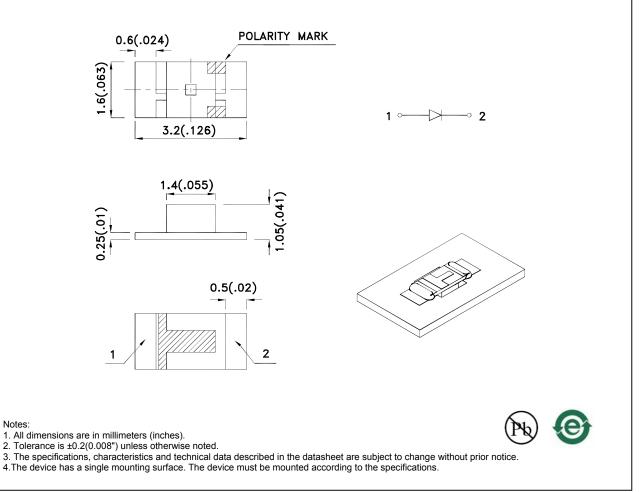
The Blue source color devices are made with InGaN Light Emitting Diode.

Static electricity and surge damage the LEDS.

It is recommended to use a wrist band or anti-electrostatic glove when handling the LEDs.

All devices, equipment and machinery must be electrically grounded.

Package Dimensions



SPEC NO: DSAH3803 APPROVED: WYNEC REV NO: V.4 CHECKED: Allen Liu DATE: APR/20/2011 DRAWN: J.Yu PAGE: 1 OF 5 ERP: 1203002394

Selection Guide

Selection Guide						
Part No.	Dice	Lens Type	lv (mcd) [2] @ 20mA		Viewing Angle [1]	
			Min.	Тур.	201/2	
APTR3216QBC/D	Blue (InGaN)	Water Clear	55	100	120°	

Notes:

θ1/2 is the angle from optical centerline where the luminous intensity is 1/2 of the optical peak value.
Luminous intensity/ luminous Flux: +/-15%.

Electrical / Optical Characteristics at TA=25°C

Symbol	Parameter	Device	Тур.	Max.	Units	Test Conditions
λpeak	Peak Wavelength	Blue	468		nm	I⊧=20mA
λD [1]	Dominant Wavelength	Blue	470		nm	I⊧=20mA
Δλ1/2	Spectral Line Half-width	Blue	25		nm	I⊧=20mA
С	Capacitance	Blue	100		pF	VF=0V;f=1MHz
VF [2]	Forward Voltage	Blue	3.3	4	V	IF=20mA
lr	Reverse Current	Blue		50	uA	Vr=5V

Notes:

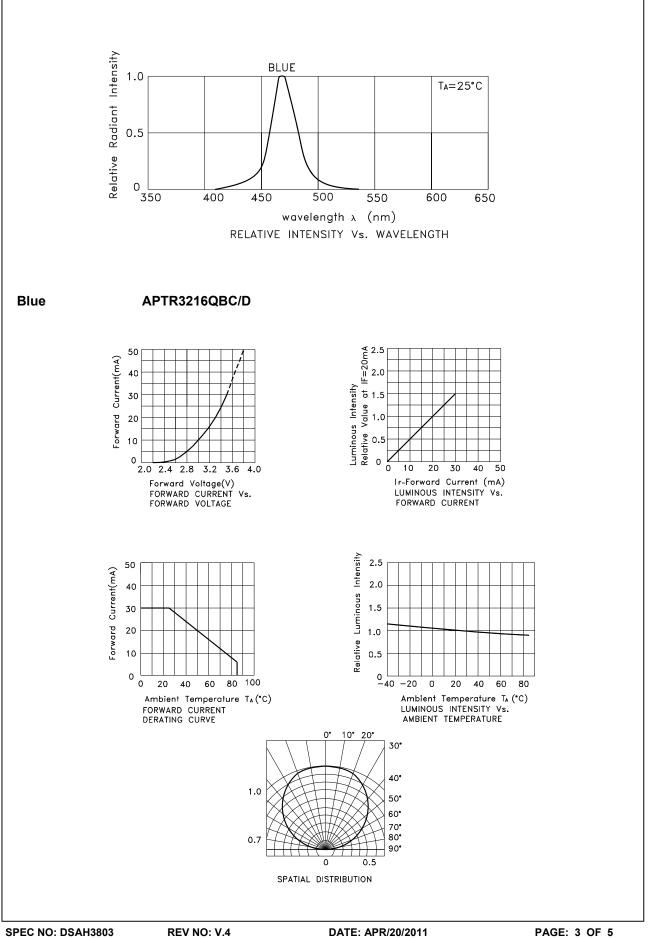
1.Wavelength: +/-1nm. 2. Forward Voltage: +/-0.1V.

Absolute Maximum Ratings at TA=25°C

Parameter	Blue	Units	
Power dissipation	120	mW	
DC Forward Current	30	mA	
Peak Forward Current [1]	150	mA	
Reverse Voltage	5	V	
Operating Temperature	-40°C To +85°C		
Storage Temperature	-40°C To +85°C		

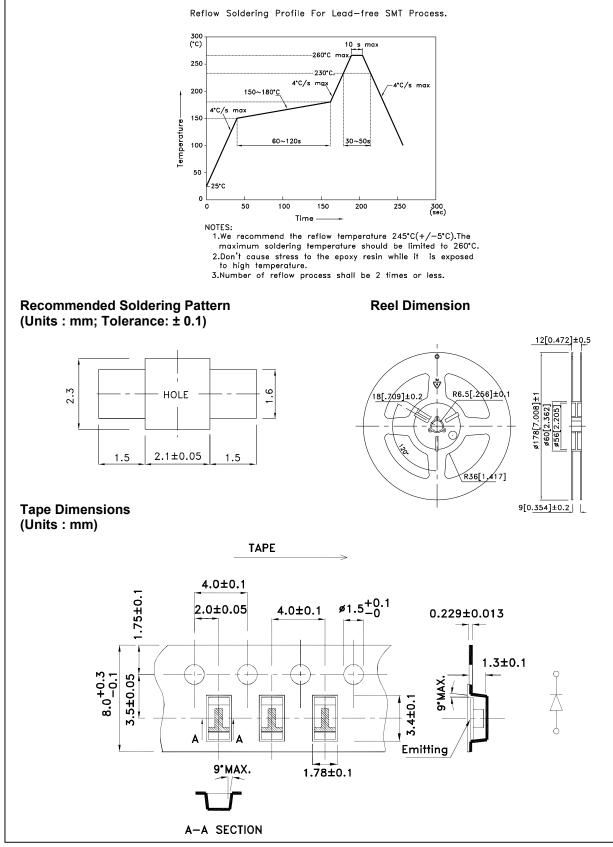
Note:

1. 1/10 Duty Cycle, 0.1ms Pulse Width.



APTR3216QBC/D

Reflow soldering is recommended and the soldering profile is shown below. Other soldering methods are not recommended as they might cause damage to the product.



REV NO: V.4 CHECKED: Allen Liu DATE: APR/20/2011 DRAWN: J.Yu

