

3.2x1.6mm SMD CHIP LED LAMP

High Efficiency Red PRELIMINARY SPEC Part Number: APTL3216EC

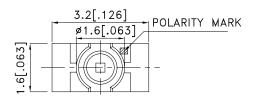
Features

- 3.2mmx1.6mm SMT LED, 1.1mm THICKNESS.
- LOW POWER CONSUMPTION.
- IDEAL FOR BACKLIGHT AND INDICATOR.
- VARIOUS COLORS AND LENS TYPES AVAILABLE.
- PACKAGE: 2000PCS / REEL.
- MOISTURE SENSITIVITY LEVEL: LEVEL 3.
- RoHS COMPLIANT.

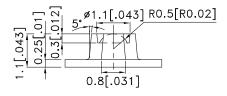
Description

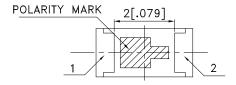
The High Efficiency Red source color devices are made with Gallium Arsenide Phosphide on Gallium Phosphide Orange Light Emitting Diode.

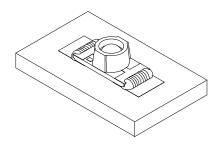
Package Dimensions











- 1. All dimensions are in millimeters (inches).
- 2. Tolerance is $\pm 0.1 (0.004")$ unless otherwise noted.
- 3. Specifications are subject to change without notice.4. The device has a single mounting surface. The device must be mounted according to the specifications.





SPEC NO: DSAH7949 **REV NO: V.2 DATE: JUN/19/2008** PAGE: 1 OF 5 CHECKED: Allen Liu APPROVED: WYNEC DRAWN: Ting.Li ERP: 1203007281

Selection Guide

Part No.	Dice	Lens Type	lv (mcd) [2] @ 20mA		Viewing Angle [1]
			Min.	Тур.	201/2
APTL3216EC	High Efficiency Red (GaAsP/GaP)	WATER CLEAR	10	25	70°

- 1. 01/2 is the angle from optical centerline where the luminous intensity is 1/2 the optical centerline value. 2. Luminous intensity/ luminous Flux: +/-15%.

Electrical / Optical Characteristics at TA=25°C

	•					,
Symbol	Parameter	Device	Тур.	Max.	Units	Test Conditions
λpeak	Peak Wavelength	High Efficiency Red	627		nm	IF=20mA
λD [1]	Dominant Wavelength	High Efficiency Red	625		nm	IF=20mA
Δλ1/2	Spectral Line Half-width	High Efficiency Red	45		nm	IF=20mA
С	Capacitance	High Efficiency Red	15		pF	VF=0V;f=1MHz
VF [2]	Forward Voltage	High Efficiency Red	2	2.5	V	IF=20mA
lr	Reverse Current	High Efficiency Red		10	uA	V _R =5V

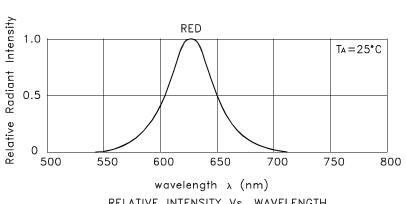
- 1.Wavelength: +/-1nm. 2. Forward Voltage: +/-0.1V.

Absolute Maximum Ratings at TA=25°C

Abboliato maximum Natingo at 177 20 0						
Parameter	High Efficiency Red	Units				
Power dissipation	75	mW				
DC Forward Current	30	mA				
Peak Forward Current [1]	160	mA				
Reverse Voltage	5	V				
Operating Temperature	-40°C To +85°C					
Storage Temperature	-40°C To +85°C					

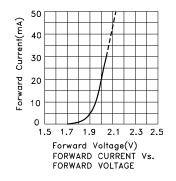
1. 1/10 Duty Cycle, 0.1ms Pulse Width.

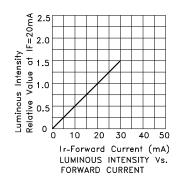
SPEC NO: DSAH7949 **REV NO: V.2** DATE: JUN/19/2008 PAGE: 2 OF 5 APPROVED: WYNEC **CHECKED: Allen Liu** DRAWN: Ting.Li ERP: 1203007281

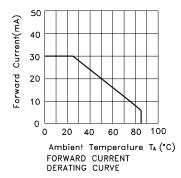


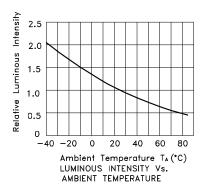
RELATIVE INTENSITY Vs. WAVELENGTH

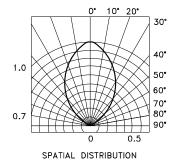
High Efficiency Red APTL3216EC







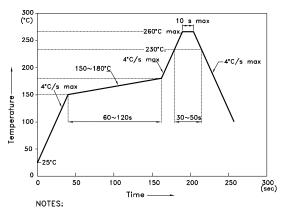




SPEC NO: DSAH7949 **REV NO: V.2 DATE: JUN/19/2008** PAGE: 3 OF 5 APPROVED: WYNEC **CHECKED: Allen Liu** DRAWN: Ting.Li ERP: 1203007281

APTL3216EC

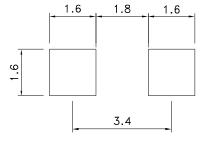
Reflow Soldering Profile For Lead-free SMT Process.



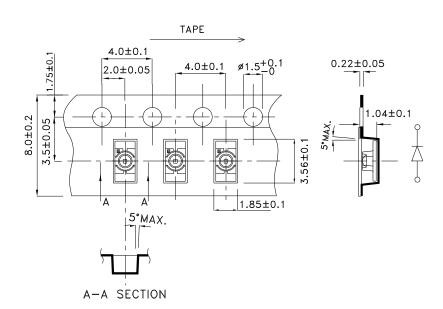
- NOTES:

 1.We recommend the reflow temperature 245°C(+/-5°C).The maximum soldering temperature should be limited to 260°C. 2.Don't cause stress to the epoxy resin while it is exposed to high temperature.
 3.Number of reflow process shall be 2 times or less.

Recommended Soldering Pattern (Units: mm; Tolerance: ± 0.1)



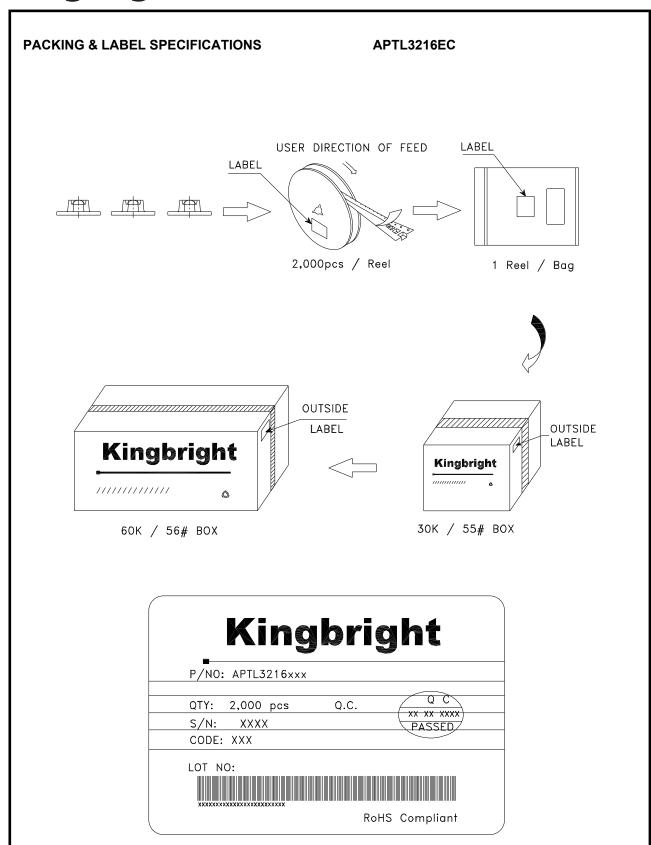
Tape Specifications (Units: mm)



PAGE: 4 OF 5

ERP: 1203007281

SPEC NO: DSAH7949 **REV NO: V.2 DATE: JUN/19/2008** APPROVED: WYNEC **CHECKED: Allen Liu** DRAWN: Ting.Li



SPEC NO: DSAH7949 APPROVED: WYNEC REV NO: V.2 CHECKED: Allen Liu DATE: JUN/19/2008 DRAWN: Ting.Li PAGE: 5 OF 5 ERP: 1203007281