

1.6X0.8mm SMD CHIP LED LAMP

Part Number: APT1608QBC/D



ATTENTION OBSERVE PRECAUTIONS FOR HANDLING **ELECTROSTATIC** DISCHARGE SENSITIVE

DEVICES

Features

- 1.6mmX0.8mm SMT LED, 0.75mm thickness.
- Low power consumption.
- Wide viewing angle.
- Ideal for backlight and indicator.
- Various colors and lens types available.
- Package: 2000pcs / reel .
- Moisture sensitivity level : level 3.
- RoHS compliant.

Description

The Blue source color devices are made with InGaN Light Emitting Diode.

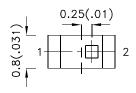
Blue

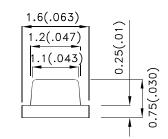
Static electricity and surge damage the LEDS.

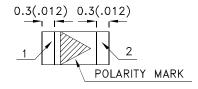
It is recommended to use a wrist band or anti-electrostatic glove when handling the LEDs.

All devices, equipment and machinery must be electrically grounded.

Package Dimensions

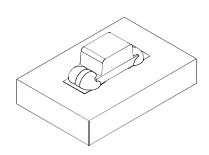






REV NO: V.9





SPEC NO: DSAD9944

APPROVED: WYNEC

- 1. All dimensions are in millimeters (inches).
- 2. Tolerance is $\pm 0.1 (0.004")$ unless otherwise noted.
- The specifications, characteristics and technical data described in the datasheet are subject to change without prior notice.
 The device has a single mounting surface. The device must be mounted according to the specifications.

CHECKED: Allen Liu

DATE: APR/19/2011 PAGE: 1 OF 5 DRAWN: J.Yu ERP: 1203001713

Selection Guide

| Part No. | Dice | Lens Type | | lv (mcd) [2] @ 20mA | |
|--------------|--------------|-------------|------|------------------------|-------|
| | | , | Min. | Тур. | 201/2 |
| APT1608QBC/D | Blue (InGaN) | Water Clear | 55 | 100 | 120° |

- 1. θ1/2 is the angle from optical centerline where the luminous intensity is 1/2 of the optical peak value. 2. Luminous intensity/ luminous Flux: +/-15%.

Electrical / Optical Characteristics at TA=25°C

| Symbol | Parameter | Device | Тур. | Max. | Units | Test Conditions |
|--------|--------------------------|--------|------|------|-------|--------------------|
| λpeak | Peak Wavelength | Blue | 468 | | nm | I==20mA |
| λD [1] | Dominant Wavelength | Blue | 470 | | nm | I==20mA |
| Δλ1/2 | Spectral Line Half-width | Blue | 25 | | nm | I==20mA |
| С | Capacitance | Blue | 100 | | pF | VF=0V;f=1MHz |
| VF [2] | Forward Voltage | Blue | 3.3 | 4 | V | I==20mA |
| lR | Reverse Current | Blue | | 50 | uA | V _R =5V |

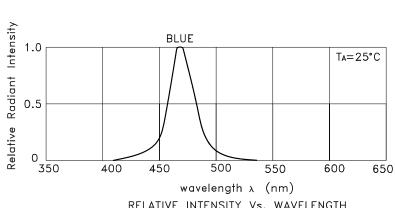
- 1.Wavelength: +/-1nm. 2. Forward Voltage: +/-0.1V.

Absolute Maximum Ratings at TA=25°C

| Parameter | Blue | Units | |
|--------------------------|----------------|-------|--|
| Power dissipation | 120 | mW | |
| DC Forward Current | 30 | mA | |
| Peak Forward Current [1] | 150 | mA | |
| Reverse Voltage | 5 | V | |
| Operating Temperature | -40°C To +85°C | | |
| Storage Temperature | -40°C To +85°C | | |

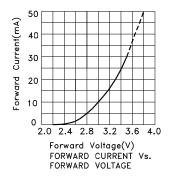
1. 1/10 Duty Cycle, 0.1ms Pulse Width.

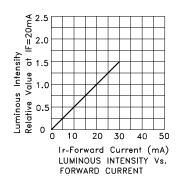
DATE: APR/19/2011 SPEC NO: DSAD9944 **REV NO: V.9** PAGE: 2 OF 5 APPROVED: WYNEC **CHECKED: Allen Liu** DRAWN: J.Yu ERP: 1203001713

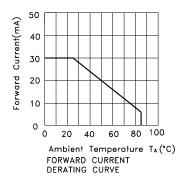


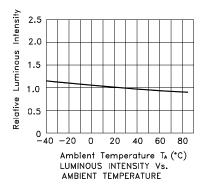
RELATIVE INTENSITY Vs. WAVELENGTH

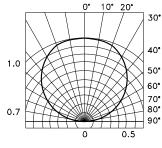
Blue APT1608QBC/D











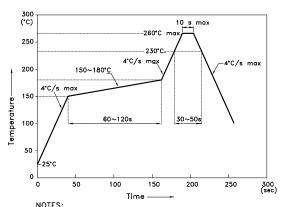
SPATIAL DISTRIBUTION

SPEC NO: DSAD9944 **REV NO: V.9** DATE: APR/19/2011 PAGE: 3 OF 5 APPROVED: WYNEC **CHECKED: Allen Liu** DRAWN: J.Yu ERP: 1203001713

APT1608QBC/D

Reflow soldering is recommended and the soldering profile is shown below. Other soldering methods are not recommended as they might cause damage to the product.

Reflow Soldering Profile For Lead-free SMT Process.




- NOTES:

 1.We recommend the reflow temperature 245°C(+/-5°C). The maximum soldering temperature should be limited to 260°C.

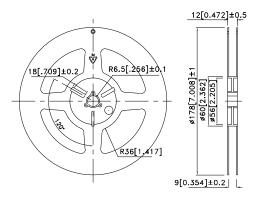
 2.Don't cause stress to the epoxy resin while it is exposed to high temperature.
- to high temperature.

 3.Number of reflow process shall be 2 times or less.

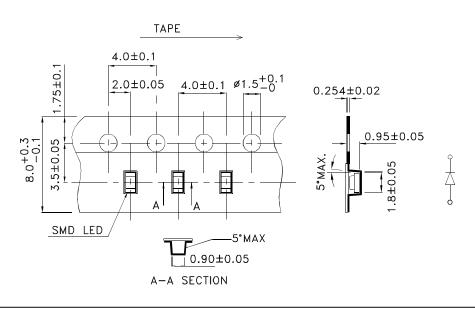
Recommended Soldering Pattern (Units: mm; Tolerance: ± 0.1)



Reel Dimension



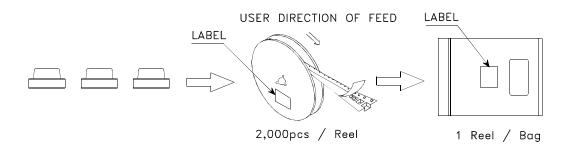
Tape Dimensions (Units : mm)

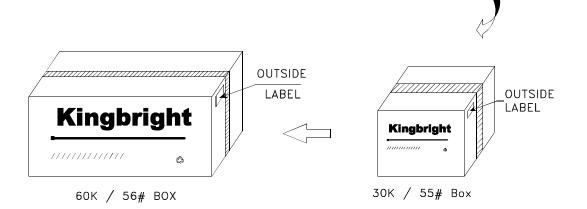


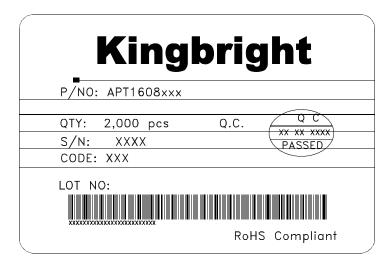
 SPEC NO: DSAD9944
 REV NO: V.9
 DATE: APR/19/2011
 PAGE: 4 OF 5

 APPROVED: WYNEC
 CHECKED: Allen Liu
 DRAWN: J.Yu
 ERP: 1203001713

PACKING & LABEL SPECIFICATIONS APT1608QBC/D







SPEC NO: DSAD9944 APPROVED: WYNEC

REV NO: V.9 CHECKED: Allen Liu DATE: APR/19/2011 DRAWN: J.Yu

PAGE: 5 OF 5 ERP: 1203001713