

3.0x1.0mm RIGHT ANGLE SMD CHIP LED **LAMP**



ATTENTION

OBSERVE PRECAUTIONS FOR HANDLING **ELECTROSTATIC** DISCHARGE SENSITIVE **DEVICES**

Part Number: APFA3010SURCGKQBDC

Hyper Red Green Blue

Features

- 3.0mmx1.0mm right angle SMT LED, 1.5mm thickness.
- Low power consumption.
- Wide viewing angle.
- Ideal for backlight and indicator.
- Package: 2000pcs / reel.
- Moisture sensitivity level : level 3.
- Tinned pads for improved solderability.
- RoHS compliant.

Description

The Hyper Red source color devices are made with Al-GaInP on GaAs substrate Light Emitting Diode.

The Green source color devices are made with AlGaInP on GaAs substrate Light Emitting Diode.

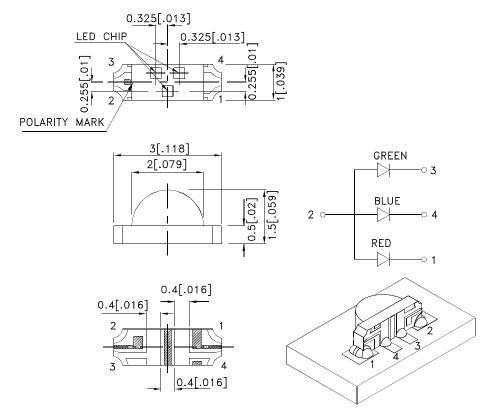
The Blue source color devices are made with InGaN Light Emitting Diode.

Static electricity and surge damage the LEDS.

It is recommended to use a wrist band or anti-electrostatic glove when handling the LEDs.

All devices, equipment and machinery must be electrically grounded.

Package Dimensions



SPEC NO: DSAK0208

APPROVED: WYNEC

- 1. All dimensions are in millimeters (inches).
- 2. Tolerance is ±0.2(0.008") unless otherwise noted.
- The specifications, characteristics and technical data described in the datasheet are subject to change without prior notice.
 The device has a single mounting surface. The device must be mounted according to the specifications.

REV NO: V.2 DATE: APR/18/2011 PAGE: 1 OF 7 CHECKED: Allen Liu DRAWN: J.Yu ERP: 1203012498

Selection Guide

Part No.	Dice	Lens Type	lv (mcd) [2] @ 20mA		Viewing Angle [1]
		,,	Min.	Тур.	201/2
APFA3010SURCGKQBDC	Hyper Red (AlGaInP)		150	250	120°
	Green (AlGalnP)	Water Clear	30	50	
	Blue (InGaN)		55	100	

Notes:

- 1. θ 1/2 is the angle from optical centerline where the luminous intensity is 1/2 of the optical peak value.
- 2. Luminous intensity/ luminous Flux: +/-15%.

Electrical / Optical Characteristics at TA=25°C

Symbol	Parameter	Device	Тур.	Max.	Units	Test Conditions
λpeak	Peak Wavelength	Hyper Red Green Blue	650 574 468		nm	IF=20mA
λD [1]	Dominant Wavelength	Hyper Red Green Blue	630 570 470		nm	IF=20mA
Δλ1/2	Spectral Line Half-width	Hyper Red Green Blue	27 20 25		nm	IF=20mA
С	Capacitance	Hyper Red Green Blue	45 15 100		pF	VF=0V;f=1MHz
VF [2]	Forward Voltage	Hyper Red Green Blue	1.9 2.1 3.3	2.5 2.5 4	V	IF=20mA
lR	Reverse Current	Hyper Red Green Blue		10 10 50	uA	VR=5V

Notes:

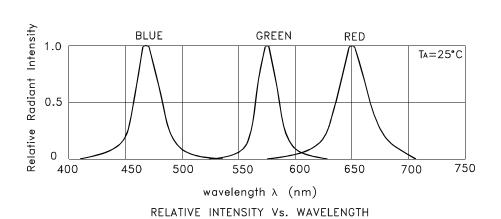
- 1.Wavelength: +/-1nm. 2. Forward Voltage: +/-0.1V.

Absolute Maximum Ratings at TA=25°C

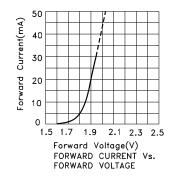
Parameter	Hyper Red	Green	Blue	Units			
Power dissipation	75	75	120	mW			
DC Forward Current	30	30	30	mA			
Peak Forward Current [1]	185	150	150	mA			
Reverse Voltage	5 V						
Operating Temperature	-40°C To +85°C						
Storage Temperature	-40°C To +85°C						

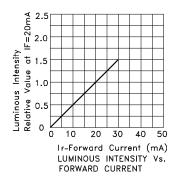
Notes: 1. 1/10 Duty Cycle, 0.1ms Pulse Width.

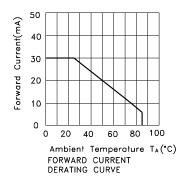
SPEC NO: DSAK0208 **REV NO: V.2** DATE: APR/18/2011 PAGE: 2 OF 7 APPROVED: WYNEC **CHECKED: Allen Liu** DRAWN: J.Yu ERP: 1203012498

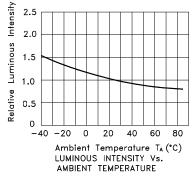


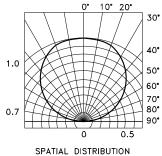
APFA3010SURCGKQBDC Hyper Red







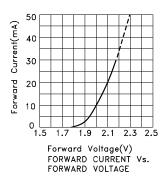


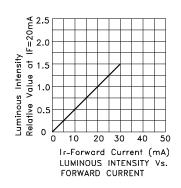


 SPEC NO: DSAK0208
 REV NO: V.2
 DATE: APR/18/2011
 PAGE: 3 OF 7

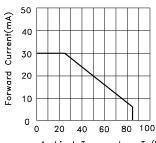
 APPROVED: WYNEC
 CHECKED: Allen Liu
 DRAWN: J.Yu
 ERP: 1203012498

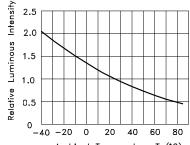
Green

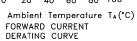




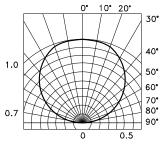
2.5







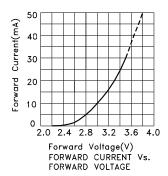


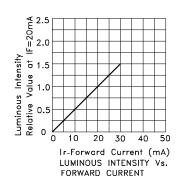


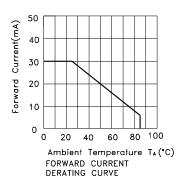
SPATIAL DISTRIBUTION

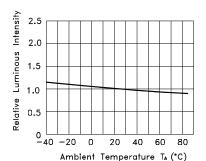
SPEC NO: DSAK0208 REV NO: V.2 DATE: APR/18/2011 PAGE: 4 OF 7 APPROVED: WYNEC **CHECKED: Allen Liu** DRAWN: J.Yu ERP: 1203012498

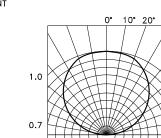
Blue











Ambient Temperature T_A (°C) LUMINOUS INTENSITY Vs. AMBIENT TEMPERATURE 30°

40°

50° 60° 70° 80°

90°

SPATIAL DISTRIBUTION

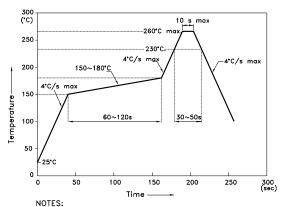
 SPEC NO: DSAK0208
 REV NO: V.2
 DATE: APR/18/2011
 PAGE: 5 OF 7

 APPROVED: WYNEC
 CHECKED: Allen Liu
 DRAWN: J.Yu
 ERP: 1203012498

APFA3010SURCGKQBDC

Reflow soldering is recommended and the soldering profile is shown below. Other soldering methods are not recommended as they might cause damage to the product.

Reflow Soldering Profile For Lead-free SMT Process.



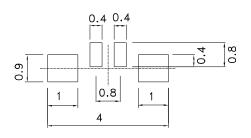
- NOTES:

 1.We recommend the reflow temperature 245°C(+/-5°C). The maximum soldering temperature should be limited to 260°C.

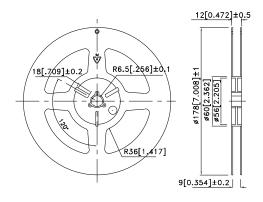
 2.Don't cause stress to the epoxy resin while it is exposed to high temperature.

 3.Number of reflow process shall be 2 times or less.

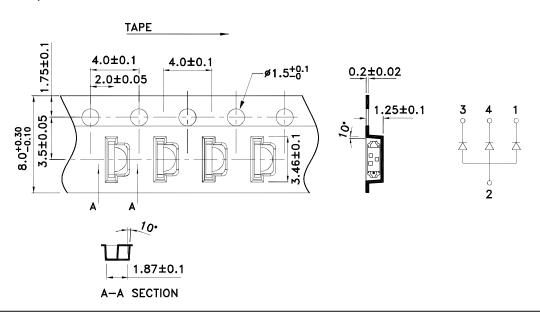
Recommended Soldering Pattern (Units: mm; Tolerance: ± 0.1)



Reel Dimension



Tape Dimensions (Units: mm)



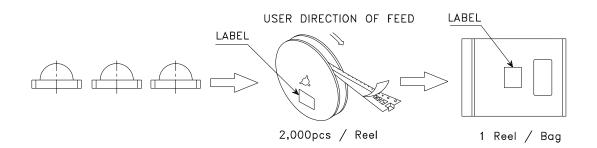
SPEC NO: DSAK0208 APPROVED: WYNEC

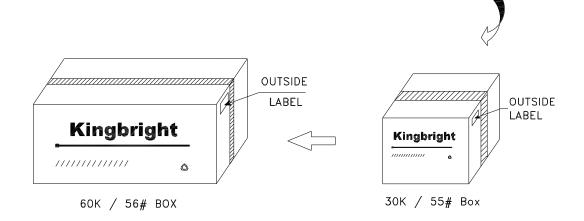
REV NO: V.2 CHECKED: Allen Liu **DATE: APR/18/2011** DRAWN: J.Yu

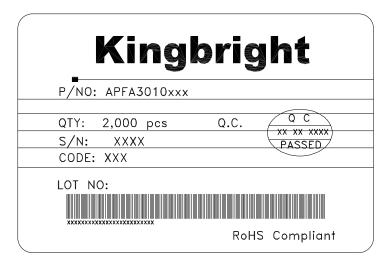
PAGE: 6 OF 7 ERP: 1203012498

PACKING & LABEL SPECIFICATIONS

APFA3010SURCGKQBDC







SPEC NO: DSAK0208 APPROVED: WYNEC REV NO: V.2 CHECKED: Allen Liu DATE: APR/18/2011 DRAWN: J.Yu PAGE: 7 OF 7 ERP: 1203012498