

## 2.1x0.6mm RIGHT ANGLE SURFACE LED **LAMP**

Part Number: APA2106SGC

Super Bright Green

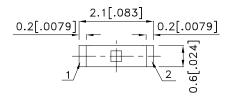
### **Features**

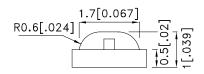
- 2.1mmX0.6mm right angle SMT LED, 1.0mm thickness.
- Low power consumption.
- Wide viewing angle.
- Ideal for backlight and indicator.
- Various colors and lens types available.
- Package: 2000pcs / reel.
- Moisture sensitivity level : level 3.
- RoHS compliant.

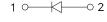
## Description


The Super Bright Green source color devices are made with Gallium Phosphide Green Light Emitting Diode.

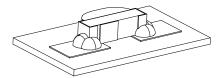
## **Package Dimensions**











- 1. All dimensions are in millimeters (inches).
- 2. Tolerance is  $\pm 0.1(0.004")$  unless otherwise noted.
- 3. Specifications are subject to change without notice.4. The device has a single mounting surface. The device must be mounted according to the specifications





PAGE: 1 OF 5

ERP: 1203000523

SPEC NO: DSAD1020 **REV NO: V.9** DATE: JUL/22/2009 APPROVED: WYNEC **CHECKED: Allen Liu** DRAWN: Y.L.Zhong

## **Selection Guide**

Part No.	Dice	Lens Type	lv (mcd) [2] @ 20mA		Viewing Angle [1]
			Min.	Тур.	201/2
APA2106SGC	Super Bright Green (GaP)	WATER CLEAR	4	15	120°

- 1. θ1/2 is the angle from optical centerline where the luminous intensity is 1/2 the optical centerline value. 2. Luminous intensity/ luminous Flux: +/-15%.

## Electrical / Optical Characteristics at TA=25°C

Symbol	Parameter	Device	Тур.	Max.	Units	Test Conditions
λpeak	Peak Wavelength	Super Bright Green	565		nm	IF=20mA
λD [1]	Dominant Wavelength	Super Bright Green	568		nm	IF=20mA
Δλ1/2	Spectral Line Half-width	Super Bright Green	30		nm	IF=20mA
С	Capacitance	Super Bright Green	15		pF	VF=0V;f=1MHz
VF [2]	Forward Voltage	Super Bright Green	2.2	2.5	V	IF=20mA
IR	Reverse Current	Super Bright Green		10	uA	V <sub>R</sub> =5V

- Notes: 1.Wavelength: +/-1nm. 2. Forward Voltage: +/-0.1V.

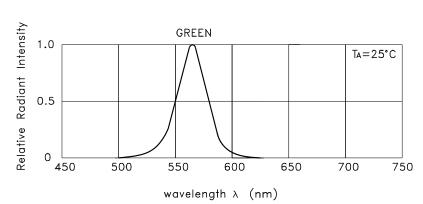
## Absolute Maximum Ratings at TA=25°C

Parameter	Super Bright Green	Units	
Power dissipation	62.5	mW	
DC Forward Current	25	mA	
Peak Forward Current [1]	140	mA	
Reverse Voltage	5	V	
Operating Temperature	-40°C To +85°C		
Storage Temperature	-40°C To +85°C		

### Note:

1. 1/10 Duty Cycle, 0.1ms Pulse Width.

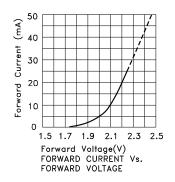
SPEC NO: DSAD1020 **REV NO: V.9** DATE: JUL/22/2009 PAGE: 2 OF 5 APPROVED: WYNEC **CHECKED: Allen Liu** DRAWN: Y.L.Zhong ERP: 1203000523

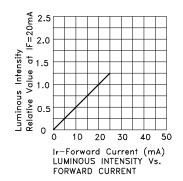


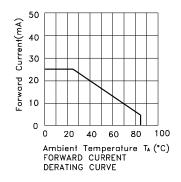
RELATIVE INTENSITY Vs. WAVELENGTH

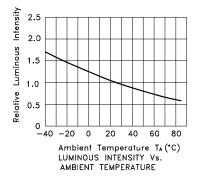
Super Bright Green

APA2106SGC



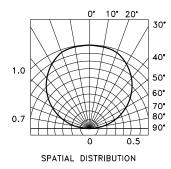






PAGE: 3 OF 5

ERP: 1203000523



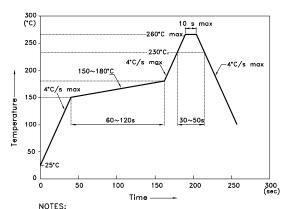
SPEC NO: DSAD1020 REV NO: V.9 DATE: JUL/22/2009

APPROVED: WYNEC CHECKED: Allen Liu DRAWN: Y.L.Zhong

## APA2106SGC

Reflow soldering is recommended and the soldering profile is shown below. Other soldering methods are not recommended as they might cause damage to the product.

Reflow Soldering Profile For Lead-free SMT Process.



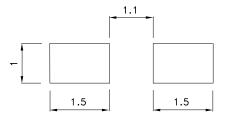
NOTES:

1.We recommend the reflow temperature 245°C(+/-5°C). The maximum soldering temperature should be limited to 260°C.

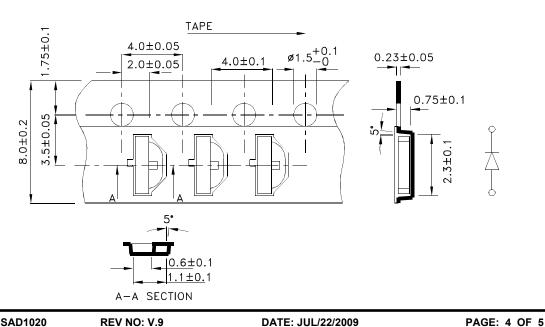
2.Don't cause stress to the epoxy resin while it is exposed to high temperature. to high temperature.

3.Number of reflow process shall be 2 times or less.

**Recommended Soldering Pattern** (Units: mm; Tolerance: ± 0.1)

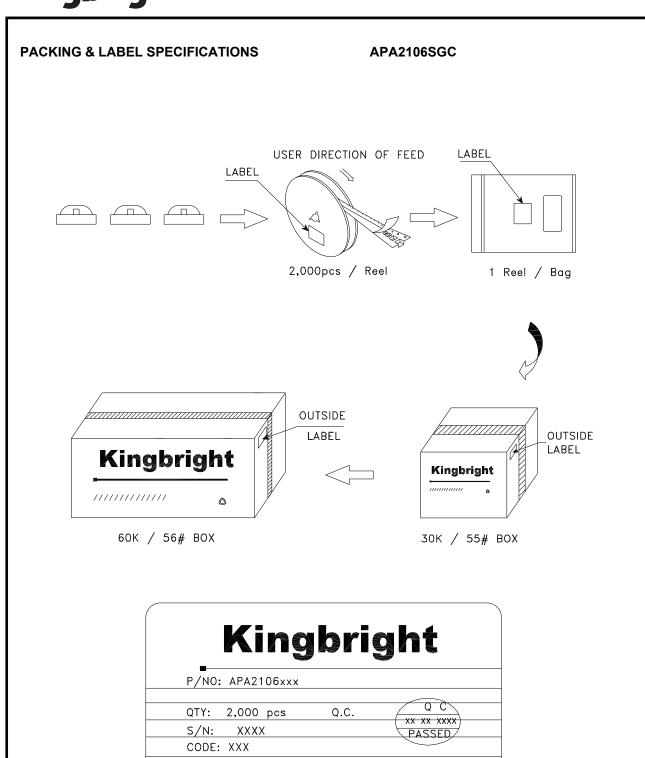


## **Tape Dimensions** (Units: mm)



ERP: 1203000523

SPEC NO: DSAD1020 **REV NO: V.9** DATE: JUL/22/2009 CHECKED: Allen Liu APPROVED: WYNEC DRAWN: Y.L.Zhong



SPEC NO: DSAD1020 APPROVED: WYNEC REV NO: V.9 CHECKED: Allen Liu

LOT NO:

DATE: JUL/22/2009 DRAWN: Y.L.Zhong

RoHS Compliant

PAGE: 5 OF 5 ERP: 1203000523