

1.6x0.6mm RIGHT ANGLE SMD CHIP LED **LAMP**

Part Number: APA1606SGC

Super Bright Green

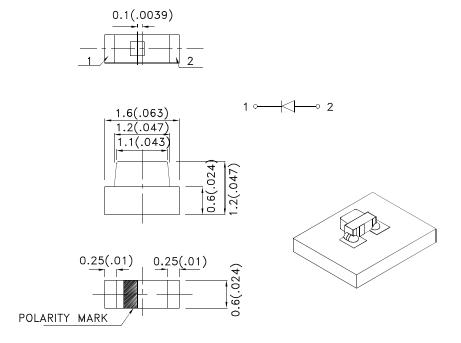
Features

- 1.6mmx0.6mm right angle SMT LED,1.2mm thickness.
- Low power consumption.
- Wide viewing angle.
- Ideal for backlight and indicator.
- Various colors and lens types available.
- Package :2000pcs / reel.
- Moisture sensitivity level : level 3.
- RoHS compliant.

Description

The Super Bright Green source color devices are made with Gallium Phosphide Green Light Emitting Diode.

Package Dimensions



SPEC NO: DSAB6283

APPROVED: WYNEC

- 1. All dimensions are in millimeters (inches).
- 2. Tolerance is $\pm 0.1(0.004")$ unless otherwise noted.
- The specifications, characteristics and technical data described in the datasheet are subject to change without prior notice.
 The device has a single mounting surface. The device must be mounted according to the specifications.

REV NO: V.9 DATE: APR/15/2011 PAGE: 1 OF 5 ERP: 1203000472 **CHECKED: Allen Liu** DRAWN: J.Yu

Selection Guide

Part No.	Dice	Lens Type	lv (mcd) [2] @ 20mA		Viewing Angle [1]
		,	Min.	Тур.	201/2
APA1606SGC Super Bright Green (GaP)		Water Clear	8	15	110°

- 1. θ1/2 is the angle from optical centerline where the luminous intensity is 1/2 of the optical peak value. 2. Luminous intensity/ luminous Flux: +/-15%.

Electrical / Optical Characteristics at TA=25°C

Symbol	Parameter	Device	Тур.	Max.	Units	Test Conditions
λpeak	Peak Wavelength	Super Bright Green	565		nm	IF=20mA
λD [1]	Dominant Wavelength	Super Bright Green	568		nm	I=20mA
Δλ1/2	Spectral Line Half-width	Super Bright Green	30		nm	IF=20mA
С	Capacitance	Super Bright Green	15		pF	VF=0V;f=1MHz
VF [2]	Forward Voltage	Super Bright Green	2.2	2.5	V	I=20mA
lR	Reverse Current	Super Bright Green		10	uA	V _R =5V

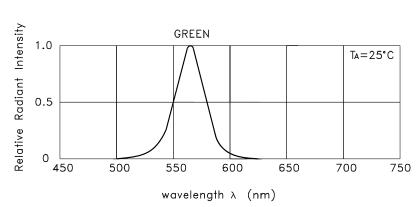
- 1.Wavelength: +/-1nm. 2. Forward Voltage: +/-0.1V.

Absolute Maximum Ratings at TA=25°C

Parameter	Super Bright Green	Units		
Power dissipation	62.5	mW		
DC Forward Current	25	mA		
Peak Forward Current [1]	140	mA		
Reverse Voltage	5	V		
Operating Temperature	-40°C To +85°C			
Storage Temperature	-40°C To +85°C			

1. 1/10 Duty Cycle, 0.1ms Pulse Width.

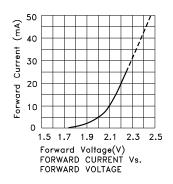
SPEC NO: DSAB6283 **REV NO: V.9** DATE: APR/15/2011 PAGE: 2 OF 5 APPROVED: WYNEC **CHECKED: Allen Liu** DRAWN: J.Yu ERP: 1203000472

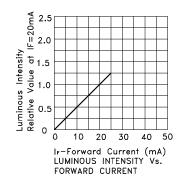


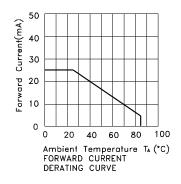
RELATIVE INTENSITY Vs. WAVELENGTH

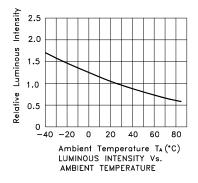
Super Bright Green

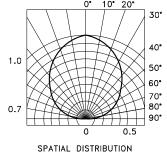
APA1606SGC











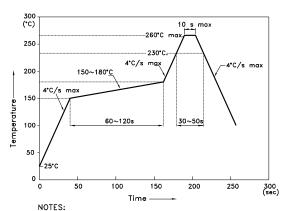
 SPEC NO: DSAB6283
 REV NO: V.9
 DATE: APR/15/2011
 PAGE: 3 OF 5

 APPROVED: WYNEC
 CHECKED: Allen Liu
 DRAWN: J.Yu
 ERP: 1203000472

APA1606SGC

Reflow soldering is recommended and the soldering profile is shown below. Other soldering methods are not recommended as they might cause damage to the product.

Reflow Soldering Profile For Lead-free SMT Process.



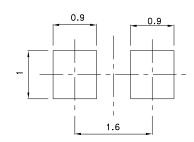
- NOTES:

 1.We recommend the reflow temperature 245°C(+/-5°C). The maximum soldering temperature should be limited to 260°C.

 2.Don't cause stress to the epoxy resin while it is exposed to high temperature.

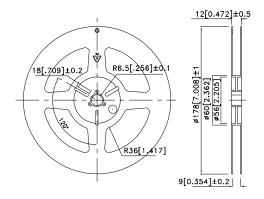
 3.Number of reflow process shall be 2 times or less.

Recommended Soldering Pattern (Units: mm; Tolerance: ± 0.1)

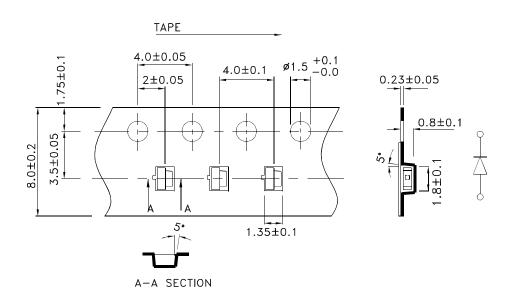


Tape Dimensions (Units : mm)

Reel Dimension



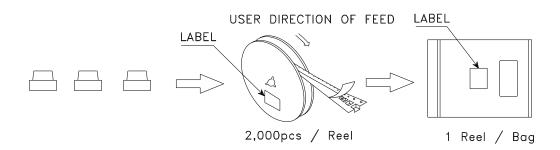
PAGE: 4 OF 5 ERP: 1203000472

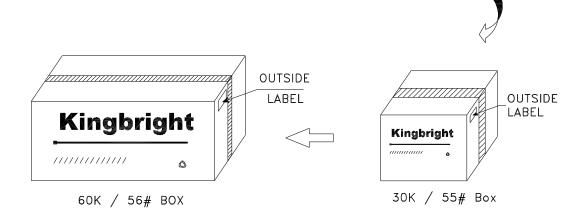


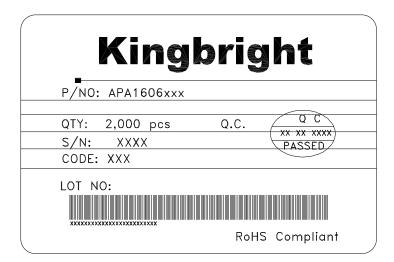
SPEC NO: DSAB6283 **REV NO: V.9** DATE: APR/15/2011 APPROVED: WYNEC **CHECKED: Allen Liu** DRAWN: J.Yu

PACKING & LABEL SPECIFICATIONS

APA1606SGC







SPEC NO: DSAB6283 APPROVED: WYNEC

REV NO: V.9 CHECKED: Allen Liu DATE: APR/15/2011 DRAWN: J.Yu

PAGE: 5 OF 5 ERP: 1203000472