

1.6x0.6mm RIGHT ANGLE SMD CHIP LED **LAMP**

Part Number: APA1606QBC/D Blue



ATTENTION OBSERVE PRECAUTIONS FOR HANDLING **ELECTROSTATIC** DISCHARGE SENSITIVE **DEVICES**

Features

- 1.6mmx0.6mm right angle SMT LED,1.2mm thickness.
- Low power consumption.
- Wide viewing angle.
- Ideal for backlight and indicator.
- Various colors and lens types available.
- Package :2000pcs / reel.
- Moisture sensitivity level : level 3.
- RoHS compliant.

Description

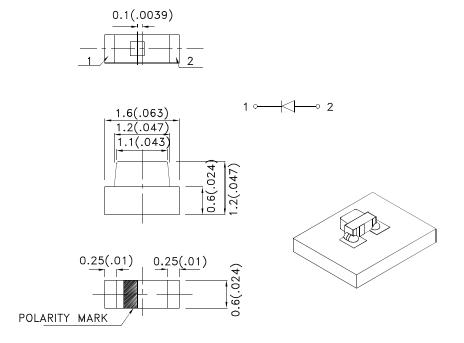
The Blue source color devices are made with InGaN Light Emitting Diode.

Static electricity and surge damage the LEDS.

It is recommended to use a wrist band or anti-electrostatic glove when handling the LEDs.

All devices, equipment and machinery must be electrically grounded.

Package Dimensions



SPEC NO: DSAB6280

APPROVED: WYNEC

- 1. All dimensions are in millimeters (inches).
- 2. Tolerance is $\pm 0.1(0.004")$ unless otherwise noted.
- The specifications, characteristics and technical data described in the datasheet are subject to change without prior notice.
 The device has a single mounting surface. The device must be mounted according to the specifications.

CHECKED: Allen Liu

REV NO: V.8

PAGE: 1 OF 5 DATE: APR/15/2011 DRAWN: J.Yu ERP: 1203000464

Selection Guide

Part No.	Dice	Lens Type	lv (mcd) [2] @ 20mA		Viewing Angle [1]
		,	Min.	Тур.	201/2
APA1606QBC/D Blue (InGaN)		Water Clear	50	80	110°

- 1. θ1/2 is the angle from optical centerline where the luminous intensity is 1/2 of the optical peak value. 2. Luminous intensity/ luminous Flux: +/-15%.

Electrical / Optical Characteristics at TA=25°C

Symbol	Parameter	Device	Тур.	Max.	Units	Test Conditions
λpeak	Peak Wavelength	Blue	468		nm	IF=20mA
λD [1]	Dominant Wavelength	Blue	470		nm	IF=20mA
Δλ1/2	Spectral Line Half-width	Blue	25		nm	IF=20mA
С	Capacitance	Blue	100		pF	VF=0V;f=1MHz
VF [2]	Forward Voltage	Blue	3.3	4	V	IF=20mA
IR	Reverse Current	Blue		50	uA	V _R =5V

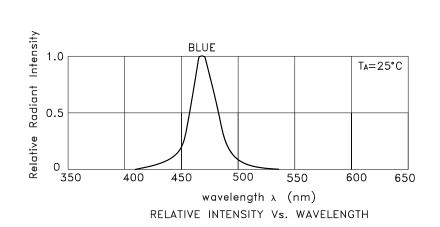
- 1.Wavelength: +/-1nm. 2. Forward Voltage: +/-0.1V.

Absolute Maximum Ratings at TA=25°C

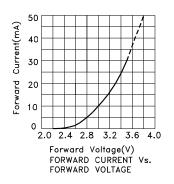
Parameter	Blue	Units	
Power dissipation	120	mW	
DC Forward Current	30	mA	
Peak Forward Current [1]	150	mA	
Reverse Voltage	5	V	
Operating Temperature	-40°C To +85°C		
Storage Temperature	-40°C To +85°C		

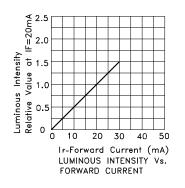
1. 1/10 Duty Cycle, 0.1ms Pulse Width.

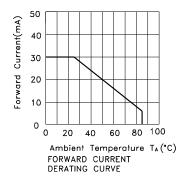
SPEC NO: DSAB6280 **REV NO: V.8** DATE: APR/15/2011 PAGE: 2 OF 5 APPROVED: WYNEC **CHECKED: Allen Liu** DRAWN: J.Yu ERP: 1203000464

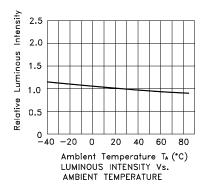


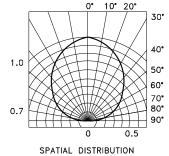
Blue APA1606QBC/D











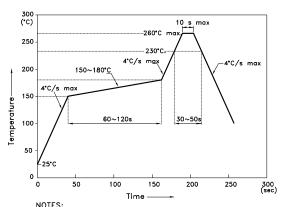
 SPEC NO: DSAB6280
 REV NO: V.8
 DATE: APR/15/2011
 PAGE: 3 OF 5

 APPROVED: WYNEC
 CHECKED: Allen Liu
 DRAWN: J.Yu
 ERP: 1203000464

APA1606QBC/D

Reflow soldering is recommended and the soldering profile is shown below. Other soldering methods are not recommended as they might cause damage to the product.

Reflow Soldering Profile For Lead-free SMT Process.



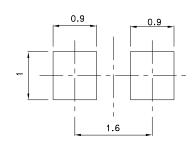
- NOTES:

 1.We recommend the reflow temperature 245°C(+/-5°C). The maximum soldering temperature should be limited to 260°C.

 2.Don't cause stress to the epoxy resin while it is exposed to high temperature.
- to high temperature.

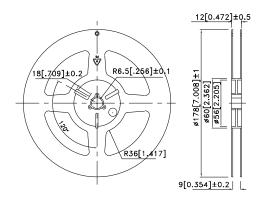
 3.Number of reflow process shall be 2 times or less.

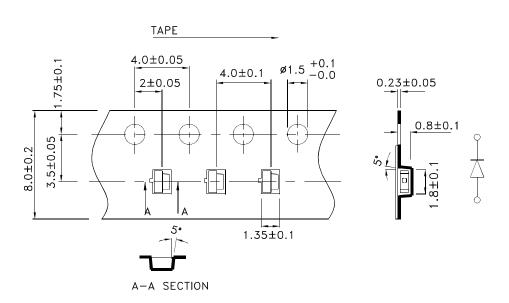
Recommended Soldering Pattern (Units: mm; Tolerance: ± 0.1)



Tape Dimensions (Units : mm)

Reel Dimension





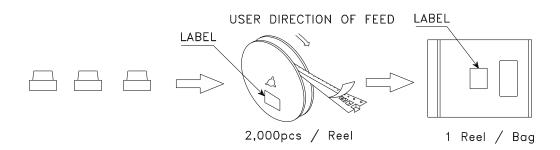
 SPEC NO: DSAB6280
 REV NO: V.8
 DATE: APR/15/2011
 PAGE: 4 OF 5

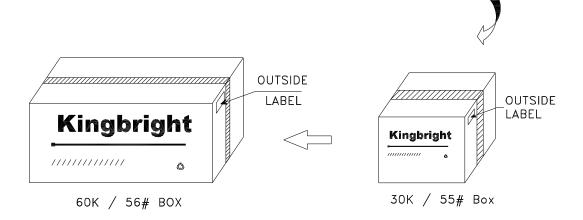
 APPROVED: WYNEC
 CHECKED: Allen Liu
 DRAWN: J.Yu
 ERP: 1203000464

32--3---

PACKING & LABEL SPECIFICATIONS

APA1606QBC/D





SPEC NO: DSAB6280 APPROVED: WYNEC REV NO: V.8 CHECKED: Allen Liu DATE: APR/15/2011 DRAWN: J.Yu PAGE: 5 OF 5 ERP: 1203000464