

### SUBMINIATURE SOLID STATE LAMP

Part Number: AM2520ZGC09 Green



ATTENTION
OBSERVE PRECAUTIONS
FOR HANDLING
ELECTROSTATIC

DISCHARGE SENSITIVE DEVICES

#### **Features**

- Subminiature package.
- Z-bend lead.
- Long life solid state reliability.
- Low package profile.
- Moisture sensitivity level : level 3.
- Package: 1000pcs / reel.
- RoHS compliant.

### Description

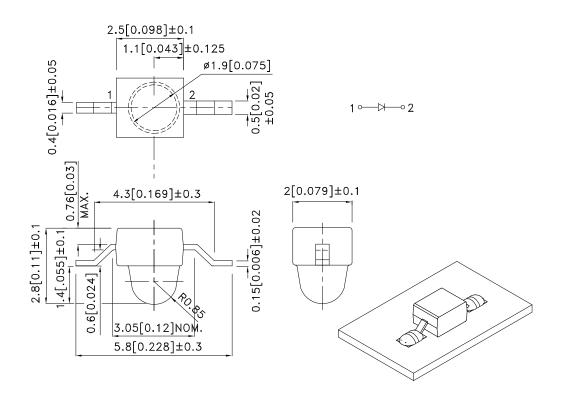
The Green source color devices are made with InGaN on Sapphire Light Emitting Diode.

Static electricity and surge damage the LEDS.

It is recommended to use a wrist band or anti-electrostatic glove when handling the LEDs.

All devices, equipment and machinery must be electrically grounded.

# **Package Dimensions**



#### Notes:

- All dimensions are in millimeters (inches).
- 2. Tolerance is  $\pm 0.25(0.01")$  unless otherwise noted.
- 3. Lead spacing is measured where the leads emerge from the package.
- 4. The specifications, characteristics and technical data described in the datasheet are subject to change without prior notice.
- 5. The device has a single mounting surface. The device must be mounted according to the specifications.

 SPEC NO: DSAH3717
 REV NO: V.4
 DATE: APR/14/2011
 PAGE: 1 OF 5

 APPROVED: WYNEC
 CHECKED: Allen Liu
 DRAWN: J.Yu
 ERP: 1202001527

## **Selection Guide**

Part No.	Dice	Lens Type	lv (mcd) [2] @ 20mA		Viewing Angle [1]
		,	Min.	Тур.	201/2
AM2520ZGC09	Green (InGaN)	Water Clear	1900	2700	20°

- 1. θ1/2 is the angle from optical centerline where the luminous intensity is 1/2 of the optical peak value. 2. Luminous intensity/ luminous Flux: +/-15%.

## Electrical / Optical Characteristics at TA=25°C

Symbol	Parameter	Device	Тур.	Max.	Units	Test Conditions
λpeak	Peak Wavelength	Green	515		nm	IF=20mA
λD [1]	Dominant Wavelength	Green	525		nm	I=20mA
Δλ1/2	Spectral Line Half-width	Green	30		nm	IF=20mA
С	Capacitance	Green	45		pF	VF=0V;f=1MHz
VF [2]	Forward Voltage	Green	3.3	4.1	V	I=20mA
lR	Reverse Current	Green		50	uA	V <sub>R</sub> =5V

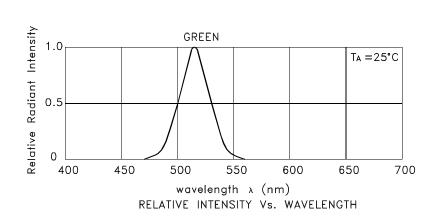
- 1.Wavelength: +/-1nm. 2. Forward Voltage: +/-0.1V.

# Absolute Maximum Ratings at TA=25°C

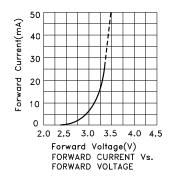
Parameter	Green	Units		
Power dissipation	102.5	mW		
DC Forward Current	25	mA		
Peak Forward Current [1]	150	mA		
Reverse Voltage	5	V		
Operating Temperature	-40°C To +85°C			
Storage Temperature	-40°C To +85°C			

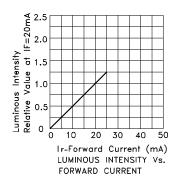
1. 1/10 Duty Cycle, 0.1ms Pulse Width.

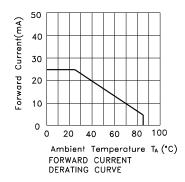
DATE: APR/14/2011 SPEC NO: DSAH3717 **REV NO: V.4** PAGE: 2 OF 5 APPROVED: WYNEC **CHECKED: Allen Liu** DRAWN: J.Yu ERP: 1202001527

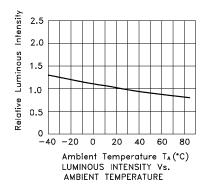


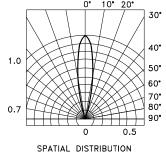
Green AM2520ZGC09











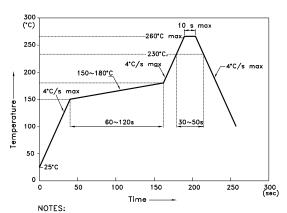
 SPEC NO: DSAH3717
 REV NO: V.4
 DATE: APR/14/2011
 PAGE: 3 OF 5

 APPROVED: WYNEC
 CHECKED: Allen Liu
 DRAWN: J.Yu
 ERP: 1202001527

### AM2520ZGC09

Reflow soldering is recommended and the soldering profile is shown below. Other soldering methods are not recommended as they might cause damage to the product.

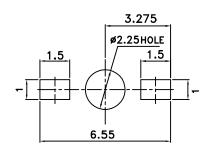
Reflow Soldering Profile For Lead-free SMT Process.



- NOTES: 1.We recommend the reflow temperature 245°C( $\pm$ /-5°C).The maximum soldering temperature should be limited to 260°C. 2.Don't cause stress to the epoxy resin while it is exposed to high temperature.

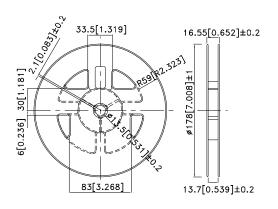
  3.Number of reflow process shall be 2 times or less.

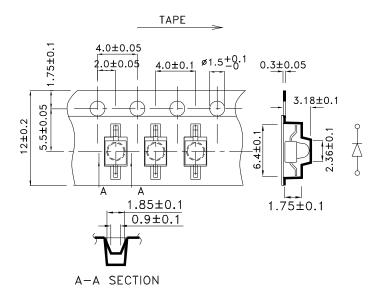
**Recommended Soldering Pattern** (Units: mm; Tolerance: ± 0.1)



# **Tape Dimensions** (Units: mm)

### **Reel Dimension**

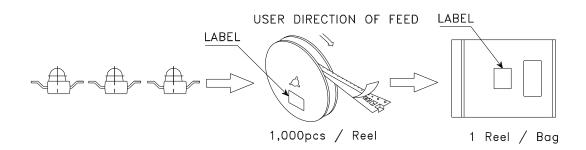


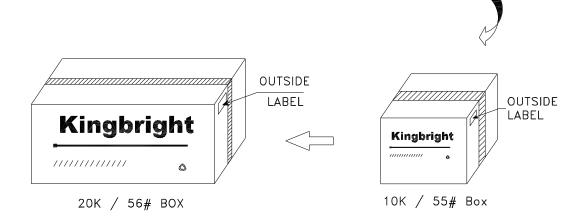


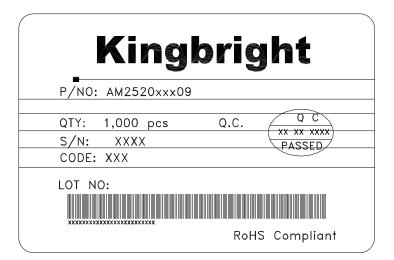
SPEC NO: DSAH3717 **REV NO: V.4** DATE: APR/14/2011 PAGE: 4 OF 5 APPROVED: WYNEC **CHECKED: Allen Liu** DRAWN: J.Yu ERP: 1202001527

# PACKING & LABEL SPECIFICATIONS

### AM2520ZGC09







SPEC NO: DSAH3717 APPROVED: WYNEC REV NO: V.4 CHECKED: Allen Liu DATE: APR/14/2011 DRAWN: J.Yu PAGE: 5 OF 5 ERP: 1202001527