

### SUBMINIATURE SOLID STATE LAMP

Part Number: AM2520SRC09 Super Bright Red

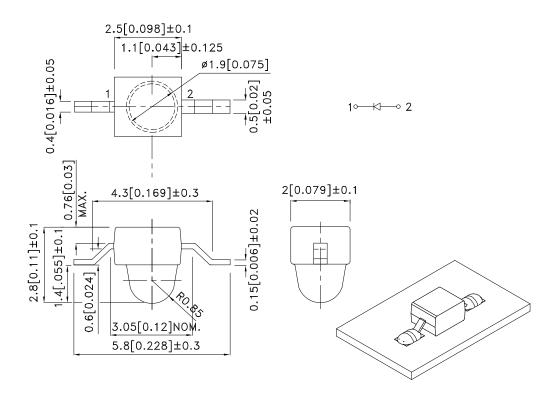
### **Features**

- Subminiature package.
- Z-bend lead.
- Long life solid state reliability.
- Low package profile.
- Moisture sensitivity level : level 3.
- Package: 1000pcs / reel.
- RoHS compliant.

### Description

The Super Bright Red source color devices are made with Gallium Aluminum Arsenide Red Light Emitting Diode.

## **Package Dimensions**



#### Notes:

- All dimensions are in millimeters (inches).
   Tolerance is ±0.25(0.01") unless otherwise noted.
- 3. Lead spacing is measured where the leads emerge from the package.
- 4. The specifications, characteristics and technical data described in the datasheet are subject to change without prior notice.
- 5. The device has a single mounting surface. The device must be mounted according to the specifications.

SPEC NO: DSAD1281 **REV NO: V.7** DATE: APR/14/2011 PAGE: 1 OF 5 APPROVED: WYNEC CHECKED: Allen Liu DRAWN: J.Yu ERP: 1202000673

### **Selection Guide**

Part No.	Dice	Lens Type	lv (mcd) [2] @ 20mA		Viewing Angle [1]
		,,	Min.	Тур.	201/2
AM2520SRC09	Super Bright Red (GaAlAs)	Water Clear	600	800	20°

- 1. θ1/2 is the angle from optical centerline where the luminous intensity is 1/2 of the optical peak value. 2. Luminous intensity/ luminous Flux: +/-15%.

## Electrical / Optical Characteristics at TA=25°C

Symbol	Parameter	Device	Тур.	Max.	Units	Test Conditions
λpeak	Peak Wavelength	Super Bright Red	660		nm	IF=20mA
λD [1]	Dominant Wavelength	Super Bright Red	640		nm	IF=20mA
Δλ1/2	Spectral Line Half-width	Super Bright Red	20		nm	IF=20mA
С	Capacitance	Super Bright Red	45		pF	VF=0V;f=1MHz
VF [2]	Forward Voltage	Super Bright Red	1.85	2.5	V	IF=20mA
lR	Reverse Current	Super Bright Red		10	uA	V <sub>R</sub> =5V

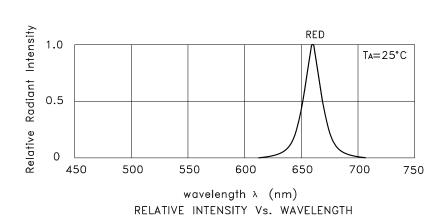
- 1.Wavelength: +/-1nm. 2. Forward Voltage: +/-0.1V.

## Absolute Maximum Ratings at TA=25°C

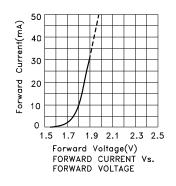
Parameter	Super Bright Red	Units	
Power dissipation	75	mW	
DC Forward Current	30	mA	
Peak Forward Current [1]	155	mA	
Reverse Voltage	5	V	
Operating Temperature	-40°C To +85°C		
Storage Temperature	-40°C To +85°C		

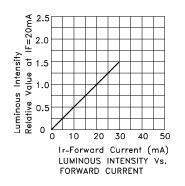
1. 1/10 Duty Cycle, 0.1ms Pulse Width.

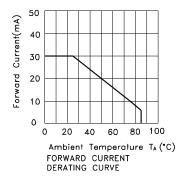
SPEC NO: DSAD1281 **REV NO: V.7** DATE: APR/14/2011 PAGE: 2 OF 5 APPROVED: WYNEC **CHECKED: Allen Liu** DRAWN: J.Yu ERP: 1202000673

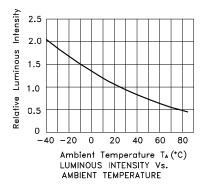


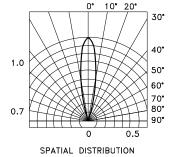
Super Bright Red AM2520SRC09











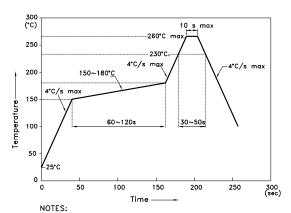
 SPEC NO: DSAD1281
 REV NO: V.7
 DATE: APR/14/2011
 PAGE: 3 OF 5

 APPROVED: WYNEC
 CHECKED: Allen Liu
 DRAWN: J.Yu
 ERP: 1202000673

### AM2520SRC09

Reflow soldering is recommended and the soldering profile is shown below. Other soldering methods are not recommended as they might cause damage to the product.

Reflow Soldering Profile For Lead-free SMT Process.



- NOTES: 1.We recommend the reflow temperature 245°C( $\pm$ /-5°C).The maximum soldering temperature should be limited to 260°C. 2.Don't cause stress to the epoxy resin while it is exposed to high temperature.

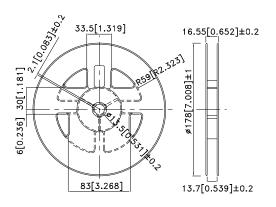
  3.Number of reflow process shall be 2 times or less.

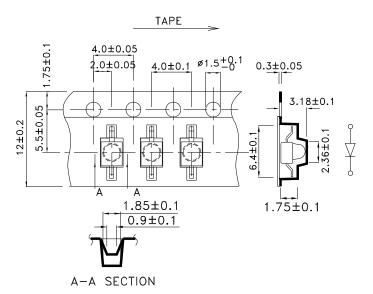
## **Recommended Soldering Pattern** (Units: mm; Tolerance: ± 0.1)

# 3.275 ø2.25HOLE 1.5 6.55

# **Tape Dimensions** (Units : mm)

### **Reel Dimension**

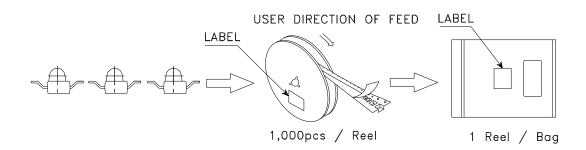


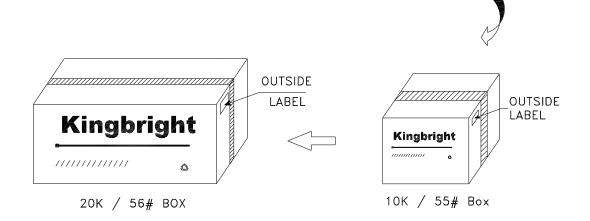


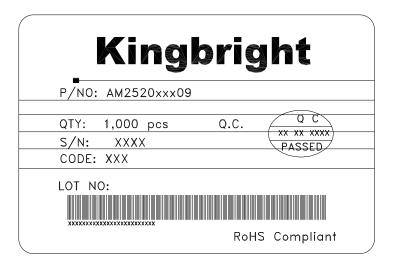
**SPEC NO: DSAD1281 REV NO: V.7** DATE: APR/14/2011 PAGE: 4 OF 5 APPROVED: WYNEC **CHECKED: Allen Liu** DRAWN: J.Yu ERP: 1202000673

# PACKING & LABEL SPECIFICATIONS

### AM2520SRC09







SPEC NO: DSAD1281 APPROVED: WYNEC REV NO: V.7 CHECKED: Allen Liu DATE: APR/14/2011 DRAWN: J.Yu PAGE: 5 OF 5 ERP: 1202000673