

SURFACE MOUNT DISPLAY

Part Number: ACDC02-41SEKWA-F01

Super Bright Orange

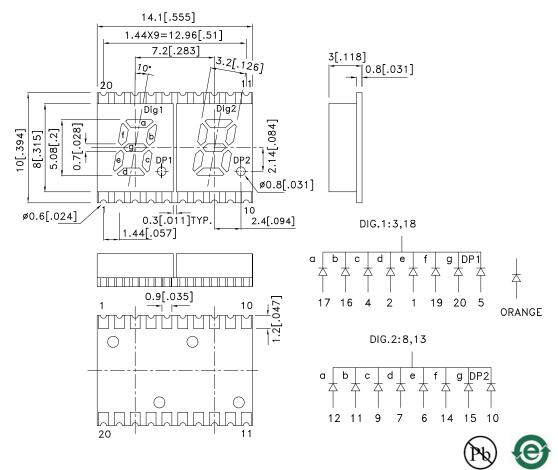
Features

- 0.2 inch digit height.
- Low current operation.
- Excellent character appearance.
- Mechanically rugged.
- Package :300pcs / reel.
- Gray face, white segment.
- Moisture sensitivity level : level 2a.
- RoHS compliant.

Description

The Super Bright Orange device is made with AlGaInP (on GaAs substrate) light emitting diode chip.

Package Dimensions& Internal Circuit Diagram



- 1. All dimensions are in millimeters (inches), Tolerance is ±0.25(0.01")unless otherwise noted.
- 2. The specifications, characteristics and technical data described in the datasheet are subject to change without prior notice.

 3. The gap between the reflector and PCB shall not exceed 0.25mm.

SPEC NO: DSAG0227 **REV NO: V.8** DATE: MAR/17/2011 PAGE: 1 OF 5 APPROVED: WYNEC **CHECKED:** Joe Lee DRAWN: J.Yu ERP: 1352000341

Selection Guide

Part No.	Dice	Lens Type	lv (ucd) [1] @ 10mA		Description
		3,1	Min.	Тур.	
ACDC02-41SEKWA-F01	Super Bright Orange (AlGaInP)	White Diffused	21000	37000	Common Cathode, Rt. Hand Decimal.

Note:

Electrical / Optical Characteristics at TA=25°C

Symbol	Parameter	Device	Тур.	Max.	Units	Test Conditions
λpeak	Peak Wavelength	Super Bright Orange	610		nm	IF=20mA
λD [1]	Dominant Wavelength	Super Bright Orange	601		nm	IF=20mA
Δλ1/2	Spectral Line Half-width	Super Bright Orange	29		nm	IF=20mA
С	Capacitance	Super Bright Orange	15		pF	VF=0V;f=1MHz
VF [2]	Forward Voltage	Super Bright Orange	2.1	2.5	V	IF=20mA
lr	Reverse Current	Super Bright Orange		10	uA	V _R =5V

Notes:

Absolute Maximum Ratings at TA=25°C

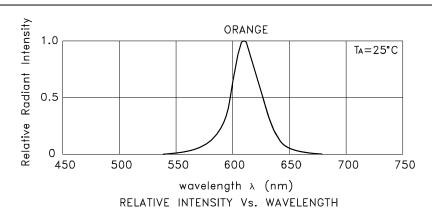
Parameter	Super Bright Orange	Units	
Power dissipation	75	mW	
DC Forward Current	30	mA	
Peak Forward Current [1]	195	mA	
Reverse Voltage	5	V	
Operating / Storage Temperature	-40°C To +85°C		

1. 1/10 Duty Cycle, 0.1ms Pulse Width.

DATE: MAR/17/2011 SPEC NO: DSAG0227 **REV NO: V.8** PAGE: 2 OF 5 APPROVED: WYNEC **CHECKED:** Joe Lee DRAWN: J.Yu ERP: 1352000341

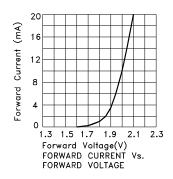
^{1.} Luminous intensity/ luminous Flux: +/-15%.

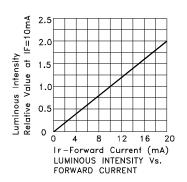
^{1.}Wavelength: +/-1nm. 2. Forward Voltage: +/-0.1V.

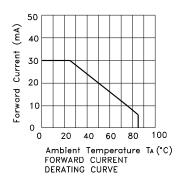


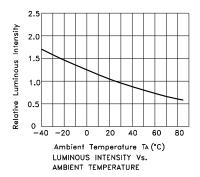
Super Bright Orange

ACDC02-41SEKWA-F01



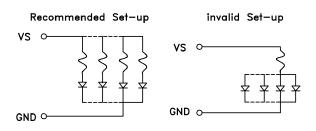






CIRCUIT DESIGN NOTES

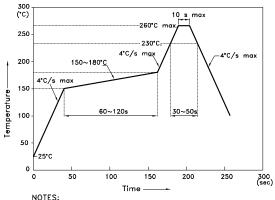
- 1.Protective current—limiting resistors may be necessary to operate the Displays.
- 2.LEDs mounted in parallel should each be placed in series with its own current—limiting resistor.



SPEC NO: DSAG0227 APPROVED: WYNEC REV NO: V.8 CHECKED: Joe Lee DATE: MAR/17/2011 DRAWN: J.Yu PAGE: 3 OF 5 ERP: 1352000341

ACDC02-41SEKWA-F01

Reflow Soldering Profile For Lead-free SMT Process.



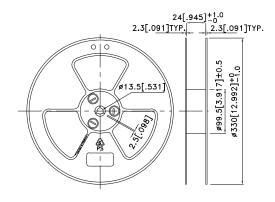
- NOTES:

 1.We recommend the reflow temperature 245°C(+/-5°C).The maximum soldering temperature should be limited to 260°C. 2.Don't cause stress to the epoxy resin while it is exposed to high temperature.
 3.Number of reflow process shall be 2 times or less.

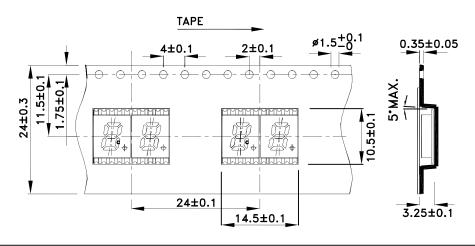
Recommended Soldering Pattern (Units: mm; Tolerance: ± 0.15)

1.44X9=12.96 0.9

Reel Dimension



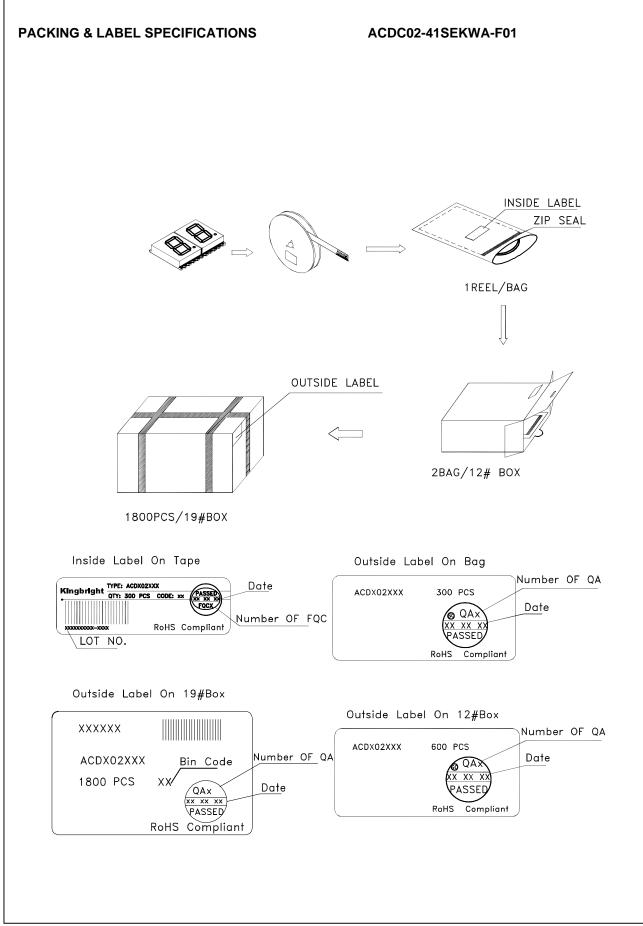
Tape Specifications (Units: mm)



SPEC NO: DSAG0227 APPROVED: WYNEC

REV NO: V.8 CHECKED: Joe Lee DATE: MAR/17/2011 DRAWN: J.Yu

PAGE: 4 OF 5 ERP: 1352000341



SPEC NO: DSAG0227 APPROVED: WYNEC REV NO: V.8 CHECKED: Joe Lee DATE: MAR/17/2011 DRAWN: J.Yu PAGE: 5 OF 5 ERP: 1352000341