## Product datasheet Characteristics

### ABL6TS10U

voltage transformer - 230..400 V - 1 x 230 V - 100 VA



#### Main

		;
Range of product	Phaseo Optimum	
Product or component type	Safety and isolation transformer	Ť
Rated power in VA	100 VA	
Input voltage	230 V AC single phase, terminal(s): N-L1 400 V AC phase to phase, terminal(s): L1-L2	iv. Of the
Output voltage	230 V AC	<u> </u>
Secondary winding	Single	
Protective cover	Without	
Ambient air temperature for operation	-2050 °C	±:

#### Complementary

o o mpromontary	
Input voltage limits	207253 V 360440 V
Network frequency limits	4763 Hz
Input voltage tolerance	+/- 15 V
Efficiency	86 %
Power dissipation in W	16.3 W
Output sustained overvoltage	9 % (no load, hot state)
Voltage drop at rated load	0.6 %
No load losses	7.1 W
Short-circuit voltage	0,0832
Output protection type	Against overload, protection technology: external Against overvoltage, protection technology: external Against short-circuits, protection technology: external
Connections - terminals	Screw type terminals for input connection, connection capacity: 5 x 4 mm² AWG 11 Screw type terminals for input ground connection, connection capacity: 1 x 4 mm² AWG 11 Screw type terminals for output connection, connection capacity: 2 x 4 mm² AWG 11
Marking	CE
Fixing mode	By clips (with mounting plate) on 35 mm symmetrical DIN rail

	By 4 screws, screw(s) $\emptyset$ = 4.8 mm on vertical panel, operating position: horizontal By 4 screws, screw(s) $\emptyset$ = 4.8 mm on vertical panel, operating position: vertical		
Operating altitude	3000 m		
Electrical insulation class	Class B		
Product weight	2.1 kg		

By 4 screws, screw(s)  $\varnothing$  = 4.8 mm on horizontal panel with derating to 90 %

#### Environment

EAC UR
UL 506
IP20
EMC conforming to EN 62041 Safety conforming to EN 61558-1 Safety conforming to EN 61558-2-6
TC
-4080 °C
Class I conforming to VDE 0106-1
2000 V between winding and ground 4000 V between primary and secondary

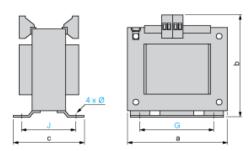
#### Contractual warranty

Warranty period	18 months

# Product datasheet Dimensions Drawings

## ABL6TS10U

#### **Dimensions**



#### Dimensions in mm

а	b	С	G	J	Ø
85	94	86	64	65.5	4.8

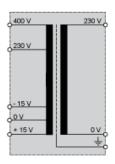
#### Dimensions in in.

а	b	С	G	J	Ø
	3.70	3.39	2.52	2.58	0.19

# Product datasheet Connections and Schema

## ABL6TS10U

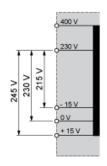
#### Internal Scheme

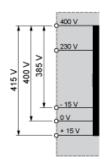


# Product datasheet Connections and Schema

## ABL6TS10U

### Primary Voltage Wiring





# Product datasheet Connections and Schema

### ABL6TS10U

### Secondary Voltage Wiring

