## 2.2x1.4mm SURFACE MOUNT LED LAMP

Part Number: AA2214SES/J4 Super Bright Orange

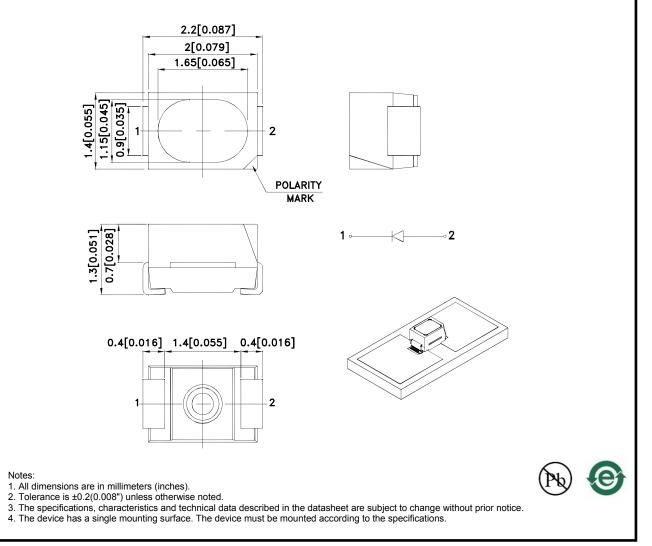
#### Features

- 2.2mm x 1.4mm, 1.3mm high.
- Low power consumption.
- Available on tape and reel.
- Package : 2000pcs / reel.
- Moisture sensitivity level : level 3.
- RoHS compliant.

#### Description

The Orange source color devices are made with AlGaInP Light Emitting Diode.

### **Package Dimensions**

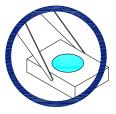


REV NO: V.1 CHECKED: Allen Liu DATE: FEB/14/2011 DRAWN: Y.H.Wu PAGE: 1 OF 6 ERP: 1201006273

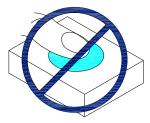
### **Handling Precautions**

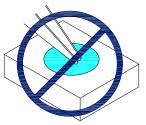
Compare to epoxy encapsulant that is hard and brittle, silicone is softer and flexible. Although its characteristic significantly reduces thermal stress, it is more susceptible to damage by external mechanical force. As a result, special handling precautions need to be observed during assembly using silicone encapsulated LED products. Failure to comply might lead to damage and premature failure of the LED.

1. Handle the component along the side surfaces by using forceps or appropriate tools.



2. Do not directly touch or handle the silicone lens surface. It may damage the internal circuitry.



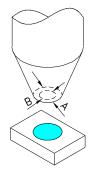


3. Do not stack together assembled PCBs containing exposed LEDs. Impact may scratch the silicone lens or damage the internal circuitry.



4.1. The outer diameter of the SMD pickup nozzle should not exceed the size of the LED to prevent air leaks. The inner diameter of the nozzle should be as large as possible.

- 4.2. A pliable material is suggested for the nozzle tip to avoid scratching or damaging the LED surface during pickup.
- 4.3. The dimensions of the component must be accurately programmed in the pick-and-place machine to insure precise pickup and avoid damage during production.



5. As silicone encapsulation is permeable to gases, some corrosive substances such as  $H_2S$  might corrode silver plating of leadframe. Special care should be taken if an LED with silicone encapsulation is to be used near such substances.

REV NO: V.1 CHECKED: Allen Liu DATE: FEB/14/2011 DRAWN: Y.H.Wu

Selection Guide					
Part No.	Dice	Lens Type	lv (mcd) [/ @ 20mA		Viewing Angle [1]
			Min.	Тур.	201/2
AA2214SES/J4	Super Bright Orange (AlGaInP)	Water Clear	1800	2700	120°

Notes:

1.  $\theta$ 1/2 is the angle from optical centerline where the luminous intensity is 1/2 of the optical peak value.

2. Luminous intensity/ luminous Flux: +/-15%.

### Electrical / Optical Characteristics at TA=25°C

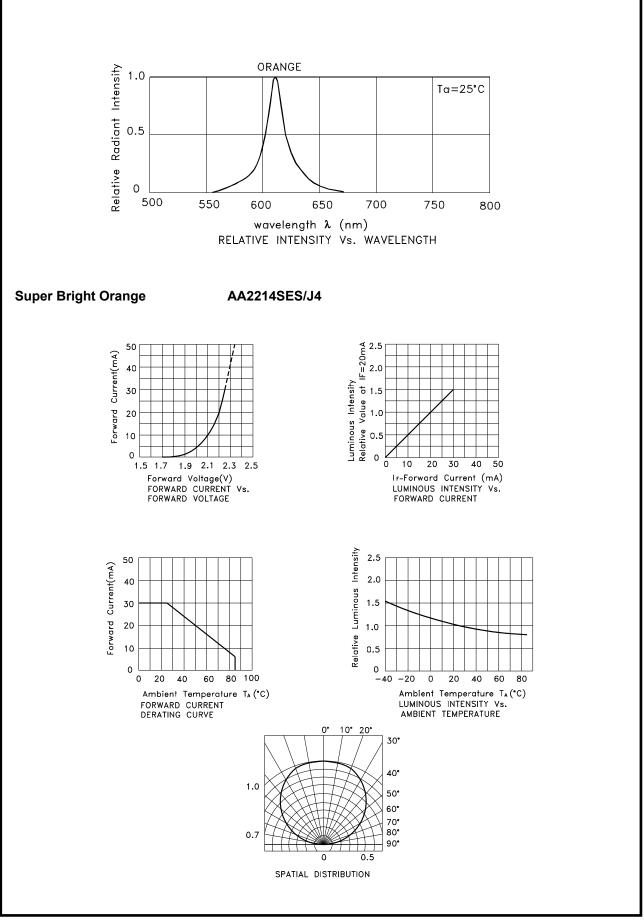
Symbol	Parameter	Device	Тур.	Max.	Units	Test Conditions
λpeak	Peak Wavelength	Super Bright Orange	611		nm	I⊧=20mA
λD [1]	Dominant Wavelength	Super Bright Orange	605		nm	I⊧=20mA
Δλ1/2	Spectral Line Half-width	Super Bright Orange	17		nm	I⊧=20mA
С	Capacitance	Super Bright Orange	27		pF	VF=0V;f=1MHz
VF [2]	Forward Voltage	Super Bright Orange	2.2	2.8	V	I⊧=20mA
lr	Reverse Current	Super Bright Orange		10	uA	VR=5V

Notes: 1.Wavelength: +/-1nm. 2. Forward Voltage: +/-0.1V.

### Absolute Maximum Ratings at TA=25°C

Parameter	Super Bright Orange	Units	
Power dissipation	84	mW	
DC Forward Current	30	mA	
Peak Forward Current [1]	150	mA	
Reverse Voltage	5	V	
Operating Temperature	-40°C To +85°C		
Storage Temperature	-40°C To +85°C		

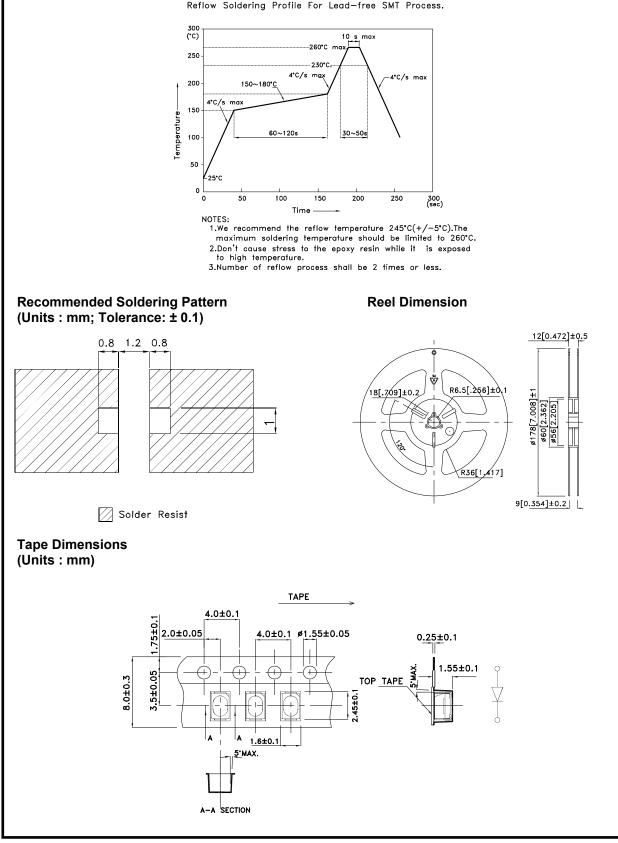
Note: 1. 1/10 Duty Cycle, 0.1ms Pulse Width.



### AA2214SES/J4

Reflow soldering is recommended and the soldering profile is shown below. Other soldering methods are not recommended as they might cause damage to the product.

Reflow Soldering Profile For Lead-free SMT Process.



**REV NO: V.1 CHECKED: Allen Liu**  DATE: FEB/14/2011 DRAWN: Y.H.Wu

PAGE: 5 OF 6 ERP: 1201006273

