

2.2x1.4mm SURFACE MOUNT LED LAMP

Blue

Part Number: AA2214QBS/D



ATTENTION OBSERVE PRECAUTIONS FOR HANDLING **ELECTROSTATIC** DISCHARGE SENSITIVE **DEVICES**

Features

- 2.2mm x 1.4mm, 1.3mm high.
- Low power consumption.
- Available on tape and reel.
- Package : 2000pcs / reel.
- Moisture sensitivity level : level 3.
- RoHS compliant.

Description

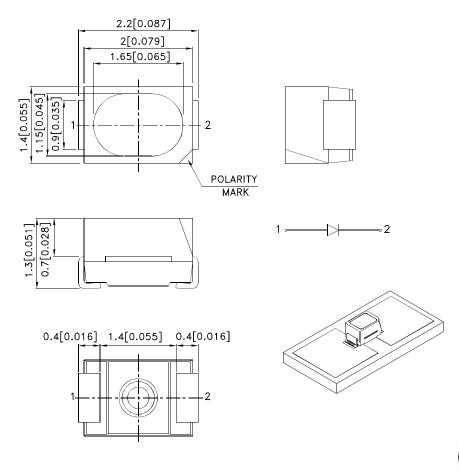
The Blue source color devices are made with InGaN Light Emitting Diode.

Static electricity and surge damage the LEDS.

It is recommended to use a wrist band or anti-electrostatic glove when handling the LEDs.

All devices, equipment and machinery must be electrically grounded.

Package Dimensions



- 1. All dimensions are in millimeters (inches).
- 2. Tolerance is $\pm 0.2(0.008")$ unless otherwise noted.
- The specifications, characteristics and technical data described in the datasheet are subject to change without prior notice.
 The device has a single mounting surface. The device must be mounted according to the specifications.

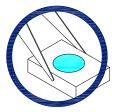
SPEC NO: DSAK2998 **REV NO: V.3** DATE: APR/13/2011 PAGE: 1 OF 6 APPROVED: WYNEC CHECKED: Allen Liu DRAWN: J.Yu ERP: 1201005898

Handling Precautions

Compare to epoxy encapsulant that is hard and brittle, silicone is softer and flexible. Although its characteristic significantly reduces thermal stress, it is more susceptible to damage by external mechanical force.

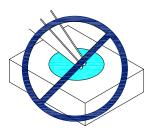
As a result, special handling precautions need to be observed during assembly using silicone encapsulated LED products. Failure to comply might lead to damage and premature failure of the LED.

1. Handle the component along the side surfaces by using forceps or appropriate tools.



2. Do not directly touch or handle the silicone lens surface. It may damage the internal circuitry.

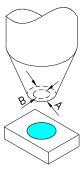




Do not stack together assembled PCBs containing exposed LEDs. Impact may scratch the silicone lens or damage the internal circuitry.



- 4.1. The outer diameter of the SMD pickup nozzle should not exceed the size of the LED to prevent air leaks. The inner diameter of the nozzle should be as large as possible.
- 4.2. A pliable material is suggested for the nozzle tip to avoid scratching or damaging the LED surface during pickup.
- 4.3. The dimensions of the component must be accurately programmed in the pick-and-place machine to insure precise pickup and avoid damage during production.



5. As silicone encapsulation is permeable to gases, some corrosive substances such as H_2S might corrode silver plating of leadframe. Special care should be taken if an LED with silicone encapsulation is to be used near such substances.

 SPEC NO: DSAK2998
 REV NO: V.3
 DATE: APR/13/2011
 PAGE: 2 OF 6

 APPROVED: WYNEC
 CHECKED: Allen Liu
 DRAWN: J.Yu
 ERP: 1201005898

Selection Guide

Part No.	Dice	Lens Type	lv (mcd) [2] @ 20mA		Viewing Angle [1]
		2.	Min.	Тур.	201/2
AA2214QBS/D	Blue (InGaN)	Water Clear	80	150	120°

- 1. θ1/2 is the angle from optical centerline where the luminous intensity is 1/2 of the optical peak value. 2. Luminous intensity/ luminous Flux: +/-15%.

Electrical / Optical Characteristics at TA=25°C

Symbol	Parameter	Device	Тур.	Max.	Units	Test Conditions		
λpeak	Peak Wavelength	Blue	468		nm	IF=20mA		
λD [1]	Dominant Wavelength	Blue	470		nm	IF=20mA		
Δλ1/2	Spectral Line Half-width	Blue	25		nm	IF=20mA		
С	Capacitance	Blue	100		pF	VF=0V;f=1MHz		
VF [2]	Forward Voltage	Blue	3.3	4	V	IF=20mA		
lr	Reverse Current	Blue		50	uA	V _R =5V		

Notes:

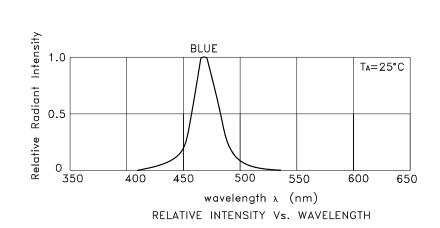
1.Wavelength: +/-1nm. 2. Forward Voltage: +/-0.1V.

Absolute Maximum Ratings at TA=25°C

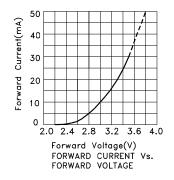
And of the control of						
Parameter	Blue	Units				
Power dissipation	120	mW				
OC Forward Current	30	mA				
Peak Forward Current [1]	150	mA				
Reverse Voltage	5	V				
Operating Temperature	-40°C To +85°C	-40°C To +85°C				
Storage Temperature	-40°C To +85°C					
Storage Temperature	-40°C To +85°C					

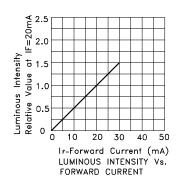
Note: 1. 1/10 Duty Cycle, 0.1ms Pulse Width.

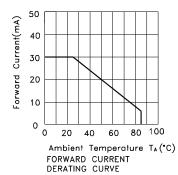
DATE: APR/13/2011 SPEC NO: DSAK2998 **REV NO: V.3** PAGE: 3 OF 6 APPROVED: WYNEC **CHECKED: Allen Liu** DRAWN: J.Yu ERP: 1201005898

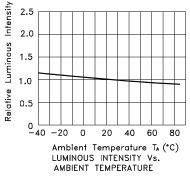


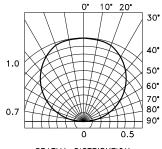
Blue AA2214QBS/D











SPATIAL DISTRIBUTION

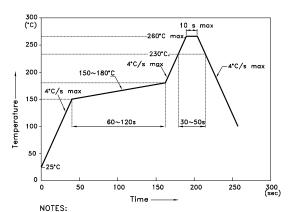
 SPEC NO: DSAK2998
 REV NO: V.3
 DATE: APR/13/2011
 PAGE: 4 OF 6

 APPROVED: WYNEC
 CHECKED: Allen Liu
 DRAWN: J.Yu
 ERP: 1201005898

AA2214QBS/D

Reflow soldering is recommended and the soldering profile is shown below. Other soldering methods are not recommended as they might cause damage to the product.

Reflow Soldering Profile For Lead-free SMT Process.



- 1.We recommend the reflow temperature 245°C(+/-5°C).The maximum soldering temperature should be limited to 260°C. 2.Don't cause stress to the epoxy resin while it is exposed
- to high temperature.

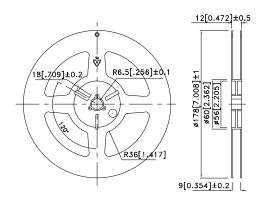
 3.Number of reflow process shall be 2 times or less.

Recommended Soldering Pattern (Units: mm; Tolerance: ± 0.1)

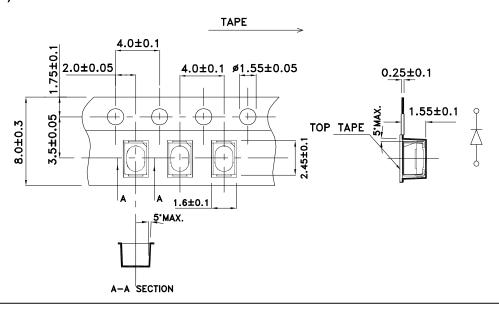
0.8 1.2 0.8

Solder Resist

Reel Dimension



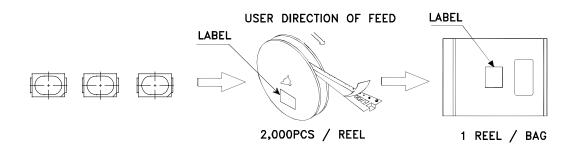
Tape Dimensions (Units : mm)

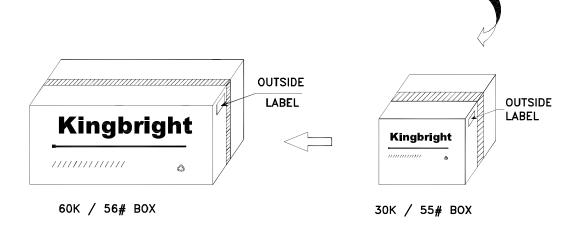


SPEC NO: DSAK2998 APPROVED: WYNEC REV NO: V.3 CHECKED: Allen Liu DATE: APR/13/2011 DRAWN: J.Yu PAGE: 5 OF 6 ERP: 1201005898

PACKING & LABEL SPECIFICATIONS

AA2214QBS/D







SPEC NO: DSAK2998 APPROVED: WYNEC REV NO: V.3 CHECKED: Allen Liu DATE: APR/13/2011 DRAWN: J.Yu PAGE: 6 OF 6 ERP: 1201005898