#### **Product data sheet**

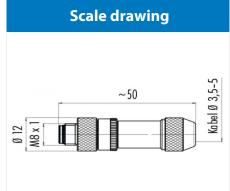
# Automation technology - sensors and actuators

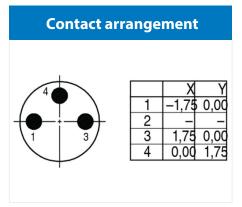


Product description M8 cable connector, Contacts: 3, 3.5 - 5.0 mm, shieldable, solder, IP67, UL listed

Area **M8 series 768**Order number **99 3361 00 03** 







You can find the component part drawing and assembly instructions on the next page.

## **Technical** data

### **General values**

Connector design
Connector locking system
Termination
Wire gauge (mm)
Wire gauge (AWG)
Cable outlet
Upper limit temperature
Lower limit temperature
Customs tariff number
Packaging Unit

#### **Cable data**

Approval 1

cable connector screw solder 0.25 mm<sup>2</sup> 24 3.5 - 5.0 mm 85 °C - 40 °C 85369010

#### **UL** listed

100

### **Electrical values**

Rated current (40 °C) 4 A Rated voltage 60 V Rated impulse voltage 1500 V Pollution degree Overvoltage category Ш Insulating material group Ш EMC compliance shieldable Degree of protection IP67 > 100 Mating cycles Mechanical operation

#### **Material**

Contact material Contact plating Contact body material CuZn (brass) Au (gold) PA

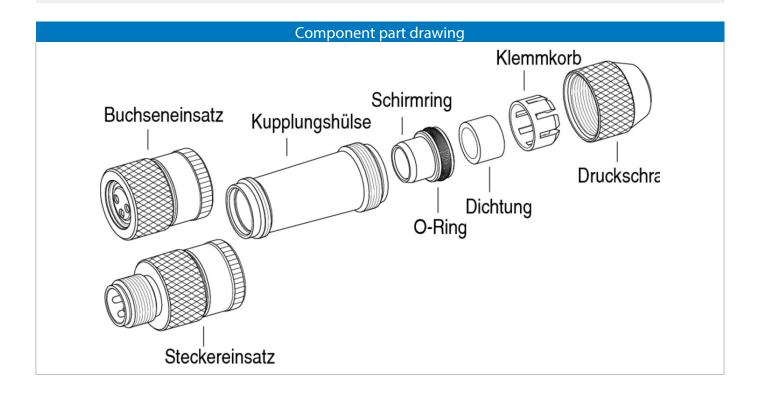
#### **Product data sheet**

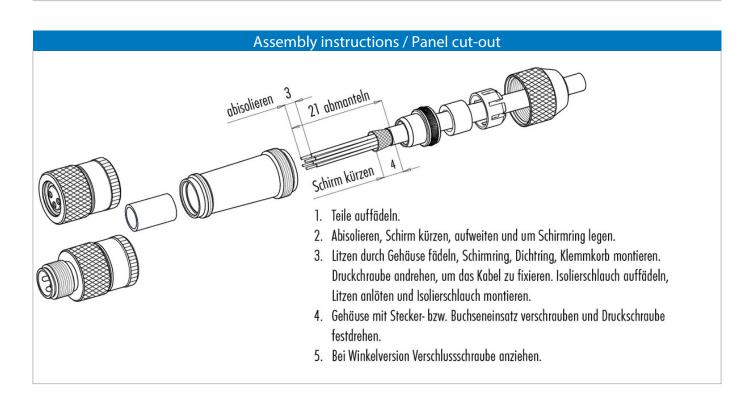
# Automation technology - sensors and actuators



Product description M8 cable connector, Contacts: 3, 3.5 - 5.0 mm, shieldable, solder, IP67, UL listed

Area **M8 series 768**Order number **99 3361 00 03** 





#### **Product data sheet**

# Automation technology - sensors and actuators



Product description M8 cable connector, Contacts: 3, 3.5 - 5.0 mm, shieldable, solder, IP67, UL listed

Area **M8 series 768**Order number **99 3361 00 03** 

### Security notices

The connectors are designed for use in plant, control system and electrical equipment. The end user is responsible for checking whether the connectors are suitable for use in other applications.

Connectors with degree of protection IP 67 and IP 68 are not suitable for use under water. When used outdoors, the connectors must be separately protected against corrosion. For further information about IP degrees of protection refer to 'Technical support' in the Download Centre.

To lock the cable connector to the equipment connector, the threaded ring is tightened until it is 'finger-tight' (approx. 50 cNm).