




After more than 130 years, we remain as dedicated today to the making of great tools for our customers as we were when L.S. Starrett founded the company in 1880. He created a business and a brand that has become synonymous with precision, quality and innovation, backed by unmatched service and support.

We accomplish this by offering application-designed precision tools, saws, and custom solutions that optimise job and process performance. Our confidence hinges on 130 years of experience focusing on your needs and your success. We take great pride in manufacturing long-lasting, easy-to-use tools that provide consistent and reliable performance.



I have believed that I could do no greater good than help create a business that would give people employment and a chance to earn an honest living"

- L.S.Starrett

Today, Starrett offers five product categories: Precision Measurement Tools, Metrology Equipment, Granite-based Engineered Solutions, Saw Blades, and Jobsite and Shop Tools.

Whether you need to modify a standard tool, require assistance in selecting the best saw blade for your cutting application or desire a custom solution for your business, we have the breadth of knowledge to assist you.

We are committed to providing you with complete solutions created for your exact needs. Problem solving is part of what we do every day. If the right tool for your application does not exist, contact us – we would appreciate the opportunity to build it.



President and CEO

Precision, Quality, Innovation



### **Table of Contents**

	Micrometers
	Electronic Outside
	Mechanical Outside 4
	Special Function Outside
	End Measuring Rods12
	Heads12
	Depth
	Inside
	Slide Colinere 10
	Slide Calipers19
	Electronic
	Vernier
	Dial24
Ш.	
Ā	Depth & Height Gauges25
	Electronic Depth Gauges
	Electronic Height Gauges 27
	Dial & Digital Height Gauges 32
	Hole & Slot Gauges33
	Hole Gauges
	Dial Bore Gauges
	Diai Bute dauges
	Indicators & Gauges37
Ŧ	Electronic
	Dial40
	Holders42
	Special Function 44

Ī	<b>Surface &amp; Har</b> Hardness Te Durometer
	Thickness T Surface Rou
<u>}</u>	Squares, Preci Combination Double Squ Solid Squar Precision Ri Parallels
*****	Fixed Gauges
	Precision Shop Precision Le Edge Finder Calipers & E Pin Vises Scribers Tap Wrench Punches Precision Ga Saw Tension
	Index

Overface O Handrace Testana 40
Surface & Hardness Testers 49
Hardness Testers 50
Durometer
Thickness Tester54
Surface Roughness Testers55
Squares, Precision Rules & Parallels59
Combination Squares 60
Double Squares 64
Solid Squares 65
Precision Rules
Parallels
Fixed Gauges69
Precision Shop Tools75
Precision Levels
Edge Finders78
Calipers & Dividers 79
Pin Vises
Scribers
Tap Wrenches81
Punches
Precision Gauge Blocks 86
Saw Tension Gauge87
Index





Laguna Hills, California, USA



Mount Airy, North Carolina, USA



Cleveland, Ohio, USA



Waite Park, Minnesota, USA





#### A Global Manufacturer for Over Half a Century

Starrett's success as a global manufacturer began in the 1950's with the establishment of facilities in Brazil and the United Kingdom. Today, Starrett has nine manufacturing locations worldwide: The U.K., Brazil, China, and five in the United States.

For those who work with their hands to build or manufacture, there is no better way to ensure the accuracy of a critical dimension than to measure it with a Starrett precision tool.

The Starrett name is your assurance of unmatched precision and quality. After more than 130 years, Starrett remains "The World's Greatest Toolmaker" – setting the continuing standard of excellence.



Jedburgh, Scotland



#### **Precision**

At Starrett, we understand precision. For generations, the precision that we build into our products has allowed our customers to ensure the quality of their products. Precision is something we take very seriously.

#### **Primary Standards**

To ensure accuracy, manufacturers must enforce strict quality control processes. This starts with applying primary standards for measurement and inspection. This will ultimately lead to consistent, reliable gauging results.

Precision gauge blocks are the primary standards vital to dimensional quality control in the manufacture of interchangeable parts. These blocks are used for calibrating precision measuring tools and for setting numerous comparative type gauges.

However, even gauge blocks are held to their own level of higher standards-- Grand Master Blocks.





### **Accuracy**

Starrett precision measuring tool accuracies are based on their traceability through our grand master gauge blocks as certified by the National Institute of Standards and Technology (NIST).

Worldwide, no one else has produced the accuracy and stability of Starrett-Webber croblox® Grand Masters.

They were produced in 1955 out of chromium carbide material to an accuracy within one millionth of an inch (.0000254mm) and have been checked periodically by the National Bureau of Standards and the National Institute of Standards and Technology (NIST). They have remained stable over this period.

#### **Accurate Reference Surfaces**

Every linear measurement depends on an accurate reference surface from which final dimensions are taken.

Precision Granite Surface Plates provide the best reference plane for work inspection and layout prior to machining.

They are also ideal bases for making height measurements and gauging surfaces, parallelism, etc. A high degree of flatness, stability, overall quality and workmanship also make them ideal bases for mounting sophisticated mechanical, electronic and optical gauging systems.



### Quality

Starrett precision measuring products are inspected for accuracy with standards traceable to our grand master gauge blocks.

After a period of use, precision measuring tools require regular preventative maintenance, periodic calibration and, sometimes, repair.

Starrett facilities worldwide offer a variety of repair and calibration services, and have earned appropriate accreditations and certifications as detailed below.

### **Calibration & Repair** Starrett Tools & Gauges - Athol, MA

- Calibration of Starrett Precision Tools
- · Accredited by A2LA in accordance with ANSI/NCSL Z540-1 and ISO/IEC 17025



#### \*The L. S. Starrett Company, Ltd. – Jedburgh TD8 6LR, Scotland

 ISO 9001 accredited for precision tool, band saw blade, and hole saw manufacturing

#### Starrett Indústria e Comércio Ltda. – Itu, S.P., Brazil

- · Certified by INMETRO for the calibration of measuring tools and gauge blocks
- Received ISO 9001 accreditation for the manufacture of hand and power hacksaw blades. band saw blades, and hole saws



#### \*Starrett Webber Gauge Division - Cleveland, OH

 Accredited calibrations of Linear Gauge Blocks, Webber Height Gauges and Standard Reference Bars, Angle Gauge Blocks, True Squares, Optical Cubes, Optical Polygons and Optical Flats



- Accredited by NVLAP in accordance with ANSI/NCSL Z540-1 and ISO/IEC 17025\*
- Calibrations also performed in accordance with ISO 10012-1and former MIL-STD-45662A



#### \*Starrett Granite Division - Waite Park, MN

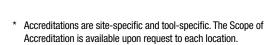
Starrett Metrology Division - Laguna Hills, CA

- · Calibration of granite surface plates, granite parallels, granite straight edges, granite tri-squares, granite angle plates and granite squares
- · Surface plate, granite metrology and accessory resurfacing
- Starrett Granite Surface Plates meet or exceed U.S. Federal Specification GGG-P-463c. NIST-traceable calibration certificate provided that is ISO/IEC 17025\* compliant
- ISO 9001:2000 certified and A2LA accredited per the ISO/IEC 17025\* standard

# Cert. No. 200.01

- Factory or field Calibration and repairs of Optical **Projector and Vision** Systems performed by our factory trained experts
- First generation NIST traceable documentation for all calibration artifacts and standards





Specifications and Certifications are subject to change.



#### **Innovation**

### Application-Focused Custom Solutions

When you have a Special Measurement Problem, we will help you find the Solution.

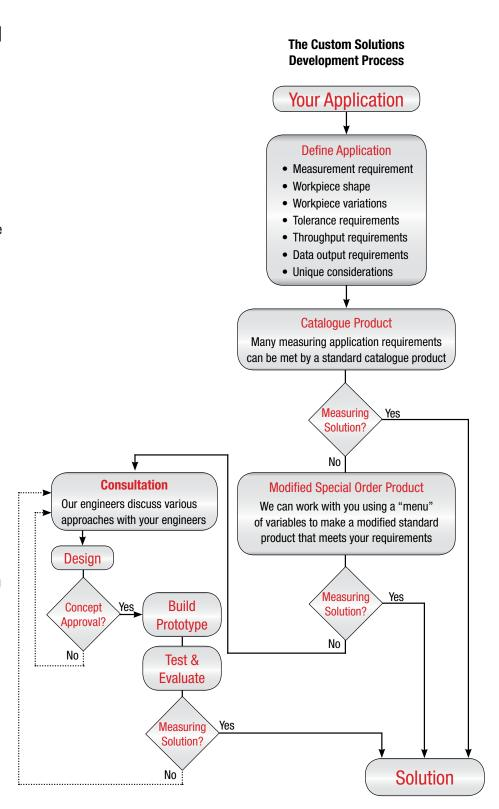
One way Starrett stands out from other precision tool providers is our willingness to work directly with customers to develop custom tools.

Over 50 years, Starrett Special Gauge has developed and built thousands of innovative custom measuring solutions. Customers include the energy, aerospace, automotive, food packaging, high-technology plastics and medical components industries as well as NASA and the military.

Even with our broad catalogue of products, some jobs require a custom solution. After we determine that no "off-the-shelf" product is applicable, our engineers begin a dialogue with the customer to develop a custom tool for the specific task. Through a process of consultation, design, prototype machining and testing, we develop a specification to the full satisfaction of our customer.

Similarly, the Starrett Metrology and Starrett Tru-Stone Granite Technologies Divisions work interactively with customers to create custom solutions utilizing their specific expertise and technologies.

At the conclusion of the process, something that could not be measured is measured, and a difficult problem is transformed into an innovative, often elegant solution.





# **Tools & Gauges, Engineered Metrology Systems, Granite-based Custom Solutions**

#### **Handheld Tools & Gauges**

An interactive process between customer and Starrett engineering personnel created a gauge that measures the diameter of hot steel flat stock while in the heat treatment process. An accurate measurement takes only two seconds of contact, reducing radiant heat transfer and part spoilage.

Its electronic indicator locks the reading in the display for safe reading and is accurate to within  $\pm 0.0762$ mm ( $\pm .003$ ").



#### **Custom Gauge Fixtures**

We have worked with many customers to develop a gauge to measure a specific food container, some with lids that must fit precisely — not too tight or loose. These containers are a perfect example of something that defies measurement with a standard tool.

The gauge to the right uses pneumatics to withdraw probes for fast, easy and accurate placement and unloading.



#### **Engineered Metrology Systems**

This application was custom developed with vision and touch probe sensors. As is the case with many recent systems, two or even three sensors are part of the custom solution.

The Starrett Metrology Division works closely with customers to find solutions for complex applications on a regular basis. Their expertise is as important to the solution as the excellence of our system hardware.



#### **Granite-based Engineered Solutions**

A medical devices manufacturer could not reliably measure a moving tube on a complex 7-axis laser micro machining system because of persistent vibration.

After extensive design consultation with our Starrett Granite Division, the vibration-dampening attributes of granite stabilized beam delivery, allowing measurement of the tubes at a molecular level.























Items in this catalogue are available from our network of distributors throughout Europe.





# Micrometers





### 795 & 796 Electronic Micrometers

#### 0-100mm

Starrett 795 and 796 Electronic Micrometers provide an IP67 level of protection against coolant, water, chips, dirt, dust, and other contaminants in hostile shop environments.

The 795 includes an RS232 output port for data transmission. The 796 has all of the features of the 795 except that is does not include output.

These full-featured electronic micrometers are built with customary Starrett quality and workmanship and are now available with measuring capacities to 100mm.

All 795 & 796 Micrometers include a protective case



#### **Features and Specifications**

- Large, easy-to-read 7mm, highcontrast LCD digital readout
- IP67 level of protection against coolant, water, dust and dirt
- Starrett no-glare satin chrome finish on thimble and sleeve
- Balanced, tapered frame for comfortable and accurate measuring
- Extremely hard, and stable one piece spindle, the heart of our accuracy and smooth operating one-piece friction thimble
- Two 3-volt batteries included for more than one year of normal usage
- Micro-lapped carbide measuring faces
- Automatic OFF after 20 minutes of nonuse
- hard, and stable one piece
  e heart of our accuracy and

   Millimetre/inch conversion
   Measurement HOLD button
  - Ability to zero tool at any position as well as retain and return to the true zero reading of the micrometer
  - Resolution: 0.001mm
  - Accuracies: ±0.002mm
  - 795 micrometers include RS232 output
  - Output data to Starrett SPC Plus hardware and software and to PCs

795 Electronic Micrometers with Output		
	Friction Thimble, spindle lock, shell & thimble metric grads.	
Range	Cat. No.	EDP
0-25mm / 0-1"	795MEXFL-25	69077
25-50mm / 1-2"	795MEXFL-50	69078
50-75mm / 2-3"	795MEXFL-75	69079
75-100mm / 3-4"	795MEXFL-100	69080
796 Electronic Micrometers without output		
0-25mm	796MXFL-25	69084
795 Electronic Micrometer Accessories		
1m Shielded Cable to Starrett 795	PT62680-1*	62021
2m Shielded Cable to Starrett 795	PT62680-2*	62022
3m Shielded Cable to Starrett 795	PT62680-3*	62023
Adaptor from PT62680-1, PT62680-2 and PT62680-3 to PC (RS232)	PT61768*	66454

\* Not Stocked

An IP number is composed of two numbers, the first referring to protection against solid objects and the second against liquids.

First number 6: Totally protected against dust

Second number 7: Protection against submersion in water under standardized conditions of pressure for 30 minutes.





# 3732 & 733 Electronic Micrometers

#### 0-600mm

- 733 micrometers include data output port
- · Large, high-contrast LCD readout
- · Automatic OFF after 30 minutes of nonuse
- 6.35mm spindle diameter
- Smooth friction thimble for uniform pressure
- Micro-lapped carbide measuring faces
- · No-glare black wrinkle finish on frame
- · No-glare satin chrome finish on thimble and sleeve
- Balanced frame design for comfortable and accurate measuring
- · Ring-type knurled lock nut for quick and sure locking
- mm graduations on shell and thimble
- Instant millimetre/inch conversion
- · Measurement HOLD button
- · Ability to zero tool at any position
- Ability to retain and return to the true zero reading of the micrometer
- · PRESET button to install any reading at any position
- · Includes one 3-volt battery for over one year of normal usage
- · Includes fitted plastic case



3732 Micrometers without output								
Cat. No.	EDP	Range		Resolution	Resolution		Accuracy	
3732MEXFL-25	12274	0-25mm	0984"			± 0.002mm		
3732MEXFL-50	12275	25-50mm	.984-1.968"		0.00005"	± 0.003mm		
3732MEXFL-75	12276	50-75mm	1.968-2.953"	0.001mm	0.00005	± 0.00311111	± 0.0001"	
3732MEXFL-100	12277	75-100mm	2.953-3.937"	0.001111111			± 0.0001	
3732MEXFL-125	12278	100-125mm	3.937-4.921"		0.0001"	± 0.004mm		
3732MEXFL-150	12279	125-150mm	4.921-5.905"		0.0001			
733 Electronic Microme	ters with output							
733MEXFL-25	65440	0 - 25mm	0984"	0.001mm	.00005"	± 0.002mm		
733MEXFLZ-50	65441	25 - 50mm	.984-1.968"			± 0.003mm		
733MEXFLZ-75	66079	50 - 75mm	1.968-2.950"		.00005"		± 0.0001"	
733MEXFLZ-100	66080	75 - 100mm	2.950-3.930"	0.001mm			± 0.0001	
733MEXFLZ-125	66081	100 - 125mm	3.930-4.920"		.0001"	$\pm 0.004$ mm		
733MEXFLZ-150	66082	125 - 150mm	4.920-5.900"		.0001			
Accessories								
Cat. No.	EDP	Description	Description					
PT61963*	66636	Computer Interfac	Computer Interface Cable Complete to PC (RS232C)					
PT61768*	66454	Adaptor from PT2	Adaptor from PT22938 Cable to PC (RS232C)					

Shielded Cable to 761/772 Starrett Modules and PT61768 Adaptor

All except 733MEXFL-25 furnished with standards.

64059

Accuracies above 25mm are as good as setting to a gauge because the mechanical and electronic components are the same on all ranges.

733MEXFL-25

PT22938\*

\* Not Stocked







Cat. No.	EDP	Range	Graduation	Description		
436.2MXRL-25	12755	nango	0.01mm	2000 p. 1011		
V436.2MXRL-25	12766	0-25mm	0.001mm			
436.1MXRL-50	68053		0.01mm			
V436.1MXRL-50	68054	25-50mm	0.001mm			
436.1MXRL-75	68056		0.01mm			
V436.1MXRL-75	68057	50-75mm	0.001mm			
436.1MXRL-100	68059		0.01mm			
V436.1MXRL-100	68060	75-100mm	0.001mm			
436.1MXRL-125	68062	100 105	0.01mm	D		
V436.1MXRL-125	68063	100-125mm	0.001mm	Ratchet Stop, Lock Nut, Carbide Faces		
436.1MXRL-150	68065	105 150	0.01mm			
V436.1MXRL-150	68066	125-150mm	0.001mm			
436MXRL-175	51706	150-175mm 175-200mm 200-225mm				
436MXRL-200	51734					
436MXRL-225	51762		0.01mm			
436MXRL-250	51790	225-250mm	0.01111111			
436MXRL-275	51818	250-275mm				
436MXRL-300	51846	275-300mm				
Outside Micrometer Sets						
S436MEXRLZ	52014	0-300mm	0.01mm	Set Includes: 25, 50, 75, 100, 125, 150, 175, 200, 225, 250, 275 & 300mm Micrometers, with Eleven Standards, in Case		
S436.2MCXRLZ	12776	0-150mm	0.01mm	Set Includes: 25, 50, 75, 100, 125 & 150mm Micrometers, with Five Standards, in Case		

25-150mm models sent in fitted plastic case.

175-300mm models sent without case, packed one each to a box.

### **436 Outside Micrometers & Sets**

#### 0-600mm

- The most popular precision micrometers used by skilled workmen worldwide
- · Accurate, rugged, and easy to use
- · Anvils sized at 6.35mm diameter

#### Readability

- Starrett satin chrome finish no glare resists rust
- Advanced sleeve design with staggered lines and distinct figures for precise and easy readability

#### **Ease-of-Handling**

- · Rachet stop
- · Carbide measuring faces
- Balanced frame and thimble design ensure easy handling
- Ring-type knurled lock nut for quick and sure locking
- Smooth friction thimble for uniform pressure, the combination ratchet and speeder for uniform pressure and quicker adjustment, or a plain micrometer that depends on your own "feel"
- Gracefully designed tapered frame for use in narrow slots and tight places

#### **Accuracy and Long-Life**

- Rigid steel frame ribbed for extra strength on sizes through 150mm
- Extremely hard and stable one-piece spindle (the heart of our accuracy)
- Micro-lapped measuring faces
- · Quick and easy adjustment

#### **Sets**

- Recommended for mechanics, automotive service and machine shops, toolrooms, inspection departments, and wherever gauging involves a wide range of measurements
- Attractive, protective cases keep micrometers and standards together, readily accessible.









#### 0-150mm

- Micrometer with a thermal insulator cover mounted on the frame to avoid measuring errors
- Rigid one piece frame of drop forged steel
- · Extremely hard and stable one piece spindle
- Micro lapped carbide measuring faces



### **3206 Outside Micrometer Stand**

- This stand converts outside micrometers to a sturdy bench gauge for batch inspection of small parts
- Useful as a handy bench vise or assembly fixture
- Gripping surfaces are two replaceable nylon pads
- Ball joint construction allows head to be positioned as much as 30° off perpendicular in any direction
- · Positive lock on the base
- Base dimension is 162mm long x 89mm wide x 19mm thick
- Tilting head clamping capability is 19mm thick x 25mm throat depth
- Accommodates all Starrett 13mm and 25mm outside micrometers, 2 and 2A outside micrometers and 210, 220, 483, 485, 569 special purpose outside micrometers

444 Micrometers (0-150mm Range)						
Cat. No.	EDP	Range	Graduation			
444MXRL-25	11980	0-25mm	0.01mm			
444MXRL-50	11981	25-50mm	0.01mm			
444MXRL-75	11982	50-75mm	0.01mm			
444MXRL-100	11983	75-100mm	0.01mm			
444MXRL-125	11984	100-125mm	0.01mm			
444MXRL-150	11985	125-150mm	0.01mm			

3206 Outside Micrometer Stand					
Cat. No.	EDP	Description			
3206	68917	Outside Micrometer Stand			



# 224 Interchangeable Anvil Micrometers

0-600mm

Unusual flexibility, plus a wide range of measurement makes the Starrett 224 satin-chrome micrometers very popular in machine or automotive repair shops and for all applications requiring a versatile micrometer.

Each micrometer is equipped with a series of easily interchangeable anvils, thus providing the full range in steps of 25mm with a single micrometer. Suitable wrenches are furnished to make necessary adjustments.

These larger sizes have 7.6mm anvil and spindle diameters for ease of use on larger work.

#### **Readability features**

- Starrett satin chrome finish no glare
   resists rust
- Advanced sleeve design with staggered lines and distinct figures for precise and easy readability
- Large thimble diameter with distinct figures

#### **Ease-of-Handling Features**

- Balanced frame and thimble design ensure easy handling and better readability
- Ring-type knurled lock nut for quick and sure locking
- Combination ratchet and speeder for uniform pressure and quicker adjustment

- Rigid and stable special cast iron frame with appropriate perforations for lightness and ribbed for strength and stability
- Extremely hard and stable one-piece spindle (the heart of our accuracy)
- · Interchangeable anvils
- · Micro-lapped measuring faces
- · Quick and easy sleeve adjustment



224 Interchangeable Anvil Micrometers						
		With Ratchet Stop, Lock	Nut, In Case			
Range	Graduation	Cat. No.	EDP	234 Standards Furnished		
0-100mm		224MAARLZ	50771	25, 50, 75mm		
50-150mm		224MARLZ	50773	50, 75, 100, 125mm		
150-300mm	0.01mm	224MGRLZ	50777	150, 175, 200, 225, 250, 275mm		
300-400mm	0.01mm	224MDRLZ	50781	300, 325, 350, 375mm		
400-500mm		224MERLZ	50783	400, 425, 450, 475mm		
500-600mm		224MJRLZ	50785	500, 525, 550, 575mm		





# 256 Disc-Type Micrometers with rotating or non-rotating spindles

#### 0-75mm

These tools are used to measure the thickness of work sections such as ribs, lands, fins, cutting edges on form tools, and chordal thickness of gear teeth. Because of their large anvil and spindle faces, the 25mm size is also useful for measuring the thickness of sheet materials like paper, cardboard, rubber, and plastics.

#### **Readability Features**

- Starrett satin chrome finish no glare resists rust
- Advanced sleeve design with staggered lines and distinct figures for precise and easy readability
- · Quick-reading figures

#### **Ease-of-Handling Features**

- Balanced frame and thimble design ensure easy handling and better readability
- · Ring-type knurled lock nut for quick and sure locking
- Combination ratchet and speeder for uniform pressure and quicker adjustment on all sizes
- Gracefully designed tapered frame for use in narrow slots and tight places
- Anvil and spindle discs are 12.7mm diameter tapering to 0.4mm edge thickness making it possible to enter narrow grooves and recesses
- Available in 25mm size with rotating or non-rotating spindle

- Rigid one-piece frame of drop forged steel
- Extremely hard and stable one-piece spindle (the heart of our accuracy)
- Micro-lapped measuring faces
- Quick and easy adjustment
- Starrett workmanship
- This tool is accurate to ±0.003mm measuring over the whole surface and ±0.004mm measuring on the edges

256M Disc-Type Micrometers (0.01mm Graduation)						
Range	Description	Cat. No.	EDP			
0-25mm	Ratchet Stop, Lock Nut	256MRL-25	51238			
0-25mm	With Non-Rotating Spindle	256MPN-25	56470			
25-50mm	Ratchet Stop, Lock Nut	256MRL-50	55942			
50-75mm	Ratchet Stop, Lock Nut	256MRL-75	55943			









#### 2-25mm

Used to check out-of-roundness from centreless grinding or other machining operations. Also used for measuring odd fluted taps, milling cutters, and reamers.

#### **Readability Features**

- · Direct measuring of three and five-fluted tools
- Starrett satin chrome finish no glare resists rust
- Advanced sleeve design for precise and easy readability
- · Quick-reading figures

#### **Ease-of-Handling Features**

- Balanced frame and thimble design ensure easy handling and readability
- Ring-type knurled lock nut for quick and sure locking
- Combination ratchet and speeder for uniform pressure and quick adjustment

#### **Accuracy and Long-Life Features**

- · Rigid one-piece frame of drop forged steel
- Extremely hard and stable one-piece spindle (the heart of our accuracy)
- Micro-lapped measuring faces
- · Carbide facing on spindle and anvils for extra long wear
- · Quick and easy adjustment



### 486 Blade Type Micrometers with non-rotating spindle

#### 0-150mm

Here is another special function Starrett micrometer. It is designed for fast and accurate measurements of circular form tools, diameter and depth of narrow grooves, slots, keyways, recesses, and depths between lands and fins.

#### **Readability Features**

- Starrett satin chrome finish no glare resists rust
- Advanced sleeve design with staggered lines and distinct figures for precise and easy readability

#### **Ease-of-Handling Features**

- Balanced frame and thimble design ensure easy handling and better readability
- · Speeder for quicker adjustment on all sizes
- Non-rotating spindle prevents blade from turning in narrow slots or rolling off shoulder
- The blades are 0.8mm thick
- · Blades will measure to 8mm depths

- Rigid steel frame ribbed for extra strength on sizes through 150mm
- Extremely hard and stable one-piece spindle (the heart of our accuracy)
- · Quick and easy adjustment

483 V-Anvil Micrometers						
Cat. No.	EDP	Range	Graduation	No. of Flutes It Will Measure	Description	
483MXRL-25	56046	2-25mm	0.01mm	3	Ratchet Stop, Lock Nut, Tapered Spindle	
486 Blade Type Micrometers (0-100mm Range)						
Cat. No.	EDP	Range	Graduation	Description		
486MP-25	64257	0-25mm	0.01mm			
486MP-50	64258	25-50mm		With Speeder		
486MP-75	64259	50-75mm				
486MP-100	64260	75-100mm				







### 576 & 577 Micrometers with rounded anvils

#### 0-13mm & 0-25mm

These micrometers are all extremely useful for measuring the wall thickness of parts such as solid and split bearings, tubing, sleeves, collars, rings, various cylinders, and also measuring from the inside of a hole to an edge. Both have a rounded anvil which contacts the inside curved surface and a flat spindle for contacting the outside of the work, thus producing single point contact. This permits accurate gauging of curved surface thickness in hundredths of a millimetre.

#### Capacity:

- The 576 can access holes as small as 8mm and measure up to 13mm
- The 577 can access holes as small as 9.5mm and measure up to 25mm

#### **Readability Features**

- Starrett satin chrome finish no glare resists rust
- Advanced sleeve design with staggered lines and distinct figures for precise and easy readability

#### **Ease-of-Handling Features**

- Balanced frame and thimble design ensure easy handling and readability
- Gracefully designed tapered frame for narrow slots and tight places

#### **Accuracy and Long-Life Features**

- · Rigid steel frames
- Extremely hard and stable one-piece spindle (the heart of our accuracy)
- · Micro-lapped measuring face
- Quick and easy adjustment

### 207 & 208 Stainless Steel Can Seam Micrometers

Starrett Can Seam Micrometers are made of stainless steel and designed to measure the thickness and depth of can seams.

The 207 micrometer is used to measure the seam at outside bottom edge of dome on top of aerosol cans. The 208 micrometer is used to measure thickness of seam at top and bottom of flat-topped cans. 208D is used to measure thickness and depth of all standard can seams.

#### **Readability Features**

- Satin finish stainless steel no glare rust and stain resistant
- Advanced sleeve design with staggered lines and distinct figures for precise and easy readability
- · Quick-reading figures

#### **Ease-of-Handling Features**

 The 207 has a snub nose which permits measuring aerosol type cans

- Extremely hard and stable one-piece spindle (the heart of our accuracy)
- · Quick and easy adjustment

576 & 577 Micrometers (0-25mm Range)						
Cat. No.	EDP	Range	Graduation	Description		
576MXR	66442	0-13mm	0.01mm	Ratchet Stop, Full Finish Tapered Frame, Carbide Faced Spindle		
577MXP	66444	0-25mm		Full Finish Tapered Frame, Carbide Faces		

207 & 208 Stainless Steel Can Seam Micrometers (0-9.5mm Range)				
Cat. No. EDP Graduation Description				
207MZ	64337		Snub Nose for Aerosol Cans	
208MZ	64338	0.01mm	Without Depth Gauge	
208MDZ	63191		With Depth Gauge (5mm Range)	
208MDZ	63191		With Depth Gauge (5mm Rang	





### 220 Mul-T-Anvil Micrometer

#### 0-50mm

This tool was a new development in micrometer design and patent is held by Starrett. This micrometer will handle a wide variety of measurements impossible to obtain with regular micrometers, such as measuring the wall thickness of tubing, cylindrical walls from a hole or slot to an edge, many hard-to-reach locations, and the thickness of screw heads, shoulder lengths, etc.

A most interesting feature of this tool is that additional anvils of various shapes can be made up, and many of these anvils do not have to be hardened for that "special job".

This micrometer is furnished with 0.01mm graduations for easier and more accurate readings. The Starrett Company, with our years of experience, recommends this because the anvils on this type of tool are not backed up by a frame as in a regular micrometer and could bend slightly.

#### **Ease-of-Handling Features**

- Balanced frame and thimble design ensure easy handling, better readability
- · Ring-type knurled lock nut for quick and sure locking
- A choice of smooth friction thimble for uniform pressure or the combination ratchet and speeder for uniform pressure and guicker adjustment
- Interchangeable anvils are rigidly held in the vise type frame and quickly interchanged by a single lock screw adjustment
- Two hardened anvils furnished round anvil approximately 3mm diameter and flat anvil approximately 3mm and 1.5mm thick
- "V" Anvil for measuring thickness of screw heads and shoulder lengths available separately
- · Accommodates special anvils up to 8mm thick
- · Can be used as a height gauge by removing the vise jaw

#### **Readability Features**

- Starrett satin chrome finish no glare resists rust
- Advanced sleeve design with staggered lines and distinct figures for precise and easy readability
- · Quick-reading figures

#### **Accuracy and Long-Life Features**

- · Rigid one-piece frame of drop forged steel
- Extremely hard and stable one-piece spindle (the heart of our accuracy)
- · Micro-lapped measuring faces
- · Quick and easy adjustment
- Tool is accurate to ± 0.004mm



220 Mul-T-Anvil Micrometers With Round and Flat Anvils and Carbide Faced Spindle				
	Ratchet Stop, Lock Nut			
Range	Graduation	Cat. No.	EDP	
0-25mm	0.01mm	220MXRL-25	65050	

V-Anvil only: Order PT13017, EDP 71399 Furnished in fitted case.





### **222 Sheet Metal Micrometer**

#### 0-25mm

These micrometers reach over the edge of sheet metal and take measurements away from the edge toward the centre. Also for other gauging jobs where a deep throat micrometer is needed. Rounded anvil on 25mm size gives a point contact for more accurate gauging; flat anvil is also available. The 25mm micrometer frames have black wrinkle finish.

#### **Readability Features**

- Starrett satin chrome finish no glare resists rust
- Advanced sleeve design with staggered lines and distinct figures for precise and easy readability

#### **Ease-of-Handling Features**

- Balanced frame and thimble design ensure easy handling and better readability
- Combination ratchet and speeder for uniform pressure and quicker adjustment

#### **Accuracy and Long-Life Features**

- Rigid one-piece frame of drop forged steel, ribbed for strength and stability
- Extremely hard and stable one-piece spindle (the heart of our accuracy)
- · Micro-lapped measuring face
- · Quick and easy adjustment



222 Sheet Metal Micrometer, 150mm Throat Depth (0-25mm Range)					
Cat. No. EDP Anvil Graduation Description					
222MAXR-25	66435	Rounded	0.01mm	Ratchet Stop, Carbide Faces	

Sent with rounded anvil unless otherwise ordered. Packed one in a box without case.







# 234 End Measuring Rods with spherical ends

#### 25-600mm

These rods or "standards" are for checking and setting micrometers of 50mm capacity and larger, and are also used on machine tools for comparing gauges, checking precision measuring tools, for measuring parallel surfaces, and many other types of work.

They are made of special tool steel in rod form with ends hardened and accurately lapped to a spherical radius.

Supplied with insulated handles to minimize expansion by heat when held in the hand. 25-150mm sizes are 6.3mm diameter; 175-275mm sizes, 9.5mm diameter; 300mm size is 11mm diameter.

NOTE: These standards are used for all micrometers furnished with standards. Larger sizes available on special order.

### **263 Micrometer Heads**

#### 0-25mm

- · Reading surfaces satin-finished for easy readability
- · No-glare, satin chrome finish
- Available with reverse reading, if needed
- · Ring-type knurled lock nut for quick and sure locking
- Choice of smooth friction thimble for uniform pressure, combination ratchet and speeder for uniform pressure and quicker adjustment, or a plain micrometer head that depends on your own "feel"
- Spindle face available plain or with carbide
- Furnished with 12.7mm diameter clamping surface, but also available with 9.5mm clamping diameter on special order

234 End Measuring Rods						
	Cat. No.	EDP				
25mm	234MA-25	50970				
50mm	234MA-50	50972				
75mm	234MA-75	50974				
100mm	234MA-100	50976				
125mm	234MA-125	50978				
150mm	234MA-150	50980				
175mm	234MA-175	50982				
200mm	234MA-200	50984				
225mm	234MA-225	50986				
250mm	234MA-250	50988				
275mm	234MA-275	50990				
300mm	234MA-300	50992				

263 Micrometer Heads							
Range	Graduation	Cat. No.	EDP	Description			
0-25mm 0.001mm 0.001mm		263MP*	51275	Plain			
	0.01mm	263ML*	51276	Lock Nut			
		263MRL*	51257	Ratchet Stop, Lock Nut			
	0.001mm	V263MRL*	55962	Ratchet Stop, Lock Nut			

 $<sup>^{\</sup>star}~$  Specify clamping diameter 12 or 12.7mm. 12.7mm sent unless otherwise ordered.



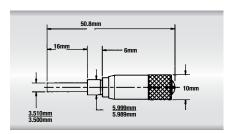




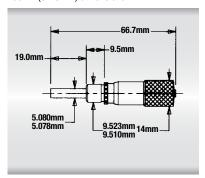
### **460 Micrometer Heads**

#### 0-13mm

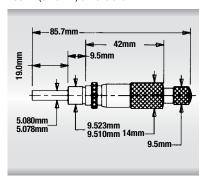
Plain micrometer heads with no lock nut or ratchet.



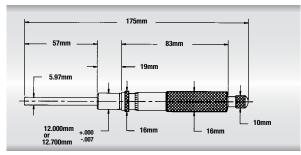
460MB (0-13mm) dimensions



463MP (0-13mm) dimensions



463MRL (0-13mm) dimensions



63MRL (0-50mm) dimensions



#### 463MRL

### **463 Micrometer Heads**

#### 0-13mm

The 463 is made from rust-resistant stainless steel. The reading surfaces are satin finished stainless steel for easy readability. Heads are available with the features below:

- Either combination ratchet and speeder for uniform pressure and quicker adjustment, or plain micrometer heads that depend on your own feel
- Ring-type lock nut for quick and sure locking at any setting
- · Reverse reading, if needed
- · Plain or carbide spindle faces



63MRL

### **63 Long Range Micrometer Heads**

#### 0-50mm

When long spindle travel is required, the 63 micrometer heads provide a range that will handle most applications, such as in electronic equipment, machine tools, special gauges, tooling, etc.

460 Micrometer Heads						
Range	Graduation	Cat. No.	EDP	Description		
0-13mm	0.01mm	460MB	64447	Plain		
463 Micrometer Heads						
	0.01	463MP	52444	Plain		
0-13mm	0.01mm	463MRL	52452	Ratchet Stop, Lock Nut		
63 Micrometer Heads						
0-50mm	0.01mm	63MRL*	55939	Ratchet Stop, Lock Nut		

<sup>\*</sup> Specify clamping diameter 12mm or 12.7mm. 12.7mm sent unless otherwise ordered.







# 762 Electronic Micrometer Heads with rotating or non-rotating spindles (with output)

0-50mm / 0-2"

#### **Readability Features**

- · Large digital readout is easy to read, reducing errors
- · Attractive black wrinkle finish on frame
- Starrett no-glare satin chrome finish on thimble and sleeve

#### **Ease-of-Handling Features**

- · Ring-type knurled lock nut
- Smooth friction thimble for uniform pressure on regular heads and combination ratchet and speeder on non-rotating heads

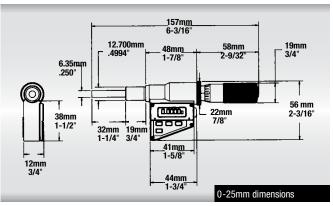
#### **Accuracy and Long-Life Features**

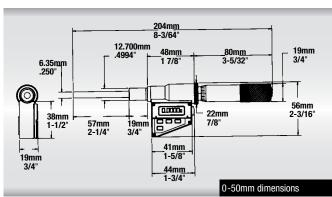
- Extremely hard and stable one-piece spindle (the heart of our accuracy)
- · Micro-lapped carbide face
- One 3-volt battery furnished for over a year of normal usage
- Auto OFF after 30 minutes of non use

#### **Full-Function Action Features**

- Millimetre/Inch conversion
- · Turn on in millimetre mode after battery installation
- · Measurement HOLD button
- Ability to zero tool at any position
- Ability to retain and return to the true zero reading of the micrometer
- PRESET button to install any reading at any position
- · RS232 data output port

	762 Micrometer Specifications				
	Millimetre	Inch			
Resolution	0.001mm	.00005"			
Accuracy	±0.003mm per 25mm	±.0001" per Inch			





762 Electronic Micrometer Heads with Standard Millimetre Graduations on Shell and Thimble						
Range	Description**	Cat. No.	EDP			
0-25mm/0-1"	Friction Thimble, Lock Nut and	762MEXFL-25	66077			
0-50mm/0-2"	Carbide Face	762MEXFL-50	66137			
Cable Information for 762M Electronic Micrometer Heads						
Computer Interfac	e Cable Complete to PC (RS232C)	PT61963*	66636			
Adaptor from PT2	2938 Cable to PC (RS232C)	PT61768*	66454			
Shielded Cable to PT61768 Adaptor	761/772 Starrett Modules and	PT22938*	64059			

<sup>\*</sup> Not Stocked

<sup>\*\* 12.7</sup>mm clamping diameter sent unless otherwise specified.





### 440 & 445 Depth Micrometers

#### 0-225mm

- Measure depths of holes, slots, shoulders and projections to 0.01mm
- 440 gauges furnished with a 63.5mm base and 3.2mm diameter measuring rods
- 445 gauges furnished with choices of 75mm, 100mm, and 150mm bases and have 4mm diameter measuring rods
- Combination ratchet and speeder for uniform pressure and quicker adjustment
- · Ring-type lock nut for quick and sure locking
- · With ratchet stop and lock nut in case

# 449 Micrometer Depth Gauges with non-rotating blades

#### 0-150mm

By holding the base in one hand, the 1.2mm thick x 3.2mm wide blade can be turned with the fingers and positioned at any angle relative to the base. In operation, blade does not turn, but moves perpendicularly only, permitting depth measurement of narrow shoulders without the blade rolling off. This is also ideal for slots and recesses as narrow as 1.2mm. Furnished with a 63mm or 100mm base.

Also available with 3 rods for measuring 0-75mm, or 6 rods for measuring 0-150mm in 0.01mm increments.

This tool comes with the combination ratchet and speeder for uniform pressure and quicker adjustment.



Range	Base	Rods	Rod Dia.	Cat. No.	EDP
0-75mm		3		440MZ-75RL	52116
0-150mm	63.5mm	6	3.2mm	440MZ-150RL	52120
0-225mm		9		440MZ-225RL	52124
0-75mm		3		445MBZ-75RL	52221
0-150mm	100mm	6	4mm	445MBZ-150RL	52225
0-225mm		9	9	445MBZ-225RL	52229
449 Micro	meter Depth (	auges (	0.01mm Gra	duation)	
0-75mm	63.5mm	3		449MAZ-75R	56636
0-150mm	63.5mm	6	1.2 x	449MAZ-150R	56637
0-75mm	100mm	3	3.2mm	449MBZ-75R	56638
0-150mm	100mm	6		449MBZ-150R	56639







# 749 Electronic Micrometer Depth Gauge (with output)

#### 0-150mm

The Starrett 749 electronic depth micrometer has a wide range for measuring the depth of most holes, slots, shoulders and projections.

#### **Readability Features**

- · Large high-contrast LCD digital readout
- Resolution: 0.001mm
- · Millimetre graduations standard
- · No-glare black wrinkle finish frame
- · No-glare satin chrome finish on thimble and sleeve

#### **Ease-of-Handling Features**

- · Ring-type knurled lock nut
- · Combination ratchet and speeder

- Ground and lapped one-piece spindle
- Base length 100mm; rod diameter 4mm
- One 3-volt battery capable of over one year's normal usage
- · Automatic OFF after 30 minutes of nonuse
- Full-Function Action Features
- Instant millimetre/inch conversion
- · Turns on in millimetre mode after battery installation
- Measurement HOLD button
- Ability to zero at any position and retain and return to true zero reading
- PRESET button to install any reading at any position
- · Ability to install minimum and maximum limits
- · RS232 data output port





749 Electronic Micrometer Depth Gauges, Standard Millimetre Graduations on Shell and Thimble				
Cat. No.	EDP	Description		
749MEBZ-150	66124	0-150mm Range, with Case		
Cable Information for 749	Cable Information for 749 Electronic Micrometer Depth Gauges			
Part No.	EDP	Description		
PT61963*	66636	Computer Interface Cable Complete to PC (RS232C)		
PT61768*	66454	Adaptor from PT22938 Cable to PC (RS232C)		
PT22938*	64059	Shielded Cable to 761/772 Starrett Modules and PT61768 Adaptor		

<sup>\*</sup> Not Stocked





### 124 Solid-Rod Inside Micrometer Sets

#### 50-800mm

These are the most popular inside micrometers because of their lightness, ease of use, and range. They are very useful for measuring inside diameters of cylinders and rings, measuring parallel surfaces, etc.

The desired range is obtained by assembling rods and spacing collars to the micrometer head. Measuring rods are provided with a shoulder that is set accurately in the micrometer head and locked in position. When assembling rods to the A and B heads, the reading line on the micrometer head should be lined up with the marking on each rod (except 50-75mm rods).

Rod diameters are approximately 6mm on the A and B sizes, and approximately 8.5mm on the C size. Each rod has individual length adjustment for the anvil by means of the supplied special wrenches.

- Measuring rods are solid and assembled on one side of the micrometer head
- · Insulated rods marked with length
- Hardened and ground anvils on rods, adjustable for length.
   Head anvil is hardened and ground
- A convenient handle (length 165mm) is available to provide reach for use in deep holes. Handle screws into the micrometer head in place of the dummy screw, which is opposite a rod lock screw



124 Solid-Rod Inside Micrometer Sets (0.01mm Graduation)						
				With Case		
Range	Screw Movement	Measuring Rods	Spacing Collars	Cat. No.	EDP	
50-200mm	13mm	6	One 12mm	124MAZ	56141	
50-300mm	13mm	10	One 12mm	124MBZ	56142	
200-800mm	25mm	4	One 25mm Two 50mm	124MCZ	56143	





823MAZ 40-200mm set with tool, rods, handle and wrenches



823M Tubular Inside Micrometer Head



823MEZ 100-1000mm set with tool, rods, handle and wrenches




### 823 Tubular Inside Micrometer Sets

#### 40-1000mm

The Starrett 823 micrometers are highly useful tools for internal linear measurements such as measuring cylinders, rings, setting calipers, comparing gauges and measuring parallel surfaces.

The extension rods are made of steel tubing, light in weight, yet extremely rigid. Rods are approximately 9.5mm diameter to meet the requirements of mechanics who prefer this larger diameter. By removing the hardened and ground anvil ends (end caps) of the micrometer head, the rods may be attached to either or both ends of the micrometer as preferred. Each rod may be individually adjusted for wear by the hardened and ground anvil at the end.

- Tubular measuring rods are lightweight, yet extremely rigid.
   Rods are insulated, with the exception of 13mm and 25mm sizes
- · Each rod is marked with length
- · Hardened and ground anvils on rods are adjustable for length
- · Head anvil is hardened and ground
- Interchangeable anvils on both 13mm and 25mm heads
- · Lock nut furnished on 25mm heads
- 140mm long, convenient handle furnished on A, B, F micrometers may be clamped where it will provide correct balance and reach



823 Tubular Inside Micrometer Sets (0.01mm Graduation)						
Range	Movement of Screw	Description	Cat. No.	EDP		
40-200mm	10	With 6 Rods and Handle	823MAZ	53051		
40-300mm	13mm	With 8 Rods and Handle	823MBZ	53053		
100-1000mm	25mm	With 10 Rods	823MEZ	53057		

Each set furnished in attractive, protective case with assembly instructions for various measurements.





# Slide Calipers







### **798 Electronic Calipers**

#### 0-300mm

- Large, easy to read LCD, 7.874mm/.310" character height
- IP67\* protection
- · Induction type linear encoder system
- 798B Calipers include electronic data output Patented noncontact RS-232
- · Heavy-duty bar and slide, 3.5mm thick
- Hardened stainless steel measuring surfaces for long life
- Fine adjustment
- · Slide lock
- Linear accuracy meets DIN862
- 0.010mm/.0005" resolution
- CR2032 3V battery (> 1 year battery life under normal use)
- mm/Inch conversion
- · Zero at any position
- · Automatic shutoff of the display after 30 minutes of non-use
- Reactivation of display with movement of slide with no loss of position

#### According to IEC60529, IP67 stands for:

The first number "6" identifies protection against ingress of dust

 The second number "7" identifies protection against submersion in water under standardised conditions of pressure for 30 minutes.








798 Electronic Calipers				
Range	Description	Cat. No.	EDP	
150mm	Caliper with Output in Fitted Plastic Case	798B-6/150	12521	
	Caliper without Output in Fitted Plastic Case	798A-6/150	20798	
200mm	Caliper with Output in Fitted Plastic Case	798B-8/200	12523	
	Caliper without Output in Fitted Plastic Case	798A-8/200	20799	
200mm	Caliper with Output in Fitted Plastic Case	798B-12/300	12525	
300mm	Caliper without Output in Fitted Plastic Case	798A-12/300	20800	
Accessories,	<b>Cables and Case Information for 798 Electronic Calipers</b>			
Description		Cat. No.	EDP	
Centre Distance Attachment		PT26151*	64440	
Depth Attachment		PT22431*	64640	
Non-contact (	Computer Interface Cable to PC (USB) with Driver CD	PT63329*	12732	
Replacement	PT63329-1*	12733		

<sup>\*</sup> Not Stocked









# 799 Electronic Calipers

#### 0-1000mm / 0-40"

Starrett's 799 Electronic Calipers are light, comfortable, easy-to-use, and constructed with features that have made Starrett slide calipers the machinist's first choice for many years.

The 799 offers a slim, streamlined profile, a large, clear, easy-to-read LCD display, long battery life, and function buttons for zero and mm/inch.

799 calipers are available in 150, 200, and 300mm sizes and the newly available extended range 600mm and 1000mm. All sizes furnished in a fitted, protective case.

#### Features (all sizes)

- Lightweight, ergonomic design
- Millimetre/inch conversion reads 0.01mm or .0005"
- Easy access to the single, long-life battery
- Last measuring position retained when shut off
- Hardened stainless steel body for long life
- · Fine adjustment thumb wheel
- Lock screw to hold the slide in position
- Resolution is 0.01mm / .0005"
- · Zero at any position

#### 150, 200 & 300mm Calipers Only


- Large easy-to-read LCD, 8mm/.32" high characters
- Automatic shut-off after 5 minutes of nonuse
- Linear accuracy meets DIN862
- · Integrated depth rod

#### 600 & 1000mm Calipers

- · Preset and hold feature
- . Minimum and maximum limits set
- I.D. jaw dimension is 20.32mm/0.800"
- LCD characters are 12.7mm/.50" high
- Auto shut-off after 30 minutes of non-use











### **125 Vernier Calipers**

#### 0-300mm / 0-12"

- High quality, basic vernier caliper that offers metric and metric / imperial measurement
- · Lock screw for sliding jaw
- · Hardened stainless steel depth rod
- Sharp, black graduations on the satin finished bar



125 Vernier Calipers					
Range	Graduations	Cat. No.	EDP		
0-150mm	0.02mm	125MA-150	61880		
0-150mm / 0-6"	0.02mm/0.001"	125MEA-6/150	61660		
0-150mm	0.05mm	125MB-150	61881		
0-200mm	0.02mm	125MA-200	61884		
0-200mm / 0-8"	0.02mm/0.001"	125MEA-8/200	61882		
0-200mm	0.05mm	125MB-200	61885		
0-300mm	0.02mm	125MA-300	61888		
0-300mm / 0-12"	0.02mm/0.001"	125MEA-12/300	61886		
0-300mm	0.05mm	125MB-300	61889		



### 1201 & 1202 Dial Calipers

#### 0-300mm

With the ability to provide quick, accurate measurement of O.D., I.D. and depth, the dial caliper is the most versatile precision hand tool on the market.

1202 Dial Calipers are based on the caliper that has been the first choice of metal working professionals for decades. 1202 Dial Calipers are available in 150, 200 and 300mm versions.

Includes fitted case.

#### **Readability Features**

- Sharp, clear dial graduations of 0.025mm with 2.54mm per revolution
- Sharp, black graduations on the satin finished bar, every 2.54mm

#### **Ease-of-Handling Features**

- Knife-edge contacts
- · Thumb-operated fine adjustment roll
- · Adjustable bezel
- · Lock screws for sliding jaw and dial bezel
- · Covered rack depth rod (150 and 200mm models)

- Hardened stainless steel bar, measuring surfaces, rack, gears and depth rod
- · Positive, spring-loaded double pinion anti-backlash control

1201 Dial Calipers					
Range	Graduations	Cat. No.	EDP		
0-150mm	0.01mm	1201M-150	66962		
0-200mm	0.01111111	1201M-200	66976		
1202 Dial Calipers					
0-150mm		1202M-150	66963		
0-200mm	0.02mm	1202M-200	66977		
0-300mm		1202M-300	66978		









### 3753 Electronic **Depth Gauges**

0-300mm / 0-12"

The Starrett 3753 Electronic Depth Gauge is light and easy to use for depth measurements within its range.

#### **Readability Features**

• Clear, easily-read numbers, properly sized for the tool

#### **Design Features for Accuracy and Long Life**

- Linear accuracy: ±0.03mm / ±.001"
- Resolution: 0.01mm / .0005"
- · Exclusive Starrett designed microprocessor chip
- · Hardened stainless steel body and slide for long life
- · Fine adjustment thumb roll for precision measurements
- · Lock to hold the slide in position



- Hardened base is 99mm / 3-15/16" long, but optional base extensions of 175 and 300mm / 7" and 12" are available. Spacing between holes is 70mm / 2-3/4".
- A hook attachment is furnished with the gauge, making it possible to take readings from the edge of a workpiece to edges of slots, grooves, shoulders, and other I.D. length dimensioning. The removable hook has the screw permanently attached to prevent loss.

#### **Action Features with Five Control Buttons**

- Inch/millimetre conversion
- · Zero at any position
- · Hold readout at any position
- Manual ON/OFF plus a built in nonuse



3753 Electronic Depth Gauges				
Cat. No.	EDP	Description		
3753A-6/150	12258	150mm/0-6" Range, Depth Gauge in Case		
3753A-8/200	12259	200mm/0-8" Range, Depth Gauge in Case		
3753A-12/300	12260	300mm/0-12" Range, Depth Gauge in Case		
Accessories for 3753 Electronic Depth Gauges				
3648-180	12261	180mm Base Extension		
3648-260	12262	260mm Base Extension		
3648-320	12263	320mm Base Extension		
PT99492*	65650	Two 3-Volt Batteries, CR2032		

<sup>\*</sup> Not Stocked





### **3751 Electronic Height Gauge**

### (without output)

#### 150mm / 0-6"

This height gauge is light, portable and easy to use for vertical measurements within its range.

### **Readability Features**

• Easy-to-read LCD 8mm / .32" high characters

### **Accuracy and Long Life Design Features**

- · Hardened, stainless steel bar for long life
- Fine adjustment thumb roll for precision measurements
- Rounded nose scriber cuts clean, sharp lines with smoothness and less pressure
- · Lock to hold the slide in position
- Hardened, ground, and lapped base with finger grooves provides ease of movement
- Easy access to single long-life battery, 3-volt CR2032
- Vertical bar is back from the edge of the nose for better stability
- Scriber can reference zero from the bottom of the base to get the full 150mm / 6" usable range
- Linear Accuracy: ± 0.02mm / ±.001"
- Resolution: 0.01mm / .0005"

### **Action Features with Three Control Buttons**

- Millimetre/inch conversion
- Zero at any position
- Manual ON/OFF plus a built in automatic OFF after 5 minutes of nonuse



3751 Electronic Height Gauge					
Cat. No.	EDP	Description			
3751AZ-6/150	12221	Height Gauge, in Case			
Accessories and Cables for 3751 Electronic Height Gauge					
PT99492*	65650	One 3-Volt Batteries, CR2032v			
947*	56756	Wood Case Only			

<sup>\*</sup> Not Stocked



### 3752 Electronic Height Gauges

The 3752 Electronic Height Gauge is a full featured, versatile and economic solution for most height measurement applications.

All measuring information from these tools can be entered directly into Starrett Data Collection Systems for analysis, data collection and hard copy documentation. They are available in 0-300mm / 0-12" and 0-600mm / 0-24" ranges.

### **Readability and Control Features**

- Clear bar graduations in 5mm and .100" increments
- Large 9.65mm / .380", easy-to-read LCD display reads to 0.01mm / .0005"
- · Instant millimetre/inch conversion
- · Carrier and scriber designed to read from zero
- "Hold" control feature retains a reading at any position
- Plus or minus indication allows reading in proper direction
- · Ability to set zero at any position
- Manual on/off plus a built-in automatic off after 30 minutes of nonuse

#### **Full Function Action Features**


- · Large positive action keypad
- Ability to retain and return to the true zero reading of the height gauge
- · PRESET button to install any reading at any position
- · Ability to install minimum and maximum limits
- RS232 data output port

### **Battery Life**

 1-1/2+ years battery life. Two 3-volt batteries furnished (CR2450)







Simple yet powerful gauge controls Starrett 3.7525 On/Off Button (auto off after 30 minutes of nonuse) In/mm LIMITS ON/OFF ± Button SHIFT Toggles polarity or direction change ZERO/ABS HOLD PRESET **Hold Button** retains current reading at any position

Primary: mm/in Toggles metric or inch readout

Secondary: LIMITS min/max tolerance specifications at any position

Shift Set Button
Toggles between
Primary & Secondary
Functions

Primary: ZERO/ABS
Toggles Zero at current
position or absolute
Secondary:

PRESET Button install any reading at any position



3752 Electronic Height Gauges						
Range	Description	Cat. No.	EDP			
0-300mm/0-12"	Height Cougo without Coop	3752-12/300	68815			
0-600mm/0-24"	Height Gauge without Case	3752-24/600	68816			
Cables Accessories Cases for 3752 Flectronic Height Gauges						

Cables, Accessories, Cases for 3752 Electronic Height Gauges				
Description	Cat. No.	EDP		
Shielded Cable to Starrett 761/772 Series Modules, PT61768 Adaptor	PT22938*	64059		
Interface Adaptor for Starrett Tools to PC	PT61768*	66454		

\* Not Stocked

Specifications for 3752 Electronic Height Gauges				
Resolution	0.01mm / .0005"			
Graduations	5mm / .100"			
Overall	.04mm / $\pm$ .0015" 0-450mm / 0-18" Accuracy .05mm / $\pm$ .002" 450-600mm / 18-24"			
Battery Life	Over 1-1/2 Years Average Use			





### 2000 Altissimo® Electronic Height Gauge

#### 0-24" / 600mm

Altissimo® Electronic Height Gauges are innovative, easy-to-use, and loaded with Starrett-exclusive functions for easy-to-program measuring routines that run smoothly and reliably.

- A unique, ergonomically shaped base, hardened and ground, that fits your grip just right to easily move the gauge and press the hot key
- Hot key allows you to select measuring results on the fly
- 0-24" Measuring Range
- Smart probe that can measure I.D. or 0.D. without attachments
- · Electronically adjusted probe force
- Large, easy-to-read interactive LCD with unique scanning metre for monitoring probe position
- Electronically adjustable beeper volume
- Bold screen icons indicate the current routine
- Three electronically adjustable resolutions
- Retains the last calibrated diameter of the measuring probe, even after the gauge is shut down
- Dynamic bi-directional probing with point and scan modes

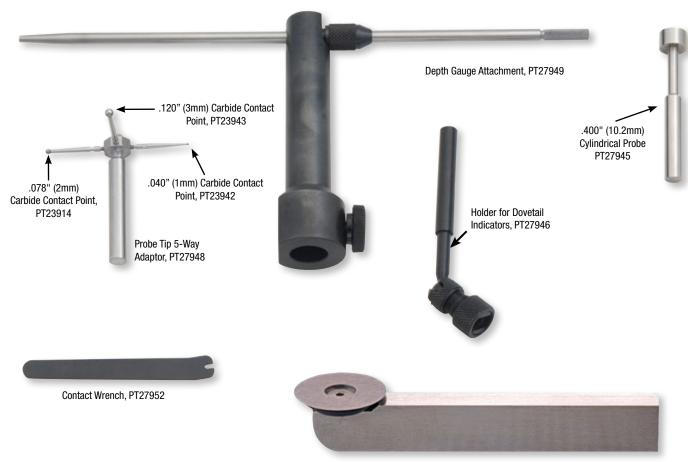
- Easy operation with speed wheel, which also has fine-adjust feature
- · Locking mechanism for scribing
- Five measurement modes: (ID/OD, Centre, TIR, Max/Min, Continuous Display)
- Instant inch/millimetre conversion
- · Two selectable Datums and Preset
- Auto Power Off after two hours with retention of probe calibration
- Automatic calculation of eight measurement routines:
  - Centre
  - Diameter
  - Height
  - Max
  - Min
  - TIR
  - Distance to last feature
  - Distance between last two points
- Rechargeable NiMH batteries with 100 hours of continuous life
- Seven setup functions:
  - Probe Calibration (2)
  - Beeper Volume
  - Display Resolution
  - Probe Force Adjustment
  - Printer On/Off
  - Force Calibration
- Optional probe kit features a variety of probes for many applications
- Gauges include carbide probe, probe holder and probe calibration block
- RS232 data output port
- Starrett capacitive measurement system ensures the accuracy and reliability you expect
- Excellent value loaded with features and competitively priced



Specifications:	
Measuring Range	600mm/24" (Extendible to 30"/750mm by rotating the probe holder 180°)
Resolution	.002mm/.01mm/.02mm (.0001"/.0005"/.001")
Accuracy	±.008mm (±.0003")
Repeatability	±.002mm (±.0002")
Power Source	NiMH Rechargeable Batteries (120V AC/60Hz Charger/Adaptor included). Operation time: 100+ hours, Recharging time: 10 hours
Included	4.8mm (.1875") Dia. Carbide Probe, Probe Holder
Accessories	AC Charger/Adaptor, Probe Calibration Block
Dimensions	Length 279mm (11"), Width 197mm (7-3/4"), Height 927mm (36-1/2")
Weight	18 kg (40 lb)
Perpendicularity	0.010mm (.0004")







Ontional	Circular	Carbide	Scriber.	PT27950
Optional	Ull Gulai	Carbiuc	JULIDEI,	1 12/330

Altissimo® Electronic Height Gauges with Standard Components		
Description	Cat. No.	EDP
Height Gauge	2000-24*	67008
Carbide Probe 4.8mm (.1875") Dia. (Standard)	PT27937*	67009
Probe Holder (Standard)	PT27940*	67010
Probe Calibration Block (Standard)	PT27944*	67011
Accessories for Altissimo® Electronic		
Accessory Set Includes:	S2000AZ*	66997
Probe Tip, 5-Way Adaptor	PT27948*	67012
1mm (.040") Carbide Contact Point	PT23942*	65255
2mm (.078") Carbide Contact Point	PT23914*	64222
3mm (.120") Carbide Contact Point	PT23943*	65256
Contact Wrench	PT27952*	67013
10.2mm (.400") Cylindrical Probe	PT27945*	67014
Circular Carbide Scriber	PT27950*	67015
Depth Gauge Attachment	PT27949*	67016
Holder for Dovetail Indicators	PT27946*	67017
Replacement Battery Pack, NiMH 6V	PT62011*	67018
Power Supply Charger for United Kingdom Configuration	PT62130*	67003
Power Supply Charger for European Configuration	PT62131*	67004
Shielded Cable to Starrett 761/772 Series Starrett Modules and PT61768 Adaptor	PT62103*	67019

<sup>\*</sup> Not Stocked

### 3259 Dial & Digital Height Gauges

### **Accurate, Easy & Economical**

Starrett 3259 Height Gauges combine a large dial indicator with two dual direction mechanical digital counters that register travel in both directions.

Zero can be set anywhere within the range of travel.

### **Features & Specifications**

- Large knob for coarse and fine adjustment
- · Dual stainless steel beams
- Zero/reset button located on the digital counter
- · Carbide tipped scriber and clamp
- · Locking lever
- · Hardened and ground base lapped for flatness
- Accuracies:

0-200mm: ±0.025mm >200-300mm: ±0.04mm >300-600mm: ±0.05mm



3259 Dial & Digital Height Gauges & Accessory						
Description	Range	Cat. No.	EDP			
Dial Height Gauge	0-300mm	3259M-300	12570			
w/directional digital counters	0-600mm	3259M-600	12580			
Holder for indicator attachments	3259-AC	69909				





### Hole and Slot Gauges





### **Small Hole Gauges**

3.2-12.7mm

829 small hole gauges are full-ball gauges used for general work.

831 small hole gauges have a half-ball gauging surface with a flat bottom. This permits use in even the most shallow holes, slots, and recesses.









Features:

- · Hardened-ball measuring surface with two-point contact
- Radius on each gauge is less than the minimum diameter to be measured, which provides the two-point contact necessary for maximum accuracy
- Smooth, sensitive adjustment for better feel, giving more accurate measurements
- The adjustment of the gauge beyond maximum range is restricted by a safety stop that prevents breakage

Accurate measurements are obtained by slightly "rocking" these gauges in the hole to be measured. This will guarantee contact at the true diameter. The final size is then obtained by measuring over the ball contacts with a micrometer.



829 Small Hole Gauge Set		
Description	Cat. No.	EDP
Set of 4 in Case: 829A: 3.2-5.1mm, 75mm long 829B: 5.1-7.6mm, 80mm long 829C: 7.6-10.2mm, 85mm long 829D: 10.2-12.7mm, 90mm long	S829EZ	53074
831 Small Hole Gauge Set		
Set of 4 in Case: 831A: 3.2-5.1mm, 70mm long 831B: 5.1-7.6mm, 80mm long 831C: 7.6-10.2mm, 85mm long 831D: 10.2-12.7mm, 90mm long	S831EZ	53087



# 579 self-centering telescoping gauges with two telescoping arms

### 8-150mm

- Two telescoping contacts
- Handles are rigidly attached to the contact plungers and are automatically self-centreing
- Constant spring tension gives uniform contact pressure
- Both plungers are easily locked at any desired setting





579 Telescoping Gauge Sets		
Description	Cat. No.	EDP
Set of 4 in Case: 579A: 8-13mm, 60mm long 579B: 13-19mm, 60mm long 579C: 19-32mm, 60mm long 579D: 32-54mm, 60mm long	S579GZ	52616
Set of 6 in Case: 579A: 8-13mm, 60mm long 579B: 13-19mm, 60mm long 579C: 19-32mm, 60mm long 579D: 32-54mm, 60mm long 579E: 54-89mm, 60mm long 579F: 89-150mm, 82mm long	S579HZ	52617





### 3089 Dial Bore Gauges

Starrett 3089 Dial Bore Gauges offer precision, a full compliment of features and excellent value.

- Non-slip insulating grip
- Carbide contacts for extended wear
- Aluminum case with gauge and accessory cutouts
- Gauge chart for quick and easy anvil selection
- 2-point contact
- 0.01mm graduations








3089 Dial Bore Gauges						
Range	Probe Depth	Contacts	Spacers	Extension	Cat. No.	EDP
6-10mm	40mm	8	-	-	3089M-181-10J	12199
10-18mm	100mm	9	0.5	-	3089M-181-18J	12200
18-35mm	125mm	9	0.5 & 1mm	-	3089M-181-35J	12201
35-50mm	150mm	4	0.5, 1, 2 & 3mm	-	3089M-181-50J	12202
50-160mm	150mm	12	0.5, 1, 2, 3 & 6mm	-	3089M-181-160J	12203
160-250mm	400mm	5	-	55mm	3089M-181-250J	12204
250-450mm	400mm	5	0.5, 1, 2, 3 & 6mm	50 & 100mm	3089M-181-450J	12205
18-160mm	125-150mm	9, 4, 12	-	50mm	S3089MZ-181-160J	13015





# Dial and Electronic Indicators Gauges







### AGD Group 2 2900 Electronic Indicators

### **Innovative, Full Featured & Tough**

2900 Electronic Indicators are available in a choice of configurations to meet a range of requirements. Innovative True Absolute Sensor Technology minimizes the chance of data loss for exceptional reliability. Built with IP67 protection and customary Starrett quality, they maintain their reliability in hostile shop environments.

- True Absolute Sensor Technology remembers position and zero set point even during battery replacement.
   Cannot be "over-sped" into failure.
- Intuitive design and layout easy to learn and use
- · Positive, tactile-feel button activation
- IP67 protection against dirt, dust water and coolant to withstand hostile shop environments
- · Long battery life
- · External power supply not required
- CE compliant
- · Data output on all models
- Choice of Basic, Standard and Advanced feature levels
- One micron resolution available
- · Selectable resolution models available
- Variable ratio measurement systems available



Features by Model	3-Button Basic	6-Button Standard	6-Button Advanced
Origin Set, Zero Set	х	х	Х
Counting Direction Switching (+/-)	х	х	Х
Power ON/OFF	х	х	Х
Inch/mm conversion (n/a Metric only)	х	х	Х
Data Output	х	х	Х
Limit Set		х	Х
Value Preset		х	Х
Reading Hold		х	Х
Selectable Resolutions (as indicated)		х	Х
Feature Lock		х	Х
Max/Min/Runout Value Holding			Х

2900 Electronic Indicators & Accessories				
Description	Resolution	Range	Cat. No.	EDP
3-button Basic Metric indicator	.001mm	12mm	2900-1M	09986
6-button Standard Metric indicator with Selectable Resolution	.01mm /.001mm	12mm	2900-4M	09988
6-button Advanced Metric indicator with Selectable Resolution	.01mm /.001mm	12mm	2900-6M	09990
Two CR2032 batteries			PT99492	65650





### AGD Group 2 3600 Electronic Indicators

### Ranges up to 12.7mm

3600 Electronic Indicators have simple, powerful, easy-to-use functions, all at an attractive price. Versions are available for inch/metric and metric only.

- Large, easy-to-read LCD
- Range: 12.7mm / .500"
- Resolution: .01mm / .0005"
- Power On / Off button
- Reverse travel (± control indicates direction)
- · Zero setting at any position
- · Long battery life
- · 8mm diameter stem
- M2.5 X .45 thread
- Lug-on-centre back with additional flat back
- · Dust cap
- · Plastic storage case with clear cover



3600 Indicator			
Range	Resolution	Cat. No.	EDP
12.7mm	0.01mm	3600M-5	68918









### **3025 & 3081 Dial Indicators**

- · Tolerance hands and bezel lock
- · Long life jewel bearings
- · Lug-on-centre back

### **3808 & 3809 Dial Indicators**

- · Precision gear-driven design
- Reversible contact point direction
- Multiple dovetail locations
- Include dovetail clamps for 4mm & 9.5mm post



Dovetail Clamp with 4mm Post



Dovetail Clamp with 9.5mm Post

 Additional accessories included with 3808MAC & 38009MAC indicators:



Swivel Post Snug with Dovetail Indicator Clamp



1mm Ball Contact

2mm Ball Contact



Contact Point Wrench

Tool Post Holder

3025 & 3081 Dial Indicators								
Cat No.	EDP	Range	Grad.	Dial Reading				
3025-257J	66601	1mm	0.001mm	0-200				
3025-481	61961	10mm	0.01mm	0-100				
3025-481/5	66296	5mm	0.01mm	0-100				
3025-681	12314	20mm	0.01mm	0-100				
3081-481/5	66504	5mm	0.01mm	0-100				

3808 & 3809 Dial Indicators								
Cat No.	EDP	Range	Grad.	<b>Dial Reading</b>				
3808MA	12332	0.2mm	0.002mm	0-100-0				
3808MAC*	12304	0.2mm	0.002mm	0-100-0				
3809MA	12334	0.8mm	0.01mm	0-40-0				
3809MAC*	12307	0.8mm	0.01mm	0-40-0				

<sup>\*</sup> Includes two additional contacts and wrench, swivel post snug with dovetail indicator clamp, and tool post holder.







### 196M Universal Back Plunger Dial Indicators

#### 5mm

- Accurate and reliable
- · Simple to operate
- · Rugged, with few moving parts
- · Smooth in operation
- 0.02mm graduations
- 6.3mm shank diameter

For full use, the operator first chooses the proper contact from the three hardened contact points that come with each model. The contact should then be brought against the work with enough pressure to give the hand one full turn. Set the hand at zero by rotating the dial with the knurled bezel. This provides one full rotation of the hand both to the right and left of zero, showing a rise or drop in the work and the amount of that variation.



Contact Points and Adaptors Only for 196 Universal Back Plunger Dial Indicators								
Description Cat./Part No. EDP								
Adaptor**	196R*	50711						
Adaptor (Metric Threads)	196MR*	67457						
	PT05471*	70617						
Hardened Steel Contact Point	PT05472*	70618						
	PT05473*	70619						

<sup>\*</sup> Not Stocked

<sup>\*\*</sup> For Contact Points with #4-48 Thread, see AGD Contact Listings.

196 Universal Back Plunger Dial Indicators (6.3mm Shank Diameter)							
Grad.	Range	Dial Reading	Description	Cat No.	EDP		
		0-100	Indicator with 3 Contact Points, Adaptor, 4 Attachments*** in Case	196MA1Z	65251		
0.02mm	Emm	Yellow Dial Face	Indicator with 3 Contact Points and Adaptor Only	196MB1	65252		
0.0211111	5mm	0-50-0	Indicator with 3 Contact Points, Adaptor 196R, 4 Attachments*** in Case	196MA5Z	65253		
Yellow Dial Fa	Yellow Dial Face	Indicator with 3 Contact Points and Adaptor Only	196MB5	65254			

<sup>\*\*\*</sup>Attachments include clamp, tool post holder, snug and hole attachment.





### 653 Dial Gauge Stands

### with Cast iron base

These bench-type comparator stands are ruggedly built for in-process and final inspection work.

The dial indicator can be adjusted vertically and locked in any position. A sliding ring with locking screw below the beam permits swinging the indicator to either side. The ring also acts as a safety device, preventing the beam from accidentally dropping. There is a fine adjustment on the beam for final indicator setting.

The hand lifting lever on the indicator raises the spindle and releases it to contact the work. Left hand lever furnished unless otherwise specified.

Maximum vertical capacity of 235mm and a throat depth of 125mm and a vertical indicator fine adjustment of up to 12.7mm. Post diameter is 38.1mm.

653 has a precision ground cast iron base measuring approximately 200 x 225mm.



### 660 Magnetic Base Indicator Holder

#### with triple jointed arm

The compact and versatile 660 magnetic base indicator holder has three adjustable pivots controlled by a single knob for fast, easy indicator positioning.

- Small but powerful magnetic base with 320N holding force
- Positive On/Off switch
- Base Dimensions: 30mm x 40mm x 35mm
- · Horizontal and vertical mounting positions
- Will hold any indicator with a 9.5mm stem or standard dovetail mount
- Articulating arm with powerful central locking knob, provides full 360° horizontal positioning and over 180° vertical positioning
- Maximum Horizontal Reach: 120mm; Maximum Vertical Reach: 190mm
- · Very sensitive fine-adjustment thumb screw

653 Cast Iron Dial Gauge Stand		
Graduation	Cat. No.	EDP
Gauge Stand with Cast Iron Base, without Indicator	653	55917

660 Magnetic Base Indicator Holder						
Description Cat. No. EDP						
Base Indicator Holder	660	68621				









### 661 Mini Magnetic Indicator Holder

The Starrett Mini Magnetic Tool Holder is a simple, versatile, effective and economical tool for a variety of indicator holding tasks. It has no levers or switches — simply place the holder on the measuring surface, attach the indicator and position as required.

### **Features & Specifications**

- 133N holding force
- · Base Diameter: 30mm
- Base Height: 25.4mm
- Overall Height 106mm
- Holds indicators with 9.5mm stems or standard dovetail mounts
- Fits over spindles and posts with diameter of 6.3mm, such as the Starrett 196 Dial Indicator
- · Includes an 8mm adapter

### **3657 Magnetic Indicator Holders**

- Accommodates all Starrett test, back-plunger, AGD, dial and minature-dial indicators as well as similar indicators from other manufacturers
- · Fine adjustment
- · Positive On/Off switch

66	61 Mini Magnetic Indicator Holder		
De	escription	Cat. No.	EDP
In	dicator Holder	661	68620

Cat No.	EDP	Description
3657AA	68849	Magnetic Base with attachments: Upright Base Post, Snug, Rod, Indicator Attachment
3657MTW	12696	Magnetc Base Flex O Post Indicator Holder







### 1015M Portable Dial Thickness Gauges

#### 0-25mm

After inserting work between the measuring contacts, releasing the lever will cause the spindle to contact the work, giving an accurate size reading because measuring pressure is independent of the user. Indicators have jewel bearings and continuous dials. (Models with balanced dials, other graduations and ranges are also available on special order. Electronic indicators can also be supplied.) The contact edges are radiused to prevent the work from being marred or deflected. The flat contact area measures 6.3mm in diameter and is 0.125mm thick. Special contact sizes and shapes are available by request.

### 3015MA Portable Dial Thickness Gauge

- Precision ground contacts
- · Jeweled bearings
- Ergonomic grip

Portable Dial Thickness Gauges, Millimetre Reading								
Throat Depth	Range	Graduation	Dial Reading	Dial Indicator Model No.	Cat. No.	EDP		
100mm	10mm	0.01mm	0-100	1015MA-481J	1015MA-100	67647		
66mm	10mm	0.01111111		-	3015MA	11661		





### 1175M Dial Indicator Groove Gauges

#### 9.5-150mm

This lightweight gauge is used for in-process or bench inspection of oil grooves, snap ring retainer grooves, "0" ring seat retainer grooves and similar internal recesses. It is also useful for checking bore dimensions and testing for taper, bell-mouth and out-of-roundness.

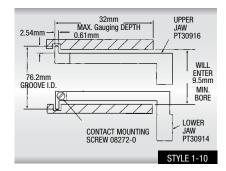
The movable, sensitive gauging contact has a 12.7mm retractable range and transfers the measurement through a linear, friction-free transfer mechanism to the dial indicator. The lower reference jaw is fixed and supports the entire weight of the gauge and the operator's hands, thus preventing incorrect gauging pressure and false readings.

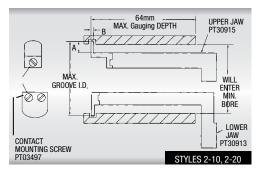
The reference jaw can be mounted in two positions on the range adjusting bar. The bar itself is also adjustable for greater or lesser range. A fine adjustment screw and a lock are also provided.

- Supplied with two sets of jaws, both readily interchangeable
- Three sets of contacts are furnished that can be attached to the ends of the jaws without replacing the entire jaw.
   Contacts have flush ends so that grooves at the bottom of blind holes can be gauged. The contacts are hardened steel with a hard chrome finish for long life
- Gauge can be set with gauge blocks or other methods such as micrometers, vernier calipers and ring gauges
- · Furnished with storage case









1175 Dial Indicator Groove Gauges											
1175 Diai ind											
		Dial Indicator	al Indicator								
Range	N	Model No.		Graduation		Readin	g	Range	Cat.	No.	EDP
9.5-150mm	8	81-181-1175		0.01mm		±100 2.5mm		2.5mm	1175MZ		65032
1175 Dial Indicator Groove Gauge Contact Sets											
Contact Set	Upper Part N	lo. Upper Part ED	P Lowe	er Part No.	Lower Pa	rt EDP	Will Enter Minimum Bore	Maximum Groove I.D.		Minimum Groove Depth	Minimum Groove Width
Style 1-10	PT30917*	71745	PT30	917*	71745		9.5mm	75mm		2.5mm	0.6mm
Style 2-10	PT30918*	71746	PT30	919*	19* 71747		17.5mm	125mm		3.6mm	0.8mm
Style 2-20	PT30920*	71748	PT30	921*	71749		25mm	150mm		6.7mm	1.3mm





## 696 Crankshaft Distortion Dial/ Strain Gauge

61-458mm

Ideal gauge for checking bearing alignment or shaft deflection without dismantling the engine. Also useful as a strain gauge on engine frames. This inside measuring gauge checks the distortion of crankshaft webs and bears a direct relation to existing misalignment or excessive bearing wear. Used on all diesel engine shafts and centre crankshafts on any type of engine or compressor, the gauge can also be applied as a strain gauge on engine frames while the engine is operating. A comparison of readings taken at top and bottom positions indicates any misalignment of cylinder and frame which results in local over-stress and eventual cracking of the frame neck.

With a special spring tension in the dial indicator, the gauge is self-sustaining in any position without sacrificing necessary rigidity, leaving the operator's hands free. Hardened and ground to a sharp point, conical contact points have an approximate 60° included angle, and will stay in place on 45° surfaces.

696B Balancing Attachment is furnished with the gauge. For certain applications, like turning the crank under test with the gauge in place, the attachment can be adjusted to maintain the face of the indicator upward or in desired position. To install on a strain gauge in use, remove the knurled clamping nut, then the doweled plate or end strap at either end by the screw. The unit is then positioned over the hubs on two sides of the indicator head. A spring plunger provides the friction that holds the balance in proper relation to position. The parts are nickel plated.

The dial indicator movement is approximately 4mm and with rods and extension, provides a range from 61-458mm. There are 10 rods and one extension furnished. Rods are marked to designate the approximate overall length of the gauge. Indicator has a movable bezel to adjust the dial in relation to the hand and a non-breakable crystal.



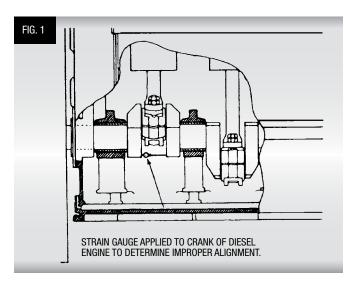
696B Balancing Attachment

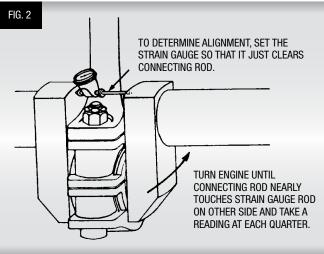
Designed in collaboration with Hartford Steam Boiler Inspection and Insurance Company. It was known as the Hartford Steam Boiler Engine Strain Gauge and is used by their inspectors to check the distortion of engine shafts and frames.

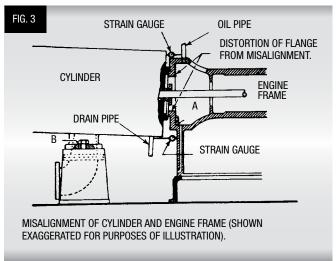
696M Crankshaft Distortion Dial/Strain Gauges						
	Dial Indicator					
Range	Graduation	Dial Reading	Range One Rev.	Description	Cat. No.	EDP
61-458mm	0.02mm	0-50-0	1mm	Millimetre Strain Gauge with Balancing Attachment	696MZ	52902

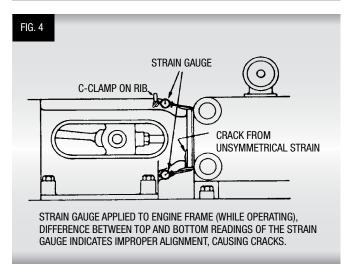
Gauge furnished with 10 rods, sharp points and balancing attachment in attractive, protective case.















### 649 Spindle Square<sup>™</sup>

The Starrett 649 Spindle Square offers accuracy, convenience and significant time saving with the common shop task of tramming the head of a vertical milling machine. This must be done regularly to ensure squarness and perpendicularity between the spindle and work surface.

The spindle square is easier to use and more precise than the traditional method of tramming with a dial test indicator.

### **Using the Spindle Square**

After setting the spindle square indicators to "0" on a surface plate, place the Spindle Square into the collet of the milling machine and bring the head down to the table until both indicator needles have rotated approximately one full rotation.

The needles do not need to point in the same direction. Identical numerical readings, not the needle positions, indicate squareness.

To tram the milling machine, adjust the machine per normal procedures until both indicators read the same numerical value. After setting the X-axis, repeat the same procedure with the Y-axis.

#### **Features & Specifications**

- · Fully assembled with two AGD Group 2 dial indicators
- · Patented design
- · Solid steel body construction with durable black oxide finish
- · Ground gauging surface
- Approximately 1.8kg with custom case
- · 9.5mm shank diameter
- 100mm between contact points
- Approximately 172mm wide and 140mm from the top of shank to the end of the contact points



649 Spindle Square				
Range	Graduation	Dial Reading	Cat. No.	EDP
2.5mm	0.01mm	0-50-0	649-1M	52082









Serial No. St11073676



### 3814 Analogue Bench Hardness Tester

The 3814 Hardness Tester provides reliable Rockwell Hardness values on all types of metal and alloys, hard or soft, and in many shapes. This reliable bench hardness tester has a high quality casting, is ergonomically designed for easy operation and is engineered to ensure accurate results.

It is an ideal basic hardness solution, economically priced to suit a variety of lab, workshop, toolroom and inspection department applications. The 3814 conforms to ASTM E-18 standard.

The tester is furnished with a diamond indentor, a 1.6 mm (1/16") ball indentor, three certified test blocks, four test tables -149 mm (5.87") and 63.5 mm (2.5") flat anvils, 15.9 mm (5/8") spot anvil and a standard vee anvil - and an accessory case.

- · Ability to handle Rockwell Scales A through H and K
- Stable cast iron construction
- · Ideal basic hardness testing for many typical applications

Specifications for 3814 Analogue B	ench H	ardness Tester		
Minor Load 10		10Kgf		
Major Load	A: 60K	gf, B: 100Kgf, C: 150	Kgf	
Test Force Application	(Dead	weight applies test fo	orce)	
Test Force Control	Hydrai	Hydraulic Dashpot System		
Results Display	Analog	jue – Dial Gauge		
Throat Depth	168mı	m (6.6")		
Maximum Test Height	169.9	mm (6.69") **		
Unit Height/Width/Depth	762 x	216 x 508mm (30 x 8	3.5 x 20")	
Unit Weight	121kg (267lb)			
3814 Analogue Bench Hardness Tes	ster			
Description		Cat. No.	EDP	
Analogue Hardness Tester		3814*	67754	
Hardness Tester Stand		PT06145*	72519	
Accessories* for 3814 Analogue Be	nch Ha	rdness Tester		
"C" Regular		PT05245*	67944	
1.6mm (1/16") Ball Unit		PT05249*	67948	
RA Test Block (Rockwell A Scale 80)		PT05069*	67897	
RB Test Block (Rockwell B Scale 90)		PT05059*	67888	
RC Test Block (Rockwell C Scale 63)		PT05050*	67879	
Master Block Set, Rockwell C Scale		PT05272*	67969	



<sup>\*\*</sup> Requires bench alteration.







### 3815 Twin Analogue Bench Hardness Tester

### **Measures Rockwell & Superficial Rockwell Hardness**

The Starrett 3815 Twin Analogue Hardness Tester features state-of-the-art design and rugged construction. It is engineered to provide highly sensitive, accurate readings and excellent repeatability in all Rockwell and Superficial Rockwell hardness scales.

The 3815 is ideal for heat treatment facilities, tool rooms, workshops, laboratories and inspection labs.

- · Direct analogue dial reading
- Advanced design provides Rockwell and Rockwell Superficial testing
- · Easy to operate
- · Engineered to provide highly sensitive and accurate readings
- Conforms to ASTM E-18
- Tests Rockwell Scales: A, B, C, D, E, F, G, H, K, L, M
- Tests Superficial Rockwell Scales: HR15N, HR15T, HR30N, HR30T, HR45N, HR45Ts
- Includes a diamond conical indentor, 1/16" ball indentor, HRC, HRB, HR15N, HR30N and HR45T test blocks, 5.87" (150mm) test table, 2.5" (63mm) flat anvil, standard vee anvil, accessory case and dust cover
- A broad range of test blocks and other hardness tester accessories are available.

Specifications		
Minor Load	10 Kgf	
Minor Load – Superficial	3 Kgf	
Major Load	60/100/150 Kgf	
Major Load – Superficial	15/30/45 Kgf	
Test Force Application	Dead Weight	
Test Force Control	Manual	
Results Display	Dual Scale Dial	
Vertical Capacity	15.2mm (6.0")	
Throat Depth	14mm (5.5")	
Height	66mm (26.0")	
Width	46.2mm (18.2")	
Depth	23.9mm (9.4")	
Weight	113kg (250 lbs)	



3815 Twin Analogue Bench Hardness Test	er
--	----

Description	Cat. No.	EDP
3815 Bench Hardness Tester, diamond conical and 1.60mm (1/16") ball indentors, HRC, HRB, HR15N, HR30N and HR45T test blocks, 150mm (5.87") test table, 64mm (2.5") flat anvil, standard vee anvil, accessory case and dust cover	3815*	12800
Hardness Tester Stand	PT06145*	72519

<sup>\*</sup> Not Stocked





Includes base instrument, impact device D, calibrated test block, custom carry case, cleaning brush and operation manual



### 3811A Compact Hardness Tester

The Starrett 3811A is a state of the art, digital portable hardness tester, designed to test the hardness of large, hard metal parts.

The 3811A combines fast test speeds with ample memory and output. It performs tests that easily convert to most popular hardness scales such as Rockwell, Brinell, Vickers and Shore.

This compact hardness tester is loaded with useful functions usually found only on high priced models.

#### **Features**

- Leeb style tester designed for large, hard parts load the impact body and place the impact device on your test piece
- Easy to use keypad operation push the button to begin testing and obtain reading
- · Auto identification of impact device
- · Large LCD display with back light
- USB ouput
- · Automatic conversions to Rockwell, Brinell, Vickers and Shore
- Automatic mean value as well as Min & Max values
- Uses two AA alkaline batteries with low power indicator
- Memory capacity (100 groups)
- Optional impact devices and special support rings

#### **Specifications**

- Accuracy: +/- 0.5% (referred to L=800)
- Repeatability accuracy: +/- 4L units (L=Leeb)
- Measuring range: 200-960 HL
- For steel & cast steel, alloy tool steel, stainless steel, grey cast iron, spheroidal iron, cast aluminum, brass, bronze, wrought copper alloy
- Tool steel should be about 25mm (1") thick solid material or larger
- Operating temperature: -15-40° / 5-104°F
- Dimensions: 150 x 74 x 32mm (5.96 x 2.938 x 1.270")
- Weight: 245g (8.6 oz.)

		- Weight. 240g (0.0 02.)			
3811A Hardness	3811A Hardness Tester & Accessories				
Cat. No.	EDP	Description			
3811A	69881	Digital portable hardness tester with impact device D, calibrated test block, cleaning brush and carry case			
HT-1800-110*	20940	D+15 Impact Device			
HT-1800-115*	20941	DL Impact Device			
HT-1800-125*	20942	G Impact Device			
HT-1800-130*	20943	C Impact Device			
HT-1800-120*	20944	DC Impact Device			
HT-1800-100*	20945	Replacement D Impact Device			
HT-1800-102*	20946	Replacement Cable For All Impact Devices			
HT-2500-105*	20947	Replacement Impact Body			
HT-1300-01*	20948	Leeb D Test Block			
HT-1100G-01*	20949	Leeb G Test Block			

<sup>\*</sup> Not Stocked





### 3805A Electronic Durometer

The 3805A is a lightweight, ergonomically designed, reasonably priced durometer engineered to perform at the highest level of accuracy.

Capable of measuring hardness in Shore A values, the most popular scale, the portable durometer is ideal for fast, convenient testing of rubber, PVC, leathers, vinyl, acrylic and other similar materials. Contact is made with a 35° blunt point, ensuring superior accuracy.

- Accurate and repetitive deviation of 20-90 HA< ±1 grade</li>
- · Resolution of .1HA
- Measuring range of 0-100HA
- Conforms to ASTM D-2240, ISO 7619 standards
- · Large, easy-to-read LCD display
- · Automatic Off
- Ability to allow averaging and to lock in peak value
- Weighs only 233 grams (8.2 ounces)
- Compact size of 163 x 65 x 28mm (6.40 x 2.56 x 1.12")
- 4 AAA batteries, supplied with the tester
- Supplied with rubber test block RBR-63



Inspecting rubber plumbing hose

3805A Digital Durometer				
Description	Cat. No.	EDP		
Durometer, in Fitted Case	3805A	12265		
Accessories for 3805A Digital Durometer				
Rubber Test Block, Shore A 27-30, Red	RBR-30*	68197		
Rubber Test Block, Shore A 61-63, Clear	RBC-63*	68198		
Rubber Test Block, Shore A 90-94, Black	RBB-94*	68199		
Set of 3 Blocks (1 ea: RBR-30, RBC-63, RBB-94)	SRB-3*	68200		

<sup>\*</sup> Not Stocked





### 3812 Ultrasonic Thickness Tester

### State-of-the-Art Ultrasonic Gauge

The Starrett 3812 Ultrasonic Thickness Tester is a state-of-the-art digital ultrasonic thickness gauge packed with features typically found only on high end models.

It measures the thickness of metallic and non-metallic materials such as steel, aluminum, titanium, plastics, ceramics, glass and any other good ultrasonic wave conductor that has parallel top and bottom surfaces.

This dynamic ultrasonic thickness gauge accurately displays readings in either inch or millimetre units after a simple calibration to a known thickness or sound velocity.

### **Features & Specifications**

- · 4 digit LCD display with back light
- · Upper/Lower limit preset alarm
- · Measurement and scanning capabilities
- · Adjustable sound velocity
- · Extended memory
- 20 memory groups (100 files/group)
- Minimum display unit: 0.01mm (0.001") selectable
- 0.75-300mm (0.030-12.0") measuring range (in steel with standard probe)
- 1000-9999m/s (3280-32805ft/s) sound velocity range
- 0-50°C / 32-122°F operating temperature
- 5MHz Frequency
- · 4Hz update range
- USB output
- Power supply: Two 3V AA alkaline batteries with approximately 100 hours of life (with the backlight off)
- · Power consumption: Working current is less than 3V
- Accuracy: ± (0.5% thickness + .001" / 0.5% thickness + 0.01mm
- Dimensions: 150 x 74 x 33mm (5.90" x 2.91" x 1.30")
- Weight: 245g (8.6oz)
- Includes tester and cables, software, USB cable, couplant gel and a rugged, form fit carrying case





3812 Ultrasonic Thickness Tester & Accessories		
Description	Cat. No.	EDP
3812 Ultrasonic Thickness Gauge, software, USB cable, couplant gel and carry case	3812	67668





### SR100 Surface Roughness Tester

#### **Easy-to-Use & Accurate**

With the SR100, you can measure roughness almost anywhere. It is ideal for checking large components, structures, auditing batch production prior to shipment and production line process control.

#### **Separates into Two Pieces**

The bottom half of the SR100 contains the traverse mechanism and stylus pickup assembly which is placed on the surface to be measured. Its wide base ensures stability.

The upper half includes a large LCD display, start button, mode and parameter buttons, comfortably hand-held for easy operation and clear viewing.

#### **How it Works**

A diamond stylus is drawn across the part. The motorized traverse mechanism is cam driven to ensure that the correct horizontal distance is traveled.

Vertical movement of the stylus as it travels across peaks and valleys is detected by a piezo-electric pickup which converts the mechanical movement of the stylus into an electric signal.

The electrical signal is digitized and sent to a microprocessor where the parameters are calculated using standardized algorithms.

#### **Features**

- Large LCD window
- . Measures Ra at the touch of a button
- In addition to basic roughness parameters Ra and Rz, also measures advanced Rp, Rv and Rt parameters
- Five second cycle time
- Result saved until the next measurement is taken
- · Switches between inch and metric mode without remeasuring
- Use right out of the box little or no operator training required
- Automatic shut-off after five minutes of inactivity
- Configured with the most common industrial settings to ensure correlation between multiple operators (see specifications)
- Simple and reliable calibration routine
- Uses standard off-the-shelf calculator type batteries with a minimum life of 5,000 measurements
- Includes SR100 two-piece assembly, calibration standard, batteries, operation guide and a carrying case

SR100 Surface Roughness Tester & Accessories			
Cat. No. EDP Description			
SR100	20950	SR100 two-piece surface roughness tester assembly, calibration standard, batteries, operation guide and a carrying case	



SR100 uses an infra-red (IrDA) link between the upper and lower units to provide remote, cable free operation up to a distance of one metre (40").

Technical Specifications				
Gauge range	200μm / 0.008"			
Accuracy	$5\%$ of reading + $0.1\mu m$ /	+ 4μin		
Pick up type	Piezoelectric			
Gauge force	200mg / .007 oz.			
Stylus	Diamond, Radius 5µm / 2	Diamond, Radius 5µm / 200µin		
Cut off value	0.8mm / 0.03" ±15%			
Filter	2CR			
Traverse length	5mm / 0.2"			
Traverse speed	2mm/sec, 0.08"/sec			
Display units	$\mu m$ / $\mu in$			
Battery life	5,000 operations minimu	m		
Parameter results				
Ra, Rz, Rv, Rp, Rt				
Parameters	Range	Resolution		
Ra:	40μm / 1600μin	$0.01\mu m$ / $0.4\mu in$		
Rz, Rv, Rp, Rt:	199μm / 7800μin	0.1µm / 4µin		
Dimensions				
Overall dimensions	125 x 80 x 38mm / 4.92 x 3.15x 1.5"			
Weight	200gm / 7oz			
Component dimensions and	condition			
Min bore	65mm / 2.6"			
Min diameter	25mm / 1.0"			
Max temperature	35°C / 95°F			
Nominal operating conditions	3			
Temperature	20°C / 68°F			
Humidity	0 to 80% non condensing			
Storage conditions				
Temperature	0 to 50°C / 32°F to 122°F			
Humidity	0 to 80% non condensing	1		





### SR200 Surface Roughness Tester

#### **Powerful, Flexible & Accurate**

The SR200 is a full featured, powerful and versatile surface roughness tester. It can be used either freestanding (on horizontal, vertical or even inverted surfaces) or bench mounted with fixturing for batch measurement and laboratory applications. It is battery powered for portability, with an AC adapter available.

#### **Fast & Flexible**

The SR200 can calculate as many as ten parameters (below) covering a comprehensive range of requirements. Its electronics provide very fast analysis – results are calculated and displayed even before the traverse unit returns. This fast processing, combined with intuitive menu buttons ensures measurement cycle productivity.

### **Large Display & Intuitive Operation**

The SR200 has a large LCD to display a full menu and all measurement results – scroll through the menus with the two control buttons, make your selections, then press the MEASURE key. All selections are saved for future measurements with a built-in memory capacity that holds up to 100 readings. The SR200 includes an RS232 port so all measurement criteria and results can be exported.

#### **Overview**

- Large screen display
- · Unique stylus lift mechanism for total flexibility
- Many application specific parameter options
- Comprehensive selection optional accessories and pickups
- · Long traverse length and extended pickup reach
- TalyProfile Lite Windows software included with available Silver and Gold upgrade options
- · Stores up to 100 readings

	_
Technical Specification	
Pickup Gauge range	300µm/0.012µ"
Resolution	0.01µm/0.04µ
Accuracy	2% of reading + LSD µm
Pickup type	Inductive
Gauge force	150-300mg/.00501oz.
	, and the second
Diamond stylus Instrument	Tip radius 5μm/200μ" unless otherwise specified
Cut off value	0.05 0.0 0.5 0mm / 0.01 0.02 0.2"
out on raido	0.25, 0.8, 2.5, 8mm / 0.01, 0.03, 0.3"
Filter	2CR or gaussian (selectable)
Traverse length	0.25-25mm / 0.01-0.98"
Traverse speed	1mm/sec, 0.04"/sec
Display units	µm / µin
Data output	RS232
Power	9V battery or (optional) power supply
Parameters	
Ra, Rz, Rt, Rp, Rmr, Rpc,	, Rsm, Rz1max, Rsk, Rda
Storage Capacity	
100 measurement resul	ts
Dimensions	
Overall dimensions	127 x 85 x 60mm / 5 x 3.35 x2.4"
Weight	450gm / 1lb
Nominal operating con	ditions
Temperature	5-40°C / 41-104°F
Humidity	0 to 80% non-condensing
Storage conditions	
Temperature	0 to 50°C / 32°F to 122°F
Humidity	0 to 80% non-condensing

SR200 Surface Roughness Tester & Accessories			
Cat. No.	EDP	Description	
SR200	20951	SR200 display and traverse unit, TalyProfile Lite software, pickup and diamond stylus, calibration standard, manual and carrying case	
SR-112-1510*	20961	200mm/7.875" Extension Rod with Lead	
SR-112-1534*	20962	Reference Standard	
SR-112-1517*	20963	Support Stand	
SR-112-2693*	20964	Column and Stand	
SR-112-1502*	20956	Standard Pickup with 5µm/200µ" Stylus	
SR-112-1503*	20957	Standard Pickup with 10µm/400µ" Stylus	
SR-112-1504*	20958	Small Bore Pickup	
SR-112-1505*	20959	Right Angle Pickup	
SR-112-1506*	20960	Recess Pickup	
SR-112-3680*	20952	TalyProfile Gold - 2D Analysis Software w/cable	
SR-112-3681*	20953	TalyProfile Silver - 2D Analysis Software w/cable	
SR-K509-1578*	20954	TalyProfile 2.5m/8' Cable	
SR-K509-1820*	20955	TalyProfile 1.5m/5' Cable	
SR-112-3530*	20965	Power Adapter UK	
SR-112-3532*	20967	Power Adapter 230 Volt EURO	


<sup>\*</sup> Not Stocked













### **Unique Stylus Lift Mechanism**

The SR200 has a uniquely engineered stylus lift mechanism which allows a vertical adjustment of 50mm / 2" and rotation of the pickup to different measuring positions, including right angle or inverted measurements. These adjustments to the height and position of the gauge allow areas and features of a part to be easily measured without additional complex fixturing. This feature saves the operator a huge amount of set up time and allows total flexibility. Typical applications where the stylus lift is invaluable include the measurement of steps, bores, grooves and lands.

### **Built-in Memory/Storage**

The SR200 is truly portable with no PC or printer cables in the way of measurements – take it to wherever you need to take measurements, save up to 100 batch readings and then download to your PC or printer at your convenience.

### Long Traverse Length and Extended Pickup Reach

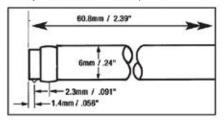
The SR200 can traverse up to 25mm / 1" (or as little as 0.25mm / 0.010") depending on your component. In addition, the stylus length and pick-up configuration give a long reach, making it an ideal instrument for features such as large and narrow bores.

### Comprehensive Range of Accessories & Pickups

An extensive range of pickups and accessories are available to suit the varied measurement needs of our customers.

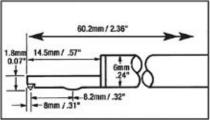
#### **Pickups**

A range of pick-ups are available to meet a variety of measurement requirements.



#### Standard Pickup

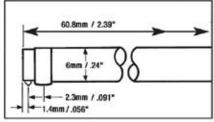
For general surface roughness measurement. Cat. No. SR-112-1502; EDP 20956



#### Small Bore Pickup

For general use in small bores, grooves and on narrow surfaces.

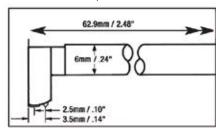
Cat. No. SR-112-1504; EDP 20958



#### Right Angle Pickup

For measurement at right angles to the direction of traverse.

Cat. No. SR-112-1505; EDP 20959



#### **Recess Pickup**

For recesses to a depth of 5.7mm / 0.23" Cat. No. SR-112-1506; EDP 20960





### **TalyProfile Lite Software**

The SR200 includes TalyProfile Lite, Windows software with powerful analysis features.

After receiving data from the SR200, TalyProfile Lite can immediately analyze, print, export as a .txt or .csv file, or save it as a document that can be reopened and used as a template for future measurements.

### **Outstanding Graphics**

TalyProfile Lite provides clear on screen profile images. Users can take basic measurements and create a full report using the software's detailed analysis options and publishing capabilities.

### **In-Depth Analysis**

Profiles can be levelled and zoomed to remove unwanted features or defects from the analysis. Distance measurement between features and areas of a profile, step height, area of a hole and peak can all be easily displayed, graphically and numerically.

#### **Time-saving Templates**

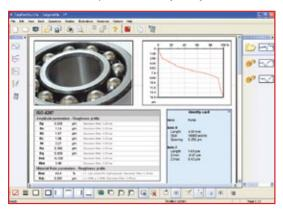
A sequence of analysis functions can be saved as a "template" and applied to future measurements, turning detailed reporting tasks into routine documents.

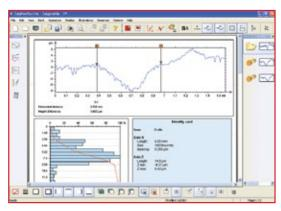
#### **Presentation**

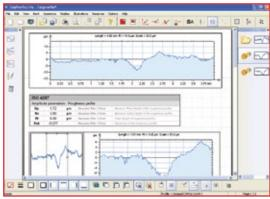
TalyProfile Lite includes professional presentation capabilities. Graphs, profiles and results can be arranged and printed within TalyProfile and also has the flexibility for export to other presentation software.

#### **Easy Upgrade Path**

TalyProfile Lite provides an easy upgrade path to the more advanced Silver and Gold versions. TalyProfile Silver has all functions typically used for shopfloor inspection. TalyProfile Gold includes complete laboratory analysis functions.







TalyProfile Features	Lite	Silver	Gold
Acquisition interface	Х	Х	Х
Multiple file format reports	Х	Х	Х
Graphical display	Х	Х	Х
Desktop publishing templates	Х	Х	Х
Document page viewer	Х	Х	Х
Levelling	Х	Х	Х
Symmetries	Х	Х	Х
Zoom	Х	Х	Х
Distance measurement	Х	Х	Х
Profile curves	Х	Х	Х
Area of a hole / peak	Х	Х	Х
Abbott-Firestone Curve	Х	Х	Х
Mini Documents		Х	Х
Save Profile (export data)		Х	Х
Basic & 2D file formats		Х	Х
Tolerance limits		Х	Х
Join Two Profiles			Х
Resampling			Х
Form removal			Х
Retouch profile points			Х
Filtering by FFT			Х
Fractal analysis			Х
R & W Motifs (ISO 12085)			Х
Rk Calculation of Profiles			Х
Graphical RK Parameters			Х
Step height measurement			Х
Frequency spectrum			Х
Morphological Envelopes			Х
Thresholding			Х
Power spectrum density			Х





# Squares, Precision Rules & Parallels







### **Combination Sets with Square, Centre and Reversible Protractor Head and Blade**

#### 435

### **Cast Iron Heads:**

With reversible lock bolts, scriber, spirit level in both square head and protractor head, direct reading double 180° protractor scale, hardened steel, photo-engraved blade. Cast iron heads with black wrinkle finish. Also available with satin chrome blade and protractor head.



Combination Sets with Square, Centre and Reversible Protractor Head and Blade				
			Cast Iron Heads with Black Wrinkle Finish	
Size	Graduation	Blade	Cat. No.	EDP
300mm	mm and 1/2mm Both Sides		435M-300	66177
600mm	IIIII aliu 1/211111 bout siues	Regular	435M-600	66681
300mm & 11-3/40	1/2mm and 22nda One Cides mm and C4the Deverse Cide	negulai	435ME-300	51560
600mm & 23-1/2"	1/2mm and 32nds One Side; mm and 64ths Reverse Side		435ME-600	51561





### 434 Forged and Hardened Steel Square and Centre Heads, Cast Iron Protractor Head:

These superb quality squares have the same features as the 435 except that the square heads and centre heads are forged, hardened steel with smooth, black enamel finish.





Combination Sets with Square, Centre and Reversible Protractor Head and Blade					
			Forged and Hardened Square and Centre Heads, Cast Iron Protractor Head with Smooth Black Finish		
Size	Graduation	Blade	Cat. No.	EDP	
300mm	mm and 1/2mm Both Sides	Regular	434M-300	56255	
600mm			434M-600	56256	





## Combination Sets with Square, Centre and Non-Reversible Protractor Head and Blade

#### **Cast Iron Heads:**

9

With reversible lock bolts, scriber, spirit level in both square head and protractor head, direct reading double 180° protractor scale, and hardened steel, photo-engraved blade. Cast iron heads with black wrinkle finish. Also available with satin chrome blade and protractor head.







Combination Sets with Square, Centre and Non-reversible Protractor Head and Blade					
			Cast Iron Heads with Black Wrinkle Finish		
Size	Graduation	Blade	Cat. No.	EDP	
300mm	mm and 1/2mm Both Sides	Regular	9M-300	56253	
600mm	IIIII and 1/211111 both Sides		9M-600	56254	
300mm & 11-3/4"	1/2mm and 32nds One Side; mm and 64ths Reverse Side	Regular	9ME-300	50047	
600mm & 23-1/2"	1/211111 and 32105 one side, fillif and 04ths neverse side		9ME-600	50048	





### **Combination Squares** with Square Head


#### **Cast Iron Heads:**

#### 11H

With reversible lock bolt, scriber, spirit level and hardened steel, photo-engraved blade with regular or satin chrome finish. Cast iron head with black wrinkle finish.

### Forged and Hardened Steel Heads: 33H

These squares have the same features as the 11 except that the square heads are forged hardened steel with smooth, black enamel finish.



150-600mm Combination Squares with Square Head			11MH		33MH	
			Cast Iron Heads with Black Wrinkle Finish		Forged and Hardened Steel Heads with Smooth Black Enamel Finish	
Size	Graduation	Blade	Cat. No.	EDP	Cat. No.	EDP
300mm	mm and 1/2mm Both Sides	Regular	11MH-300	56243	33MH-300	56249
600mm		Regular	11MH-600	56245	33MH-600	56251






## 13 Double Squares with hardened blades

#### 100-150mm

These squares are very popular with machinists, toolmakers, and patternmakers. The sliding blades are adjustable making it practical for a wide variety of uses. The faces of the head are ground square, and the 150mm size has a level.

The bevel blade is available, featuring an octagon angle 45° at one end and a hexagon angle 60° at the other end, clearly marked.



Millimetre Reading Double Squares – mm Both Edges One Side; mm and 1/2mm Reverse Side								
Size	Description Cat. No. EDP							
100mm	With Graduated Blade Only	13MA	56278					
TOUIIIII	With Graduated and Bevel Blades	13MB	56279					
1 = 0 =====	With Graduated Blade Only	13MC	56280					
150mm	With Graduated and Bevel Blades	13ME	56263					

# 14 Double Steel Squares with hardened and ground head and blades

#### 50mm

Designed for tool and diemakers, these fine precision double steel squares have adjustable blades, ideal for tight fits. A knurled clamping nut accurately locks the blades in any position.

Beveled blade is  $45^{\circ}$  on one end and  $30^{\circ}$  on the other.

58mm narrow blade has 32nds and 64ths graduations. It is 4mm wide over a length of approximately 41mm and cut away at one end to a width of 2.4mm.



14 Double Steel Squares– mm Both Edges One Side; mm and 1/2mm Reverse Side								
Size	Graduation	Description	Cat. No.	EDP				
F0	1/0	With Graduated Blade Only	14MA	56260				
50mm	mm, 1/2mm	Complete with Graduated Narrow Blade and Bevel Blade	14MD	56261				





#### 3020 Toolmakers' Grade Stainless Steel Squares

50-175mm / 2-31/32 - 12-1/32"

- This high quality toolmakers' square is not graduated
- Squareness accuracy to 0.005mm (.0002") for every 150mm (6")
- Hardened, ground and lapped stainless steel construction on both the blade and the beam
- Beam is machined at the inner corner for clearance of burrs or dirt
- · Packed one in a plastic case
- 300mm (12") square shipped in box with fitted foam insert



3020 Toolmakers' Grade Stainless Steel Squares								
Size – Length of Blade*	Length of Beam	Cat. No.	EDP					
75mm/3"	50mm/2"	3020M-75	12392					
100mm/4"	75mm/3"	3020M-100	12393					
150mm/6"	100mm/4"	3020M-150	12394					
300mm/12"	175mm/7"	3020M-300	12395					
Complete Set of all 4 Squa	ires	S3020MZ	12396					

<sup>\*</sup>Length of blade from the inner edge of the beam to the end of the blade.

### 60 Precision Steel Squares

50-200mm / 2-8"

- Hardened, ground and lapped stainless steel blade
- Accuracy: 0.005mm per 150mm



3020 Toolmakers' Grade S					
	Beveled type so	quares	Plain type squa	ares	
Range	Cat. No.	EDP	Cat. No.	EDP	
50 x 40mm/2 x 1.6"	60B-50	12339			
75 x 50mm/3 x 2"	60B-75	12340	60F-75	12335	
100 x 70mm/4 x 2.8"	60B-100	12341	60F-100	12336	
150 x 100mm/6 x 4"	60B-150	12342	60F-150	12337	
200 x 130mm/8" x 5.2"	60B-200	12343	60F-200	12338	






#### **Millimetre Graduation Styles**

30

35



Reads both left-toright and rightto-left. A Starrett original feature.

Second Edge: 1/2mm

Fourth Edge: mm

OI

Third Edge: 1/2mm



double row of millimetre figures, and each edge represents the bottom edge reading left to right.

### Millimetre and Inch Graduation Styles


36\*

First Edge: 32nds

Second Edge: 1/2mm

Fourth Edge: mm

Third Edge: 64ths



NOTE: \* Millimetre/Inch scale with emphasis on millimetre. Overall length is 150mm (5.905"). Inch graduations stop at 5-3/4" to avoid confusion.

#### 36\* Style graduated as follows:

- 150mm end-to-end on mm edges and to 5-3/4" with a blank end on the inch edges
- 300mm end-to-end on mm edges and to 11-3/4" with a blank end on the inch edges
- 500mm end-to-end on mm edges and to 19-1/2" with a blank end on the inch edges
- 1000mm end-to-end on mm edges and to 39-1/4" with a blank end on the inch edges





### **Steel Rules with Millimetre Graduations**

#### 150-1000mm

All rules furnished with Starrett satin chrome finish. Additional sizes and variations available on special order.

#### **Rules include:**

- Full-Flexible
- Spring-Tempered

				N.C330		STAR	AETT		TEMPERED				
		30	40	50	60		80		100				140
udan landa	n. land	m. m.l	.1111.	Lucional	4114 4114	atta atta	Little attel	atta atta	land and	m. m.	Ludand	111. 111.	and and are

Full-Flexible Steel Rules with Millimetre Graduations								
Length	Width x Thickness	Graduations	Cat. No.	EDP				
150mm	12.7 x 0.4mm	30 – 1/2mm One Side; mm and 1/2mm on Reverse	*C330-150	51329				
300mm	12.7 x 0.4mm	30 - 1/2mm One Side; mm and 1/2mm on Reverse	*C330-300	51330				
Spring-Ten	pered Steel Rules with M	illimetre Graduations						
150mm	19 x 1.2mm	35 – mm and 1/2mm Both Sides	C635-150	52630				
300mm	25.4 x 1.2mm	35 – mm and 1/2mm Both Sides	C635-300	52631				
500mm	29 x 1.2mm	35 - mm and 1/2mm Both Sides	C635-500	52632				
1000mm	32 x 1.2mm	35 – mm and 1/2mm Both Sides	C635-1000	52633				

<sup>\*</sup> Indicates rules with single row of millimetre figures (all rules under 25mm width). Rules without asterisk have double row of millimetre figures, and each edge represents the bottom edge reading left to right (rules 25mm and wider).

### Steel Rules with Millimetre and Inch Graduations

All rules are full millimetre lengths, except where noted. Additional sizes and variations available on special order.

#### Rules include:

• Spring-Tempered





Spring-Tempered Steel Rules with Millimetre and Inch Graduations								
Length	Width x Thickness	Graduations	Cat. No.	EDP				
150mm & 5-3/4"	19 x 1.2mm	36 – 32nds and 1/2mm on One Side; 64ths and mm on Reverse	C636ME-150	52634				
300mm & 11-3/4"	25.4 x 1.2mm	36 – 32nds and 1/2mm on One Side; 64ths and mm on Reverse	C636-300	52635				
500mm & 19-1/2"	29 x 1.2mm	36 – 32nds and 1/2mm on One Side; 64ths and mm on Reverse	C636-500	52636				
1000mm & 39-1/4"	32 x 1.2mm	36 - 32nds and 1/2mm on One Side; 64ths and mm on Reverse	C636-1000	52637				





#### 154 Adjustable Parallels

9.5-57mm (3/8 - 2-1/4")

Starrett adjustable parallels provide a wide range of uses in layout, gauging, inspection work and for setups on various machine tools. Their adjustable feature makes it possible to adjust them to exact size by micrometer measurement and also permits use in place of several solid-type parallels.

These parallels are useful as gauges in checking the size of slots and openings. They are also convenient for use in machine vises, for leveling or adjusting work on setups of milling and grinding machines, shapers, planers, drill presses and for many other applications.

Parallels slide smoothly and can be easily adjusted. The smaller sizes A, B, and C, are locked by one screw while the larger sizes, D, E, and F, have two lock screws. All parallels are 7mm thick.





Above: Set S154LZ with 154E in foreground Right: Checking inside measurement of slot with parallel and outside micrometer



#### 384 Steel Parallels

3 x 25mm - 13 x 31mm (1/8" x 1" - 1/2" x 1-1/4")

Starrett 384 Steel Parallels are hardened and ground to close limits. They are indispensable for inspection and layout work or for various setups on drill presses, milling and grinding machines, shapers, etc. Furnished in pairs, 150mm / 6" length, they are made from a special grade of tool steel, hardened and accurately ground on the four sides. In tool rooms or machine shops, several pairs of these parallels will be of great value.




S384-3Z Parallel Set

154 Adjustable Parallel Sets			
Length	Range	Cat. No.	EDP
45mm (1-3/4")	9.5-12.7mm (3/8 - 1/2")	154A	50578
55mm (2-1/8")	12.7-17.5mm (1/2 - 11/16")	154B	50579
70mm (2-11/16")	17.5-24mm (11/16 - 15/16")	154C	50580
90mm (3-9/16")	24-33mm (15/16 - 1-5/16")	154D	50581
105mm (4-3/16")	33-44mm (1-5/16 - 1-3/4")	154E	50582
130mm (5-1/16")	44-57mm (1-3/4 - 2-1/4")	154F	50583
Set of 4 Parallels in Case		S154SZ	50584
154A: 45mm (1-3/4") 154B: 55mm (2-1/8") 154C: 70mm (2-11/16") 154D: 90mm (3-9/16")	9.5-12.7mm (3/8 - 1/2") 12.7-17.5mm (1/2 - 11/16") 17.5-24mm (11/16 - 15/16") 24-33mm (15/16 - 1-5/16")		
Set of 6 Parallels in Case		S154LZ	50586
154A: 45mm (1-3/4") 154B: 55mm (2-1/8") 154C: 70mm (2-11/16") 154D: 90mm (3-9/16") 154E: 105mm (4-3/16") 154F: 130mm (5-1/16")	9.5-12.7mm (3/8 - 1/2") 12.7-17.5mm (1/2 - 11/16") 17.5-24mm (11/16 - 15/16") 24-33mm (15/16 - 1-5/16") 33-44mm (1-5/16 - 1-3/4") 44-57mm (1-3/4 - 2-1/4")		

384 Steel Parallel Sets, 150mm Lengt	th	
Description	Cat. No.	EDP
Set of 4 Pairs in Case 384A: 3mm x 25mm (1/8" x 1") 384C: 5mm x 22mm (3/16" x 7/8") 384E: 6mm x 19mm (1/4" x 3/4") 384G: 10mm x 13mm (3/8" x 1/2")	S384JZ	51453
Set of 4 Pairs in Case 384N: 6mm x 13mm (1/4" x 1/2") 384M: 6mm x 10mm (1/4" x 3/8") 384P: 6mm x 16mm (1/4" x 5/8") 384F: 6mm x 25mm (1/4" x 1")	S384-1Z	63676
Set of 4 Pairs in Case 384G: 10mm x 13mm (3/8" x 1/2") 384H: 10mm x 19mm (3/8" x 3/4") 384R: 10mm x 25mm (3/8" x 1") 384M: 6mm x 10mm (1/4" x 3/8")	S384-2Z	63677
Set of 5 Pairs in Case 384S: 13mm x 16mm (1/2" x 5/8") 384T: 13mm x 19mm (1/2" x 3/4") 384W: 13mm x 25mm (1/2" x 1") 384X: 13mm x 28mm (1/2" x 1-1/8") 384Y: 13mm x 31mm (1/2" x 1-1/4")	S384-3Z	63678





### Fixed Gauges







#### **167 Radius or Fillet Gauges**

#### 0.5-15mm

Radii or fillets can be checked or laid out easier, faster, and more accurately with Starrett 167 Radius Gauges.

Many different sets for maximum convenience. Each set is furnished in an attractive case, providing complete protection and easy, instant selection of the right gauge size for the job.

#### **Gauge Features**

- Made of satin finish stainless steel rust and stain resistant
- · Each gauge is clearly marked with its radius
- Each gauge has five different gauging surfaces for both convex and concave radii
- All gauges have precision finished radii with extra smooth, accurate edges

#### **Gauge Holder Features**

- Any gauge can be used with the Starrett 110 holder which is especially useful for checking radii in confined or hard-toreach locations
- Two slots are provided in the holder permitting gauges to be held at 30° or 45°, either square in the slot or tipped to one side
- The holder is 100mm (4") long, providing good reach and balance





Left: S167CHZ Radius Gauge Set with 25 gauges and holder in case Above: Gauging radii using gauge with holder

#### Five Different Gauging Surfaces – Ideal for Checking Convex and Concave Radii of All Types

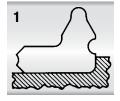


Fig 1. Checking concave (internal) radius with 90° arc. Also checks if sides are tangent to radius and 90° to each other.

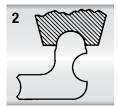


Fig 2. Checking concave (internal) radius with arc up to 180°. Also will check radius shown in Fig. 1 but not relationship of sides.

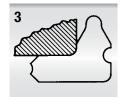


Fig 3. Checking convex (external) radius with 90° arc. Also checks if sides are tangent to radius and 90° to each other.

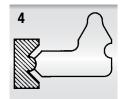


Fig 4. Checking convex (external) radius with arc of 90° or greater, or radii with sides as shown which would interfere with gauge used as in Fig. 3.



Fig 5. Checking convex (external) radius with arc of 180°; also less than 180° if sides of radius offer no interference.

S167M Radius Gauge Sets – Millimetre								
Radii Range	Increments	Gauges	Description	Cat. No.	EDP			
0.5-7mm; 8-15mm	0.5mm; 1mm	22	Sets 167MB and S167MAH Combined, With Holder	S167MCHZ	55821			





#### 269 Taper Gauges

#### 2-25mm

- These gauges are for determining hole sizes in dies and all kinds of other work
- Read in 0.02mm, made of tempered steel with a locking device for fixing any leaf in position for use

#### 270 Taper Gauge

#### 0.3-4mm / .010-.150"

- Very useful tool, especially for bearing work and for gauging slots
- Made of quality tool steel and accurately tapered throughout entire length for quick and convenient measuring
- 11mm / 7/16" wide by 160mm / 6-1/4" long
- · Can be used as a precision shim
- One side graduated from 0.3mm to 4mm in one-twentieth of a mm (0.05mm); the reverse side from .010" to .150" in thousandths of an inch

### 272 Fillet or Radius Gauges

#### 0.75-13mm

An external and internal radius on each leaf permits both concave and convex surfaces to be measured. The leaves are specially shaped for use in any position at any angle to measure fillets and radii in corners or against shoulders. Each leaf is stamped with the radius size and has an eccentric mounting for clearance between the leaf and the case when the gauge is opened.





269 Taper Gauges - 0.02mm Graduation				
Range	Length	Leaves	Cat. No.	EDP
2-12mm	64mm	10	269MA	56031
12-25mm	70mm	13	269MB	56032
270 Taper Gauge				
Description	Cat. No.	EDP		
Taper Gauge, 0.3-4mm range / .010150	ı		270	51292
272 Fillet or Radius Gauges				
Range (Concave and Convex)	Increments	Leaves	Cat. No.	EDP
0.75-5mm	0.25mm	18	272MA	51297
5.5-13mm	0.5mm	16	272MB	51299



#### **Thickness Gauges**

#### 0.03-5mm

These gauges are used in automotive, aviation, diesel and farm equipment manufacture and service and also in jig, fixture, gauge and experimental work. Especially useful in adjusting tappets, spark plugs, distributor points, checking bearing clearances and gear play, fitting pistons, rings and pins and gauging narrow slots. Made in a wide range of types and sizes, each having from 6 up to 26 leaves ranging in thickness from 0.03-5mm, straight or tapered.

- Leaves made of finest tempered-steel, carefully finished to correct thickness, individually tested and marked with thickness
- Locking device permits securely locking one or more leaves in position
- · Leaves easily removed or replaced
- Rugged, substantial steel case protects leaves







173MCT

Millimetre Reading Thickness Gauges with Straight Leaves					
Cat. No.	EDP	No. of Leaves	Size Leaves	(Range) Leaf Thickness (mm)	
66MA	55974	20	12.7 x 77mm	$0.05, 0.10, 0.15, 0.20, 0.25, 0.30, 0.35, 0.40, 0.45, 0.50, 0.55, 0.60, 0.65, 0.70, 0.75, 0.80,\\ 0.85, 0.90, 0.95, 1.0$	
467M	52465		12.7 x 114mm	0.04, 0.05, 0.06, 0.07, 0.08, 0.10, 0.15, 0.20, 0.30, 1.0, 2.0, 3.0, 5.0	
Millimetre Readir	Millimetre Reading Thickness Gauges with Tapered Leaves				
173MAT	57087	13	12.7-7 x 77mm	0.03, 0.04, 0.05, 0.06, 0.07, 0.08, 0.09, 0.10, 0.15, 0.20, 0.30, 0.40, 0.50	
173MCT	57088	13	12.7-7 x 152mm	0.03, 0.04, 0.03, 0.00, 0.07, 0.06, 0.03, 0.10, 0.13, 0.20, 0.30, 0.40, 0.30	





# 156 & 159 International Metric Standard Screw Pitch Gauges

#### 60° Threads

Starrett screw pitch gauges are among the most useful tools in any mechanics' tool box. They quickly determine the pitch of various threads. These gauges consist of a substantial steel case with a number of folding leaves at both ends, each leaf having teeth corresponding to a definite pitch, marked on each leaf.

Starrett screw pitch gauges are available in a wide range of sizes with different numbers of leaves in various pitch ranges with which to gauge.

#### International Metric Standard 60° Threads

Starrett screw pitch gauges feature a locking device at both ends of the case, so leaves can be securely locked in position for use. Leaves on most gauges have a special narrow design, permitting checking internal threads in nuts, etc., as well as external threads.





Screw Pitch Gauges					
Cat. No.	EDP	No. of Leaves	TPI Range	Threads per 25.4mm/Inch (TPI)	Description
156M	50589	28	0.25-2.50mm	0.25, 0.30, 0.35, 0.40, 0.45, 0.50, 0.55, 0.60, 0.65, 0.70, 0.75, 0.80, 0.85, 0.90, 1, 1.10, 1.20, 1.25, 1.30, 1.40, 1.50, 1.60, 1.70, 1.75, 1.80, 1.90, 2, 2.50	With Locking Device
159M	50591	28	0.5-11.5mm	$0.5, 0.75, 1, 1.10, 1.25, 1.5, 1.75, 2, 2.5, 3, 3.5, 4, 4.5, 5, 5.5, \\ 6, 6.5, 7, 7.5, 8, 8.5, 9, 9.5, 10, 10.5, 11, 11.5$	With Locking Device and 60° Centre Gauge





#### 666 Thickness Gauge or "Feeler" Stock

#### 7.6m Dispenser Cases 0.03-0.35mm

#### 6.1m Cardboard Boxes 0.40-0.50mm

This handy product includes 667 thickness stock, housed in convenient rewindable dispenser rolls. Having the thickness stock in a case makes it very useful for cutting off the required length for adjusting tappets, spark plugs, distributor points, checking bearing clearances and gear play, fitting pistons, rings and pins, gauging narrow slots, etc. This stock is also useful for shimming in fixturing and die work.

- Handy 7.6m rolls, 12.7mm wide, in a compact, sturdy plastic rewindable dispenser case. This case handles stock up to 0.35mm only
- Rewind feature permits retracting thinner feeler stock into the case, preventing damage
- Roll stock in thicknesses of 0.40mm and over is furnished in 6m (nondispensable) rolls in a cardboard box.
- · Made of the finest tempered steel
- · Marked every 150mm with a line, thickness in hundredths of a mm
- · Case provides the ability to snip off the desired length without any waste



These gauges are widely used in automotive, aviation, diesel and farm equipment manufacture and service and also in jig, fixture, gauge and experimental work.

Furnished in 300mm lengths, 12.7mm wide in 14 different thicknesses ranging from 0.03-0.50mm

Rounded ends - no ragged edges make stock easier to work with

Made of the finest tempered steel

With convenient 5mm hole punched in the end for hanging



шин	maren.	mare:	шита	muna.	mares.
15 25 110 110 110 110 110 110 110 110 110 11	40==		-30==	.10	- E8

666M Thickness Gauge Rolls – Dispenser Case					
Thickness	Length	Cat. No.	EDP		
0.03mm		666M-3	52823		
0.04 mm		666M-4	52824		
0.05mm		666M-5	52825		
0.06mm		666M-6	52826		
0.08mm		666M-8	52827		
0.10mm	7.6m	666M-10	52828		
0.15mm		666M-15	52829		
0.20mm		666M-20	52830		
0.25mm		666M-25	52831		
0.30mm		666M-30	52832		
0.35mm		666M-35	52833		
666M Thickness Gauge Rolls – Cardboard Box					
0.40mm		666M-40	52834		
0.45mm	6.1m	666M-45	52835		
0.50mm		666M-50	52836		

667 Thickness Gauges – 300mm					
Thickness	Cat. No.	EDP			
0.03mm	667M-3	52869			
0.04mm	667M-4	52870			
0.05mm	667M-5	52871			
0.06mm	667M-6	52872			
0.08mm	667M-8	52873			
0.10mm	667M-10	52874			
0.15mm	667M-15	52875			
0.20mm	667M-20	52876			
0.25mm	667M-25	52877			
0.30mm	667M-30	52878			
0.35mm	667M-35	52879			
0.40mm	667M-40	52880			
0.45mm	667M-45	52881			
0.50mm	667M-50	52882			



### Precision Shop Tools





# 98 Machinists' Levels with ground and graduated vials

#### 100-450mm

These levels have ground and graduated main vials. All sizes have a cross test vial except the 100mm model.

The 300mm model also has a plumb vial and the 450mm size has a double plumb vial.

These vials are adjustable to a positive setting and are housed in a satin finished brass tube with a friction-fit closing cover to prevent breakage.

The base of the levels features an involute groove running the length of the base, which provides a reliable seat for round work such as pipes or shafting.

With the cross test vial, it is possible to simultaneously level in both directions. This prevents inaccuracies in the main vial reading caused by canting the level sidewise on round work.

The 150-450mm main level vials have graduations that are approximately 0.42mm per meter or 80-90 seconds. There are five, six, or seven lines on each side of the bubble, depending on the base length.



End view showing involute groove







98 Machinists' Levels with ground and graduated vials				
Size mm	Description	Cat. No.	EDP	
100mm	Without Cross Test Vial	98-4	50440	
150mm	With Cross Test Vial	98-6	50441	
200mm	With Cross Test Vial	98-8	50442	
300mm	With Single Plumb Vial and Cross Test Vial	98-12	50443	
450mm	With Double Plumb Vial and Cross Test Vial	98-18	50445	

To guarantee extreme accuracy, the length of your level should not be longer than the work you are leveling.





#### 130 Bench Level

#### 85mm

This is a very handy, compact bench level with a sensitive and accurate single vial. The body is made of seasoned cast iron with black wrinkle finish and an accurately machined base leveling surface.



130 Bench Level				
Size	Description	Cat. No.	EDP	
85mm	With Main Vial	130	50560	

### 3097Z Precision Level

- Main vials have seven graduations on each side of the bubble with 10-second accuracy
- Auxiliary level vial shows lateral position and assists in horizontal setting
- One division on the vial represents 0.02mm/m
- Special alloy iron used to obtain freedom from thermal effects
- · Includes attractive aluminum case

Cat No.	EDP	Size
3097Z	12312	200mm/8"







#### 827 Edge Finders

#### **10mm Body Diameters**

#### For fast, accurate work location

Work surfaces may be located easily, quickly and accurately with these edge finders. Work with flat, straight edges, shoulders, grooves, round work, studs, dowels or centre points and scribed lines – all can be accurately located with this handy tool. Body and contacts are made of tool steel, hardened, ground and lapped to close tolerances for diameter and concentricity.

#### **How To Use:**

Edge finders are easy to use. They are placed in a collet or chuck. The worktable is then traversed to obtain contact between the rotating edge finder and the work. Contact will shift to concentric position relative to the body and with very slight additional table adjustment, will move off centre with a decided wobble. At this point, the centre of the finder is exactly one-half the diameter of the contact from the work edge, permitting accurate location for other machining operations relative to the edge.

For locating centre points and scribed lines, the pointed contact is used by putting a pencil or rule against the centre point and making it run concentrically. Then the point is brought down to the centre point or intersection of scribed lines and the table is adjusted so that when the tool barely touches the work, the lineup with the point in question can be ascertained.









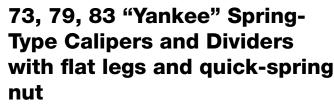
Locating the edge of a part with 827MA

827 Edge Finders					
Description	<b>Body Diameter</b>	Contact Diameter	Cat. No.	EDP	
Single End	10mm	6mm	827MA	56041	
Double End	10mm	6mm and pointed contact	827MB	66452	

Furnished in attractive, protective case








#### 100, 150, 200, 300mm

Starrett "Yankee" Calipers and Dividers are made from a highgrade steel and well-finished. The legs are made of flat stock and are very durable. The fulcrum stud is hardened and has a smooth bearing surface. The bow spring, although flexible, is exceedingly strong to assure reliability.

The Starrett quick-adjusting automatic-closing spring nut is designed for making fast, positive adjustments. The threads of the nut firmly engauge the screw at the slightest pressure from the leg. When the pressure is withdrawn, the nut automatically releases itself, sliding freely over the screw. This feature saves time in opening and closing.





#### 274, 275 Toolmakers' Spring-Type Calipers with round legs and solid nut

#### 75, 150mm

Starrett Toolmakers' Calipers are the finest tools of their type. Designed for toolmakers and all good mechanics who require finer adjustment and better balance so a more sensitive "feel" can be obtained. Precision made to rigid Starrett standards throughout.

The fulcrum stud is hardened and the bearing surfaces of the legs are large enough to prevent any side deflection. The bow spring is strong and flexible, and the adjustment is centrally located in the legs to assure smooth action.

73 "Yankee" Spring-Type Inside Ca	alipers	
Size and Approx. Capacity	Cat. No.	EDP
100mm	73B-4	50335
150mm	73B-6	50337
200mm	73B-8	50339
300mm	73B-12	50343
79 "Yankee" Spring-Type Outside (	Calipers	
100mm	79B-4	50365
150mm	79B-6	50367
200mm	79B-8	50369
300mm	79B-12	50373
83 "Yankee" Spring-Type Dividers		
100mm	83B-4	50377
150mm	83B-6	50379
200mm	83B-8	50381
300mm	83B-12	50385
274 Toolmakers' Spring-Type Insid	le Calipers	
75mm	274-3	51301
150mm	274-6	51303
275 Toolmakers' Spring-Type Outs	ide Calipers	
75mm	275-3	51305
150mm	275-6	51307









### Improved Firm-Joint Calipers 26 (Outside)

150-900mm

#### 27 (Inside)

#### 150-600mm

- Improved joint designed for tension adjustment
- Tension will not change with leg movement
- Legs are made from a high-grade steel, are ruggedly constructed and well-finished

#### 162 Pin Vises

#### 0-4.8mm

Starrett pin vises are useful for securely holding small stock, taps, drills, reamers, scribers, wire, small files, and other tools. The jaws are hardened and with a few turns of the binding nut, a firm grip may be obtained. Handles and binding nuts are nickel-plated.

A hole extends through the full length of the handles so that wires of any length and any diameter up to the full size of the tool can be held.

The handles of these pin vises are reduced in size so that they can be rapidly rotated between thumb and finger when filing small work.

26 Outside Calipers				
Size*	Cat. No.	EDP		
150mm	26-6	50186		
300mm	26-12	50189		
450mm	26-18	50190		
600mm	26-24	50191		
900mm	26-36	50192		
27 Inside Calipers				
150mm	27-6	50193		
300mm	27-12	50196		
450mm	27-18	50197		
600mm	27-24	50198		

<sup>\*</sup> Actual capacity is one-third greater than the listed size.

162 Pin Vises		
Range	Cat. No.	EDP
0-1mm	162A	50599
0.8-1.6mm	162B	50600
1.3-3.2mm	162C	50601
2.9-4.8mm	162D	50602
Set of All 4 Sizes in Protective Vinyl Case	S162Z	50604









#### **70 Pocket Scribers**

#### **Carbide or Hardened Steel Points**

The handle is of steel, knurled, and nickel plated. The scriber point is steel, properly hardened or carbide and finely tapered so that the location of the point is not obscured.

The scriber is held firmly in the handle by a knurled chuck and when not in use can be reversed, telescoped into the handle, and locked by the chuck. The hexagon-shaped head prevents rolling.

#### 93 T-Handle Tap Wrenches

Starrett 93 T-Handle Tap Wrenches are for holding taps, drills, reamers and other small tools to be turned by hand. They are properly heat treated to withstand ordinary shop use.

The body is centered, enabling the worker to use it on lathe centres or on an upright drilling machine to start the tap straight. The jaws conform to the tool being held, making it rigid and less apt to loosen.

All wrenches have a sliding handle that is frictionally held. This feature permits the handle to be removed entirely or positioned so that leverage can be applied when working in close quarters.

The 93D, E and F sizes are identical in construction to the 93A, B and C models, except that the bodies are proportionately longer. These longer tap wrenches are very handy in machine, automobile service and aviation repair shops because they eliminate the need for stocking special long taps for depths which cannot be reached with shorter wrenches.

Note: These tools are designed to hold square shanks. Round shanks can be gripped, but care must be used. Excessive tightening may break the binding nut.

70 Pocket Scribers								
Point	oint Point Length Handle Diameter Cat. No. EDP							
Steel	60mm	6.4mm	70A	50323				
Steel	72mm	9.5mm	70B	50324				
Carbide	60mm	6.4mm	70AX	50327				
Carbide	72mm	9.5mm	70BX	56092				

93 T-Handle Tap Wrenches						
Capacity		Body				
Tap Size	Square Shank	Length	Cat. No.	EDP		
1.6-4.7mm	1.6-4mm	50	93A	50427		
5.5-11mm	4-6.4mm	65	93B	50428		
6.4-12.7mm	4.7-8mm	90	93C	50429		
1.6-4.7mm	1.6-4mm	150	93D	50430		
5.5-11mm	4-6.4mm	250	93E	50431		
6.4-12.7mm	4.7-8mm	330	93F	50432		



#### **Automatic Centre Punches with Adjustable Stroke**







#### 18

Rugged automatic punches with all-steel handles and parts

- Internal mechanism automatically strikes a blow when downward pressure is applied
- Adjustable knurled cap regulates the force of the blow
- Spring tension, which regulates the blow, is constant so marks made by the point are uniform in depth and size for each setting
- All sizes are identical in style, differing only in the striking power
- The point can be easily removed for regrinding or replacement
- Heavy-duty 18C is capable of striking a much heavier blow than the other sizes

#### 818

This punch is similar to our 18C, except that it has a lightweight, knurled aluminum handle for a positive grip and easy handling

- No hammer required! Just hold the punch in an upright position, press the handle down, and a built-in mechanism strikes a perfect centre mark every time
- The force of the blow can be adjusted by turning the knurled cap
- All working parts made of properly hardened tool steel. Hardened tool steel point may easily be removed for resharpening or replacement.
- Works on metal, plastics, wood and other machinable materials

#### 819 Hinge-Locating

This automatic centreing punch combines all the features of our 818 lightweight aluminum punch with an exclusive self-centreing locating sleeve that automatically centres starter holes for screws

- Simply engauge the beveled edge of the sleeve with the countersunk hole in the hinge and press down on the handle until the built-in mechanism strikes a blow for truly concentric starting holes every time. To draw hinges, etc., sideways, tilt the punch slightly in the opposite direction.
- Eliminates the risk of drilling off centre, causing screws to pull hinges or hardware off centre
- Punch can be adjusted for striking light or heavy impressions by turning the knurled cap
- Point is easily removed for replacement or resharpening

Automatic Centre Punches with Adjustable Stroke						
Description	Length	Diameter	Cat. No.	EDP		
ъ	100mm	11mm	18AA	50119		
Punch	125mm	14mm	18A	50120		
Punch, Heavy-Duty	130mm	17mm	18C	56757		

818 Automatic Centre Punch					
Length	Diameter	Cat. No.	EDP		
125mm	16mm	818	53048		
819 Hinge-Locating Automatic Centre Punch					
125mm	16mm	819	53049		







# 248 Drive Pin Punches for machine shop and motor service work

- Extra-long drive pin punches, measuring 200mm. The bodies are 115mm and the drive pin sections are 90mm long
- Well-proportioned, hardened, properly tempered with a knurled grip
- · Designed to withstand hard use
- Provide a most satisfactory punch for machine shop and motor service work
- · Diameter of punches is slightly less than listed

### 117 Centre Punches with Round Shanks

Starrett 117 Centre Punches are made of specially selected steel, hardened and properly tempered. They are well proportioned, nicely finished and have a knurled finger grip.

The points are ground at the proper angle to give maximum service, and the tips are accurately centreed.

248 & B248 Drive Pin Punches					
Length	Diameter Punch	Cat. No.	EDP		
	3mm	248A	51181		
	5mm	248B	51182		
200mm	6mm	248C	51183		
	8mm	248D	51184		
	9.5mm	248E	51185		
Set of 5, A, B, C, D, E in Protective Vinyl Case S248PC 51186					

117 Punches with Round Shanks					
Length	Dia. at Top of Tapered Point	Cat. No.	EDP		
75mm	1.5mm	117AA	50482		
100mm	2mm	117A	50483		
	2.5mm	117B	50484		
	3mm	117C	50485		
	4mm	117D	50486		
125mm 6.5mm		117E	50487		
Set of 5, 117AA, A, B, C, D in Plastic Case S117PC 50488					









#### **565 Drive Pin Punches**

Starrett 565 Drive Pin Punches are well proportioned, hardened, properly tempered, nicely finished, and have a knurled finger grip. Each punch has the size stamped on the head.



#### **B565 Brass Drive Pin Punches**

Our regular punches, made of hardened, tempered steel withstand heavy duty work, but at times are too hard and can damage softer materials. The new brass punches are ideal for these applications as they are much softer than the steel version.

The obvious disadvantage of brass punches is the same as their advantage -they are much softer than hardened steel. Obviously, the brass is less able to stand up to years of hard use.

Ideally, it is good to have sets of both types and use the brass punches only when there is the possibility of damage to the work piece.

Available in eight individual sizes from 1.5mm to 8mm and as a full set of eight in an attractive pouch.



565 Drive Pin Punches						
Length	Diameter Punch	Cat. No.	EDP			
	1.5mm	565A	52578			
	2.5mm	565B	52579			
	3mm	565C	52580			
100mm	4mm	565D	52581			
10011111	5mm	565E	52582			
	5.5mm	565F	52583			
	6mm	565G	52584			
	8mm	565H	52585			
Set of 8, A, B, C, D,	Set of 8, A, B, C, D, E, F, G, H in Round Red Plastic Box S565WB 52586					
Set of 8, A, B, C, D,	E, F, G, H in Vinyl Case	S565PC	52587			

B565 Brass Drive Pin Punches							
Length	Diameter Punch	Diameter Punch Cat. No. ED					
	1.5mm	B565A	12465				
	2.5mm	B565B	12466				
	3mm	B565C	12467				
100mm	4mm	B565D	12468				
10011111	5mm	B565E	12469				
	5.5mm	B565F	12470				
	6mm	B565G	12471				
	8mm	B565H	12472				
Set of 8, A, B, C, D, E, F, G, H in Fabric Pouch SB565Z 12473			12473				







#### **816 Prick Punches**

When precise positioning of a point or an intersection of lines is required, these are the punches to use. The points are carefully ground to the correct taper, which is sharper than the normal centre punch.

This allows exact placement of the point, providing sharp impressions. These punches are properly hardened, tempered, and nicely finished.



816 Prick Punches					
Length	Dia. at Top of Tapered Point	Cat. No.	EDP		
	2mm	816A	53043		
100mm	3mm	816B	53044		
	4mm	816D	53046		
	Starrett Punch Set in Plastic Case. A, B, D Prick Punches, and Two es 117AA, B.	S816PC	57078		



#### 800 Square-Head Nail Sets

- Round, knurled grip
- Large, square head provides a large striking surface and prevents the tool from rolling
- · Beveled end prevents breakage
- · Cupped punch surface to follow nail without sliding off
- · Punch diameter clearly marked on the head
- Made of hardened and tempered steel



800 Square-Head Nail Sets					
Length	<b>Punch Diameter</b>	Cat. No.	EDP		
100mm	0.8mm	800A	53029		
	1.5mm	800B	53030		
	2.5mm	800C	53031		
	3mm	800D	53032		
	4mm	800E	53033		
Set of 5 in Protective Plastic Case. One Each of 800A, B, C, D, E		S800PC	64131		





#### **Rectangular Gauge Blocks**



#### One Millimetre Base

One Millimetre Base				
Rectangular Steel Gauge Block Sets in Ca	ase	B89.1.9 Accuracy Grade 0		
Measuring Range	Blocks Per Set	Blocks Included In Sets	Cat. No.	EDP
1.0 Through 61.0mm in 1.0mm Steps 2.0 Through 61.0mm in .5mm Steps 4.0 Through 61.0mm in .25mm Steps	9	3 blocks 1.0mm, 2.0mm, 2.25mm 4 blocks 2.5mm, 3.0mm, 5.0mm, 10.0mm 2 blocks 15.0mm, 25.0mm	RS 9.MA1*	93356
3.0 Through 450mm in .001mm Steps 2.0 Through 450mm in .01mm Steps 1.0 Through 450mm in .1mm Steps	45	9 blocks 1.001mm Through 1.009mm (Steps of .001mm) 9 blocks 1.01mm Through 1.09mm (Steps of .01mm) 9 blocks 1.1mm Through 1.9mm (Steps of .1mm) 9 blocks 1mm Through 9mm (Steps of 1mm) 9 blocks 10mm Through 90mm (Steps of 10mm)	RS 45.MA1*	93059
3.0 Through 450mm in .0005mm Steps 2.0 Through 450mm in .001mm Steps 1.0 Through 450mm in .01mm Steps 1.0 Through 450mm in .1mm Steps	88	1 block .5mm 1 block 1.0005mm 9 blocks 1.001mm Through 1.009mm (Steps of .001mm) 49 blocks 1.01mm Through 1.49mm (Steps of .01mm) 18 blocks 1mm Through 9.5mm (Steps of .5mm) 10 blocks 10mm Through 100mm (Steps of 10mm)	RS 88.MA1*	92872
3.0 Through 250mm in .0005mm Steps 2.0 Through 250mm in .001mm Steps 1.0 Through 250mm in .01mm Steps 1.0 Through 250mm in .1mm Steps	112	1 block .5mm 1 block 1.0005mm 9 blocks 1.001mm Through 1.009mm (Steps of .001mm) 49 blocks 1.01mm Through 1.49mm (Steps of .01mm) 48 blocks 1mm Through 24.5mm (Steps of .5mm) 4 blocks 25mm Through 100mm (Steps of 25mm)	RS 112.MA1*	93060
Micrometer Checking Set		B89.1.9 Accuracy Grade AS1		
	10	10 blocks 2.5mm, 5.1mm, 7.7mm, 10.3mm, 12.9mm 15.0 mm, 17.6mm, 20.2mm, 22.8mm, 25.0mm	RS 10.MA*	99753
Rectangular Ceramic Gauge Block Sets in	n Case			
3.0 Through 450mm in .001mm Steps 2.0 Through 450mm in .01mm Steps 1.0 Through 450mm in .1mm Steps	45	9 blocks 1.001mm Through 1.009mm (Steps of .001mm) 9 blocks 1.01mm Through 1.09mm (Steps of .01mm) 9 blocks 1.1mm Through 1.9mm (Steps of .1mm) 9 blocks 1mm Through 9mm (Steps of 1mm) 9 blocks 10mm Through 90mm (Steps of 10mm)	RY 45.MAA*	97634
3.0 Through 450mm in .0005mm Steps 2.0 Through 450mm in .001mm Steps 1.0 Through 450mm in .01mm Steps 1.0 Through 450mm in .1mm Steps	88	1 block .5mm 1 block 1.0005mm 9 blocks 1.001mm Through 1.009mm (Steps of .001mm) 49 blocks 1.01mm Through 1.49mm (Steps of .01mm) 18 blocks 1mm Through 9.5mm (Steps of .5mm) 10 blocks 10mm Through 100mm (Steps of 10mm)	RY 88.MAA*	97081

Sets include etched serial numbers and Commercial Calibration Certificate. Metric croblox® Wear Blocks and/or Master Calibration Certificate are available at extra cost.

\* Not Stocked

	•	Tolerances expressed in micrometers (0.001mm) Webber Grade AA B89.1.9 Grade 00			Webber Grade A1 B89.1.9 Grade 0		
	Size Tolerance	Variation in Length Tolerance	Flatness Tolerance	Size Tolerance	Variation in Length Tolerance	Flatness Tolerance	
Thru 0.5mm	+.10/10	.05	.05	+.14/14	.10	.10	
Thru 10mm	+.07/07	.05	.05	+.12/12	.10	.10	
Thru 25mm	+.07/07	.05	.05	+.14/14	.10	.10	
Thru 50mm	+.10/10	.06	.05	+.20/20	.10	.10	
Thru 75mm	+.12/12	.07	Rect (.05), Sq. (.07)	+.25/25	.12	.10	
Thru 100mm	+.15/15	.07	Rect (.05), Sq. (.07)	+.30/30	.12	.10	
Thru 125mm	+.20/20	.08	Rect (.05), Sq. (.07)	+.40/40	.14	.10	
Thru 150mm	+.20/20	.08	Rect (.05), Sq. (.07)	+.40/40	.14	.10	
Thru 175mm	+.25/25	.09	.10	+.50/50	.16	.15	
Thru 200mm	+.25/25	.09	.10	+.50/50	.16	.15	
Thru 250mm	+.30/30	.10	.10	+.60/60	.16	.15	
Thru 300mm	+.35/35	.10	.10	+.70/70	.18	.15	
Thru 400mm	+.45/45	.12	.10	+.90/90	.20	.15	
Thru 500mm	+.50/50	.14	.10	+1.1/-1.1	.25	.15	











#### 3047.0, 3047.1, 3088.0, 3088.1 Precision Gauge Blocks

- Manufactured from a high grade of steel to ISO 3650 Grade "0" or Grade "1"
- · Carefully heat treated and stress relieved for high stability
- · Precision lapped for good wringing properties
- Each block is stamped with individual size
- · Supplied with a UKAS Calibration Certificate

#### **682EMZ Saw Tension Gauge**

The Saw Tension Gauge will check for proper blade tension in either English or metric, and is graduated both in pounds and kilograms.

The tension gauge can be read directly on band saws of any type or power hacksaws.

It is graduated to read up to 60,000 PSI or 4,000kg per cm<sup>2</sup> and is furnished with instructions, including suggested tensions.

Cat No.	EDP	No. of Blocks	Description
3047-0	20804	47 Grade "0"	1.005, 1.01 to 1.19 by 0.01mm step,
3047-1	20805	47 Grade "1"	1.2 to 1.9 by 0.1mm step, 1-10 by 1mm step,20-100 by 10mm step
3088-0	20806	88 Grade "0"	1.0005, 1.001 to1.009 by 0.001mm step,
3088-1	20807	88 Grade "1"	1.01 to 1.49 by 0.01mm step, 0.5 to 9.5 by 0.5mm step, 10-100 by 10mm step

682EMZ Saw Tension Gauge	
Cat. No.	EDP
682EMZ	57075

В	Machinists' Precision Shop Tools
<b>Bore Gauges</b>	Micrometers Depth
0	Electronic
C	Depth
<b>Calibration, Accuracy/General Service Information</b> v	Outside
Calipers	Heads
Leg Type	Inside
Slide Type	End Measuring Rods
Dial	Heads & Solid Rods
Electronic	Internal Micrometers
Vernier	Tubular
Combination Squares	Outside
D	Blade-Type
	Can Seam
Depth Gauges	Disc-Type.         7           Insulated Frame.         5
<b>Dividers</b>	Interchangeable Anvil
<b>Durometer</b>	Mechanical
E	Mul-T-Anvil
	Rounded Anvils
<b>Edge Finders</b>	Sheet Metal
G	Special Function
	V-Anvil
<b>Gauge Blocks</b>	Stand 5
Gauges	n.
Crankshaft Distortion Dial/Strain	P
Dial	<b>Parallels</b>
Groove	<b>Pin Vises</b>
Thickness	Precision Shop Tools
Universal Back-Plunger	<b>Punches</b>
"Feeler" Stock/Thickness	
Fillet70	R
Fixed Gauges	Rules
Hole	Precision
Radius	
Screw Pitch	S
Taper	<b>Saw Tension Gauge</b> 87
Thickness	Scribers
н	Pocket
	Squares
Height Gauges	Double
I.	Solid
	Toolmakers' Stainless Steel
Indicators	
Bases	T
Dial	<b>Tap Wrenches</b>
Special Function	Testers
Spindle Squares	Hardness
Electronic	Surface & Hardness
Holders	Surface Roughness
L	Thickness
Levels Precision 76	
FIEUSIUI /h	

9	Combination Squares 62	579	Telescoping Gauges
11H	Combination Squares	C635	Steel Rules
13	Double Squares with hardened blades 64	649	Spindle Square
14	Double Steel Squares	653	Dial Gauge Stands
18	Automatic Centre Punches82	660	Magnetic Base Indicator Holder
26	Firm-Joint Calipers, Outside 80	661	Mini Magnetic Indicator Holder
27	Firm-Joint Calipers, Inside 80	666	Thickness Gauges/"Feeler" Stock
33H	Combination Squares	667	Thickness Gauges/"Feeler" Stock
60	Precision Steel Squares	682EMZ	Saw Tension Gauge
63	Long Range Micrometer Heads	696	Crankshaft Distortion Dial/Strain Gauge
66	Thickness Gauge	733	Electronic Micrometers (w/ output)
70	Pocket Scribers	749	Electronic Micrometer Depth Gauge
73	"Yankee" Inside Calipers	762	Micrometer Heads
79	"Yankee" Outside Calipers79	795	Electronic Micrometers (w/ output) 2
83	"Yankee" Dividers	796	Electronic Micrometers
93	T-Handle Tap Wrenches	798	Electronic Calipers
98	Machinists' Levels	799	Electronic Calipers
SR100	Surface Roughness Tester	800	Square-Head Nail Sets
117	Centre Punches	816	Prick Punches
124	Inside Micrometers	818	Automatic Centre Punches
125	Vernier Calipers	819	Automatic Centre Punches 82
130	Bench Level	823	Tubular Inside Micrometer Sets
154	Adjustable Parallels	827	Edge Finders
156	Screw Pitch Gauge	829	Small Hole Gauges
159	Screw Pitch Gauge	831	Small Hole Gauges
162	Pin Vises	1015	Portable Dial Thickness Gauges
167	Radius/Fillet Gauges	1175	Dial Indicator Groove Gauges
173		1202	
	Thickness Gauges		Dial Calipers
196	Universal Back-Plunger Dial Indicators	2000	Altissimo® Electronic Height Gauges
SR200	Surface Roughness Tester	2900	Electronic Indicators
207	Can Seam Outside Micrometers 9	3015	Portable Dial Thickness Gauge
208	Can Seam Outside Micrometers 9	3020	Toolmakers' Grade Stainless Steel Squares 65
220	Mul-T-Anvil Micrometer	3025	Dial Indicators
222	Sheet Metal Micrometer	3047.0	Precision Gauge Blocks
224	Interchangeable Anvil Micrometers 6	3047.1	Precision Gauge Blocks
234	End Measuring Rods	3081	Dial Indicators
248	Drive Pin Punches	3088.0	Precision Gauge Blocks
2 <del>4</del> 6 256			
	Disc-Type Outside Micrometers	3088.1	Precision Gauge Blocks
263	Micrometer Heads	3089	Dial Bore Gauge
269	Taper Gauges71	3097Z	Precision Level
270	Taper Gauge	3206	Outside Micrometer Stand
272	Fillet or Radius Gauges	3259	Dial & Digital Height Gauges
274	Toolmakers' Inside Calipers	3600	Electronic Indicators
275	Toolmakers' Outside Calipers	3657	Magnetic Indicator Holders
C330	Steel Rules	3732	Electronic Micrometers
384	Steel Parallels	375 <u>2</u> 3751	Electronic Height Gauge
434		3752	
	Combination Squares		Electronic Height Gauges
435	Combination Squares	3753	Electronic Depth Gauges
436	Outside Micrometers 4	3805A	Electronic Durometer53
440	Depth Micrometers	3808	Dial Indicators
444	Micrometers with Insulated Frames5	3809	Dial Indicators
445	Depth Micrometers	3811A	Compact Hardness Tester
449	Micrometer Depth Gauges	3812	Ultrasonic Thickness Tester
460	Micrometer Heads	3814	Analog Bench Hardness Tester50
463	Micrometer Heads	3815	Twin Analog Bench Hardness Tester
467	Thickness Gauges	RS 9.MA1	Rectangular Steel Gauge Block Set
483	V-Anvil Outside Micrometers 8	RS 10.MA	Micrometer Checking Set
AUG		RS 45.MA1	Rectangular Steel Gauge Block Set 86
486	Blade Type Outside Micrometers		
565	Drive Pin Punches	RS 88.MA1	Rectangular Steel Gauge Block Set
565 B565	Drive Pin Punches	RS 88.MA1	Rectangular Steel Gauge Block Set
565	Drive Pin Punches	RS 88.MA1	Rectangular Steel Gauge Block Set
565 B565	Drive Pin Punches	RS 88.MA1 RS 112.MA1 RY 45.MAA	Rectangular Steel Gauge Block Set

Bore Gauges	.36
Calipers & Dividers	.79
Depth Gauges	.26
Fixed Gauges	.69
Gauge Blocks	.86
Height Gauges	.25
Hole Gauges	.34
Indicators & Gauges	.37
Indicators, Dial	.40
Indicators, Electronic	.38
Indicators, Holders	.42
Indicators, Special Function	.44
Levels, Precision	.76
Micrometers, Depth	.15
Micrometers, Electronic Outside	2
Micrometers, End Measuring Rods	.12
Micrometers, Heads	.14
Micrometers, Inside	.17
Micrometers, Mechanical Outside	4
Micrometers, Special Function Outside	7
Parallels	.68
Precision Shop Tools	.75
Precision Gauge Blocks	.86
Rules, Precision	.66
Slide Calipers, Dial	.24
Slide Calipers, Electronic	.20
Slide Calipers, Vernier	.24
Squares, Combination	.60
Squares, Double	.64
Squares, Solid	.65
Testers, Hardness	.50
Testers, Surface Roughness	.55
Testers Thickness	54





#### The L. S Starrett Company

Oxnam Road
Jedburgh
Scotland
TD8 6LR
Tel: +44 (0) 1835 863501

Fax: +44 (0) 1835 863018

sales@starrett.co.uk

#### **How to Order**

For prompt delivery, technical support and assistance, contact your nearest industrial distributor.

#### **Product Demonstration**

All Starrett manufacturing and branch locations and many distributors can demonstrate an array of Starrett products at work. Contact your local distributor to learn more.

www.starrett.co.uk

Product specifications and availability subject to change.

