

AC Capacitors for HID Lighting Applications



Proven EIA-456 Compliant

60,000 Hour Reliability Industry Standard







Genteq Capacitors
Phone: (260) 416-5400

1946 West Cook Road, Fort Wayne, Indiana 46818 USA

Fax: (260) 416-5460 Email: capacitors@regalbeloit.com



Capacitor Application Data Sheet

To ensure correct selection of a capacitor for your application, please provide the information indicated below. This sheet may be duplicated or additional copies may be obtained from RBC.

Of particular importance are the voltages and current waveforms complete with values of voltage and current over a complete cycle. Send this data to your local RBC Sales Representative or directly to:

Genteq Capacitors

1946 West Cook Road Fort Wayne, Indiana 46818 USA

Phone: (260) 416-5400 **Fax**: (260) 416-5460

Email: capacitors@regalbeloit.com

PRIMA	ARY INFORMATION (Essential)	mors@regaine
1.	Application:	
2.	Capacitance:Tolerance:	
3.	Peak Voltage:RMS Voltage:	
4.	Peak Current:RMS Current:	
5.	Transient Voltage:Duration:Freq. Of Occurrence:	
6.	Frequency or Repetition Rate (Hz):Duty Cycle:	
7.	Ambient Temperature:Max.:Min.:	
8.	Capacitor Charge Time:Discharge Time:	
9.	Required Operating Life (Hours):	
10.	Waveforms:	
	Voltage 0	Time
	Current 0	Time
SECOI	NDARY INFORMATION (Provide as Appropriate)	
11.	Physical Size Limitations:	
12.	Mounting Requirements:	
13.	Applicable Specifications:	
14.	Type of Cooling Available:	
15.	Unusual Atmospheric Conditions:	
16.	Other Special Requirements:	
17	Number of Samples Required: 18 Potential Usage:	







Table of Contents

Descriptive Information	02
Product Safety	03
HID Lighting Capacitors – GEM III	
Product Specifications	05
Single Ratings - 1 Section	06
Dual Ratings - 2 Sections	12
100°C Max - Single Ratings - 1 Section	16
100°C Max - Dual Ratings - 2 Section	17
Application Data	18
Outline	21
Mounting Hardware	22
Capacitor Label	24
Other Catalogs	25





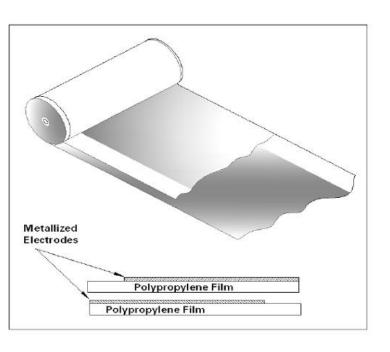


Genteq Capacitors Capacitors for HID Lighting Applications

Metallized film capacitors are unsurpassed in terms of size, weight, performance, and reliability for AC applications. Regal-Beloit brings over 60 year of capacitor manufacturing experience to the product lines described in this publication. These capacitors represent the best in product design for long-term reliability and safe operation. Regal-Beloit's materials, product, and process development work continue to provide capacitor users with outstanding total value.

The GEM III HID Lighting Capacitors are designed specifically for HID Lighting applications where the capacitors are used as part of the ballast circuit for mercury vapor, metal halide, and high-pressure sodium lamps. The units are designed to operate at temperatures up to 90°C, which is the normal requirement for HID ballast capacitors. Due to advances in material technology and breakthroughs in proprietary capacitor manufacturing processes, selected ratings are now available for operation up to 100°C for 60,000 hours.

GEM III Construction



Regal-Beloit's GEM III capacitors are manufactured with high-grade metallized polypropylene film. This film is in the range of 5 to 10 microns thick, depending on the application, voltage, and conditions. The metallized electrode is several hundred angstroms thick.

The film is wound into capacitor rolls on high-speed, high-precision machines. The winding is extremely tight so that there is not enough space between the layers for corona (localized partial electrical discharges) to occur. The rolls are sprayed on both ends with metal to make the connection to the extremely thin edges of the metallized electrodes. This process is critical to the quality and performance of the capacitors.

The rolls are assembled in metal cases, Regal-Beloit's proprietary Dielektrol VI liquid is introduced under vacuum, and the capacitors are sealed. They are then subjected to 100% electrical testing for capacitance, dissipation factor, and high potential electrical withstand, both terminal-to-terminal and terminal-to-case.







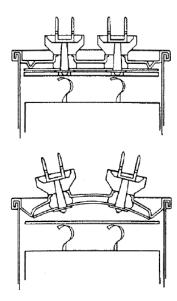
Pressure Sensitive Interrupter

All the capacitors listed in this publication contain Regal-Beloit's Pressure Sensitive Interrupter (PSI). This device, developed by GE, is designed to sense the build-up of pressure within the capacitor if a fault occurs and to interrupt the internal electrical connections before the case can rupture.

The PSI carries U.L.* recognition for applications where the specified fault currents are not exceeded. The fault current is the maximum current that is available from the circuit to flow through the capacitor if the capacitor were to become a short circuit with zero impedance. It is the responsibility of the capacitor user to determine what the available fault current is for a particular application.

In the Catalog Number listings a four character U.L. Code, Pxxx, is given. This number is part of the listing for Regal-Beloit in U.L. File No. E322597. When applying to U.L. for approvals or recognition of equipment using these capacitors refer to the Pxxx number and not the Catalog Number of the capacitor in question.

Proper operation of the PSI requires that the cover be able to expand without restriction. The following mounting considerations should be noted in mounting the these capacitors.



*Underwriter's Laboratory



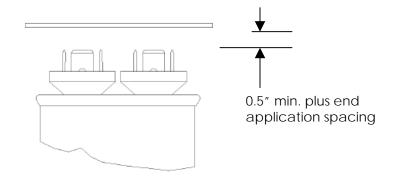




Mounting Considerations

Vertical Clearance

There must be sufficient clearance between the tops of the terminals (and/or the assembled wire connectors) and a plane perpendicular to the capacitor terminals. This clearance must be at least 0.5 inches plus the electrical spacing requirements of the end application.

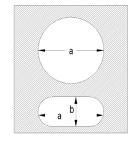


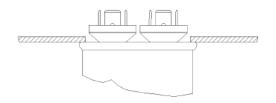
Cut-Out Clearance

In certain instances, capacitors are mounted with the top of the capacitors case resting against the chassis and the terminals protruding through the chassis. Care must be taken to see that the cutout in the chassis is large enough. The following dimensions are recommended.

Case Style	а	b
А	2.00	1.00
В	2.25	1.25
С	2.50	1.62
D	3.25	1.62

Case Style	а
Р	1.62
S	1.88
T	2.38











HID Lighting Capacitors – GEM III

280, 330, 400, 480, 540, and 580 VAC

This capacitor series is **designed specifically for the HID Lighting applications** where the capacitors are used as part of the ballast circuit for mercury vapor, metal halide, and high-pressure sodium lamps. The units are designed to **operate at up to 90°C**, which is the normal requirement for HID ballast capacitors. Due to advances in material technology and breakthroughs in proprietary capacitor manufacturing processes, **selected ratings** are now available for operation up to **100°C** for 60,000 hours. If there are **any questions** regarding the correct application of these products, please **contact your RBC sales representative**.

SPECIFICATIONS:

Available Capacitance Range: 5 to 60µF

Capacitance Tolerance: ±3%

Capacitance Variation with Temperature: See Chart L-3 on page 20.

Rated Voltage: See Rating Tables.

Leakage Current: 30µA maximum

Frequency: 50/60 Hz.

Operating Temperature: -40°C to +90°C and up to 100°C MAX on selected ratings

(See page 16 & 17)

Storage Temperature: -40°C to +90°C

Operating Life: 60,000 hours with 90% survival

Dissipation Factor: 0.1% maximum

Case Material/Finish: Unpainted Aluminum case, terne plate steel cover.

Terminations: 'Combo' terminal: 0.250" x 0.031" quick connect blades

plus a solderable fork on each terminal.

Dielectric Fluid: Dielektrol VI

Internal Protection:

UL recognized Pressure Sensitive Interrupter. The UL Code
Numbers in the Ratings Tables are the numbers listed under

Regal-Beloit's UL File No. E322597. When including these capacitors in a UL submittal, use this 'Pxxx' numbers **not** the Catalog Number. The generic UL designations corresponding to the Regal-Beloit numbers are given below. This number includes the Available Fault Current (AFC) ratings. All these capacitors are capable of interrupting

available fault currents of up to 10,000 amperes.

Case Style	RBC Code	Generic UL Code
Α	P921	A10000AFC
В	P922	B10000AFC
С	P923	C10000AFC
D	P924	D10000AFC
Р	P965	P10000AFC
S	P968	S10000AFC

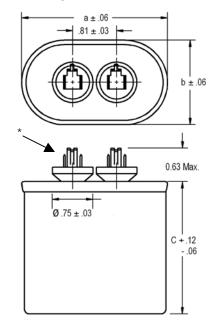




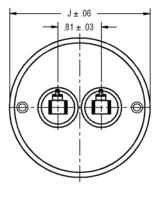
HID Lighting Capacitors - GEM III Single Ratings - 1 Section

Voltage	Capacitance	Catalog	Case	Base	Can	Height	UL
(VAC)	(μF)	Number	Style	Size (in.)	Туре	C (in.)	Code
	6.0	97F6801	А	1.25	Oval	2.12	P921
	8.0	97F6857	А	1.25	Oval	2.88	P921
	10.0	97F6858	А	1.25	Oval	2.88	P921
	10.0	97F6805	В	1.50	Oval	2.12	P922
	12.0	97F6871	А	1.25	Oval	3.88	P921
	15.0	97F6860	В	1.50	Oval	2.88	P922
	17.5	97F6812	В	1.50	Oval	2.88	P922
	20.0	97F6861	В	1.50	Oval	3.88	P922
	20.0	97F6862	С	1.75	Oval	2.88	P923
	22.5	97F6855	В	1.50	Oval	3.88	P922
	24.0	97F6873	В	1.50	Oval	3.88	P922
	24.0	97F6864	С	1.75	Oval	2.88	P923
	26.0	97F6868	В	1.50	Oval	2.88	P922
	28.0	97F6824	В	1.50	Oval	3.88	P922
	28.0	97F6823	С	1.75	Oval	2.88	P923
280	29.0	97F6846	В	1.50	Oval	3.88	P922
\sim	34.0	97F6854	В	1.50	Oval	3.88	P922
7	35.0	97F6865	С	1.75	Oval	3.88	P923
	40.0	97F6866	С	1.75	Oval	3.88	P923
	42.0	97F6869	В	1.50	Oval	3.88	P922
	45.0	97F6850	С	1.75	Oval	3.88	P923
	48.0	97F6836	С	1.75	Oval	3.88	P923
	48.0	97F6872	D	2.00	Oval	2.88	P924
	52.0	97F6867	D	2.00	Oval	3.88	P924
	22.5	97F6516	Р	1.75	Round	2.88	P965
	24.0	97F6522	Р	1.75	Round	2.88	P965
	30.0	97F6533	Р	1.75	Round	3.88	P965
	35.0	97F6538	Р	1.75	Round	3.88	P965
	38.0	97F6509	Р	1.75	Round	3.88	P965
	40.0	97F6530	Р	1.75	Round	3.88	P965
	45.0	97F6540	S	2.00	Round	3.88	P968
	48.0	97F6541	S	2.00	Round	3.88	P968

Case Style A, B, C, and D



Case Style P, S, and T



_		0.63 Max.
	Ø .75 ± .03	C + .12 06
-		<u> </u>

Case Style	a	b
Α	2.16	1.31
В	2.69	1.56
С	2.91	1.91
D	3.66	1.97

Case Style	K	J
Р	1.75	1.88
S	2.00	2.12

*(2) .250 x .031 Blades & Fork per terminal

*It is Regal-Beloit's goal to serve you with the most cost effective and highest quality capacitor designs. Standardization to the catalog type shown is a major program at Regal-Beloit. However, Regal-Beloit remains sensitive to your needs and requirements, and will continue to offer the above ratings (and more) in case configurations to meet your application(s).





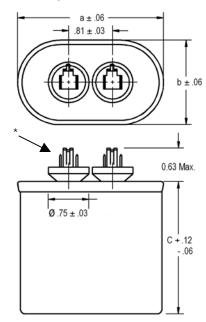
- K ± .06 -



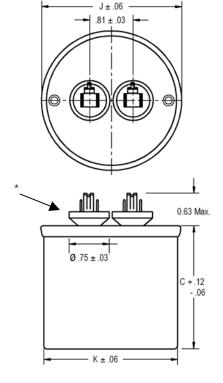
HID Lighting Capacitors - GEM III

Single Ratings - 1 Section

Case Style A, B, C, and D



Case Style P, S, and T



Voltage	Capacitance	Catalog	Case	Base	Can	Height	UL
(VAC)	(μF)	Number	Style	Size (in.)	Туре	C (in.)	Code
	2.5	97F6788	A	1.25	Oval	2.12	P921
	5.0	97F6764	A	1.25	Oval	2.88	P921 P921
	6.0	97F6765	A	1.25	Oval	2.88	
	7.0	97F6766	A	1.25	Oval	2.88	P921
	8.0	97F6703	A	1.25	Oval	2.88	P921
	10.0	97F6763	A	1.25	Oval	3.88	P921
	10.0	97F6767 97F6762	B B	1.50	Oval	2.88	P922
	11.0			1.50	Oval	2.88	P922
	12.0	97F6746	A	1.25	Oval	3.88	P921
	12.0	97F6760	В	1.50	Oval	2.88	P922
	13.0	97F6708	В	1.50	Oval	2.88	P922
	13.5	97F6749	B B	1.50	Oval	2.88	P922 P922
	14.0	97F6768		1.50	Oval	2.88	
	15.0	97F6758	В	1.50	Oval	3.88	P922
	16.0	97F6769	В	1.50	Oval	3.88	P922
	17.5	97F6761	В	1.50	Oval	3.88	P922
	17.5 18.0	97F6770 97F6771	C B	1.75 1.50	Oval Oval	2.88 3.88	P923 P922
	18.0	97F6779	С	1.75	Oval	2.88	P923
0	19.0	97F6715	В	1.50	Oval	3.88	P922
30	20.0 21.0	97F6716 97F6745	B B	1.50 1.50	Oval Oval	3.88 3.88	P922 P922
Š		97F6745 97F6773	С				P922 P923
•	22.5 24.0	97F6773 97F6759	В	1.75 1.50	Oval Oval	3.88 3.88	P923 P922
	24.0	97F6739 97F6774	С	1.75	Oval	3.88	P922 P923
	26.0	97F6774 97F6755	В	1.75	Oval	3.88	P923 P922
	28.0	97F6776	С	1.75	Oval	3.88	P923
	29.0	97F6780	C	1.75	Oval	3.88	P923
	30.0	97F6726	C	1.75	Oval	3.88	P923
	32.0	97F6727	C	1.75	Oval	3.88	P923
	34.0	97F6757	C	1.75	Oval	3.88	P923
	36.0	97F6784	C	1.75	Oval	3.88	P923
	45.0	97F6778	D	2.00	Oval	3.88	P924
			Б				DO/F
	7.0	97F6531	P P	1.75	Round	2.88	P965
	8.0 10.0	97F6518 97F6515	<u>Р</u>	1.75 1.75	Round Round	2.88 2.88	P965 P965
			P P				
	14.0	97F6506	<u>Р</u>	1.75	Round	2.88	P965 P965
	15.0	97F6504	P P	1.75	Round	2.88	P965 P965
	16.0 17.5	97F6519 97F6505	<u>Р</u>	1.75 1.75	Round Round	2.88	P965 P965
			<u>Р</u>			2.88	P965 P965
	24.0 28.0	97F6537 97F6521	<u>Р</u>	1.75 1.75	Round Round	3.88 3.88	P965 P965
	∠0.∪	7/10021	Г	1.70	Kouria	3.00	F 700

Case Style	а	b
А	2.16	1.31
В	2.69	1.56
С	2.91	1.91
D	3.66	1.97

Case Style	K	٦
Р	1.75	1.88
S	2.00	2.12

*(2) .250 x .031 Blades & Fork per terminal



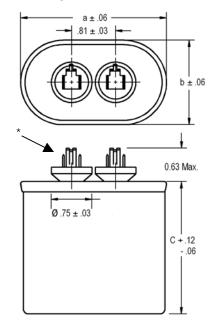




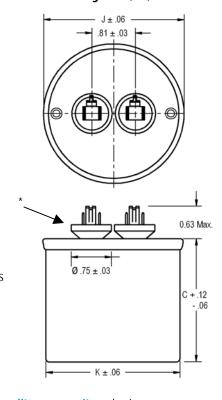
HID Lighting Capacitors – GEM III Single Ratings – 1 Section

Voltage (VAC)	Capacitance (µF)	Catalog Number	Case Style	Base Size (in.)	Can Type	Height C (in.)	UL Code
	7.5	97F6656	А	1.25	Oval	3.88	P921
	10.0	97F6601	Α	1.25	Oval	3.88	P921
	10.0	97F6606	В	1.50	Oval	2.88	P922
	12.0	97F6659	В	1.50	Oval	3.88	P922
	12.0	97F6660	С	1.75	Oval	2.88	P923
	13.0	97F6698	В	1.50	Oval	3.88	P922
	14.0	97F6661	С	1.75	Oval	2.88	P923
_	15.0	97F6602	В	1.50	Oval	3.88	P922
	15.0	97F6621	С	1.75	Oval	2.88	P923
400	18.0	97F6658	С	1.75	Oval	2.88	P923
4	24.0	97F6622	С	1.75	Oval	3.88	P923
	24.0	97F6623	D	2.00	Oval	2.88	P924
	26.0	97F6926	В	1.50	Oval	3.88	P922
	10.0	97F6526	Р	1.75	Round	2.88	P965
	14.0	97F6539	Р	1.75	Round	2.88	P965
	15.0	97F6517	Р	1.75	Round	2.88	P965
	24.0	97F6535	Р	1.75	Round	3.88	P965
	26.0	27L709	S	2.00	Round	3.88	P968

Case Style A, B, C, and D



Case Style P, S, and T



Case Style	а	b
Α	2.16	1.31
В	2.69	1.56
С	2.91	1.91
D	3.66	1.97

Case Style	K	J
Р	1.75	1.88
ς	2.00	2 12

*(2) .250 x .031 Blades & Fork per terminal



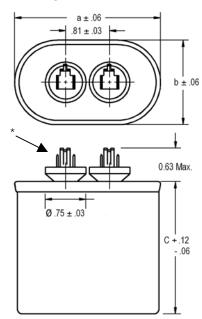




HID Lighting Capacitors – GEM III

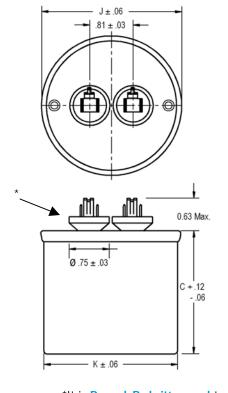
Single Ratings - 1 Section

Case Style A, B, C, and D



Voltage (VAC)	Capacitance (µF)	Catalog Number	Case Style	Base Size (in.)	Can Type	Height C (in.)	UL Code
	3.0	97F6676	А	1.25	Oval	2.88	P921
	4.0	97F6677	Α	1.25	Oval	2.88	P921
	4.5	97F6678	А	1.25	Oval	2.88	P921
	5.0	97F6681	А	1.25	Oval	2.88	P921
	6.5	97F6695	А	1.25	Oval	3.88	P921
	8.5	97F6692	В	1.50	Oval	2.88	P922
	10.0	97F6907	В	1.50	Oval	3.88	P922
\approx	12.0	97F6674	В	1.50	Oval	3.88	P922
480	14.0	97F6673	В	1.50	Oval	3.88	P922
7	15.0	97F6685	В	1.50	Oval	3.88	P922
	16.0	97F6675	С	1.75	Oval	3.88	P923
	20.0	97F6694	С	1.75	Oval	3.88	P923
	21.0	97F6683	С	1.75	Oval	3.88	P923
	24.0	97F6680	С	1.75	Oval	3.88	P923
	24.0	97F6679	D	2.00	Oval	2.88	P924
	28.0	97F6918	С	1.75	Oval	4.75	P923

Case Style P, S, and T



Case Style	а	b
А	2.16	1.31
В	2.69	1.56
С	2.91	1.91
D	3.66	1.97

Ī	Case Style	K	J
Ī	Р	1.75	1.88
Γ	S	2.00	2.12

*(2) .250 x .031 Blades & Fork per terminal



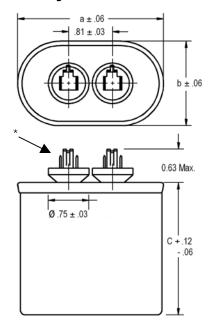




HID Lighting Capacitors – GEM III Single Ratings – 1 Section

Voltage (VAC)	Capacitance (µF)	Catalog Number	Case Style	Base Size (in.)	Can Type	Height C (in.)	UL Code
	7.5	27L176	В	1.50	Oval	2.88	P962
	10.5	97F6935	С	1.75	Oval	2.88	P963
	13.0	97F6924	В	1.50	Oval	3.88	P962
	16.0	97F6919	С	1.75	Oval	3.88	P963
	16.0	97F6920	В	1.50	Oval	3.88	P962
40	18.0	97F6933	С	1.75	Oval	3.88	P963
27	22.5	97F6951	С	1.75	Oval	4.75	P963
L D,	22.5	97F6956	D	2.00	Oval	3.88	P964
	26.0	97F6934	D	2.00	Oval	3.88	P964
	32.0	97F6923	D	2.00	Oval	3.88	P964
	35.0	97F6940	D	2.00	Oval	4.75	P964
	36.0	97F6952	D	2.00	Oval	4.75	P964

Case Style A, B, C, and D



Case Style	а	b
Α	2.16	1.31
В	2.69	1.56
С	2.91	1.91
D	3.66	1.97

*(2) .250 x .031 Blades & Fork per terminal



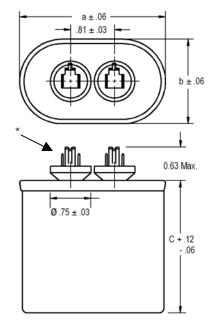




HID Lighting Capacitors – GEM III

Single Ratings - 1 Section

Case Style A, B, C, and D



Voltage (VAC)	Capacitance (µF)	Catalog Number	Case Style	Base Size (in.)	Can Type	Height C (in.)	UL Code
	8.0	27L791	В	1.50	Oval	3.88	P962
	10.0	97F6930	В	1.50	Oval	3.88	P962
	14.5	97F6948	В	1.50	Oval	3.88	P962
∞	20.0	97F6931	С	1.75	Oval	4.75	P963
2	21.0	97F6946	С	1.75	Oval	4.75	P963
	24.0	97F6945	С	1.75	Oval	4.75	P963
	26.0	97F6921	С	1.75	Oval	4.75	P963

Case Style	а	b
А	2.16	1.31
В	2.69	1.56
С	2.91	1.91
D	3.66	1.97

*(2) .250 x .031 Blades & Fork per terminal



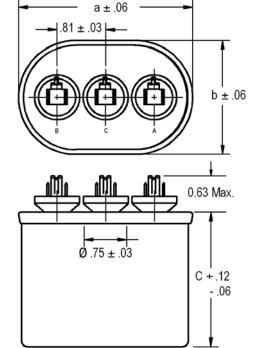




HID Lighting Capacitors – GEM III Dual Ratings – 2 Sections

Voltage	Capac	itance	Catalog	Case	Base	Can	Height	UL
(VAC)	Main (µF)	Aux (μF)	Number	Style	Size (in.)	Туре	C (in.)	Code
	8.5	3.5	27L382	С	1.75	Oval	2.12	P923
	18.0	6.0	27L430	С	1.75	Oval	2.88	P923
	18.0	10.0	97F6890	С	1.75	Oval	2.88	P923
	20.0	8.0	25L6755	С	1.75	Oval	2.88	P923
	20.0	12.0	97F6880	С	1.75	Oval	2.88	P923
	20.0	15.0	97F6878	С	1.75	Oval	3.88	P923
	22.0	7.0	27L432	С	1.75	Oval	2.88	P923
	24.0	4.0	97F6691	С	1.75	Oval	2.88	P923
	24.0	8.0	97F6882	С	1.75	Oval	2.88	P923
0	24.0	11.0	27L724	С	1.75	Oval	3.88	P923
$\overset{\smile}{\infty}$	27.0	8.0	97F6886	С	1.75	Oval	3.88	P923
2	28.0	7.0	27L442	С	1.75	Oval	2.88	P923
	33.0	15.0	97F6884	С	1.75	Oval	3.88	P923
	35.0	13.0	25L6753	С	1.75	Oval	3.88	P923
	35.0	20.0	27L55	D	2.00	Oval	3.88	P924
	36.0	12.0	97F6885	С	1.75	Oval	3.88	P923
	36.0	20.0	97F6883	С	1.75	Oval	4.75	P923
	38.0	17.0	97F6887	С	1.75	Oval	3.88	P923
	40.0	15.0	27L573	С	1.75	Oval	3.88	P923
	42.0	14.0	97F6881	С	1.75	Oval	3.88	P923
	42.0	22.0	27L705	D	2.00	Oval	3.88	P924

Case Style C and D



Case Style	а	b
С	2.91	1.91
D	3.66	1.97

MAIN SECTION: C to A

AUXILIARY SECTION: B to C



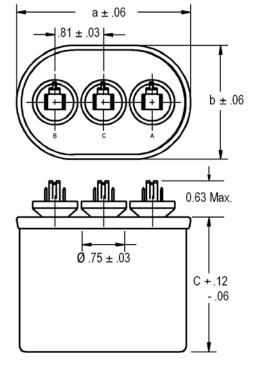




HID Lighting Capacitors – GEM III Dual Ratings – 2 Sections

Voltage	Capac	itance	Catalog	Case	Base	Can	Height	UL
(VAC)	Main (µF)	Aux (μF)	Number	Style	Size (in.)	Туре	C (in.)	Code
	19.0	7.0	27L630	С	1.75	Oval	2.88	P923
	20.0	8.0	27L401	С	1.75	Oval	3.88	P923
	24.0	8.0	27L402	С	1.75	Oval	3.88	P923
	24.0	11.0	27L590	С	1.75	Oval	3.88	P923
00	25.0	10.0	27L470	С	1.75	Oval	3.88	P923
3(26.0	9.0	27L400	С	1.75	Oval	3.88	P923
(,,	35.0	15.0	27L591	С	1.75	Oval	4.75	P923
	35.0	16.0	27L413	С	1.75	Oval	4.75	P923
	37.0	11.0	27L444	С	1.75	Oval	4.25	P923
	45.0	19.0	27L727	D	2.00	Oval	4.75	P924

Case Style C and D



Case Style	а	b
С	2.91	1.91
D	3.66	1.97

MAIN SECTION: C to A

AUXILIARY SECTION: B to C



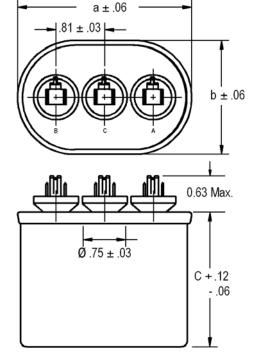




HID Lighting Capacitors – GEM III Dual Ratings – 2 Sections

Voltage	Capac	itance	Catalog	Case	Base	Can	Height	UL
(VAC)	Main (µF)	Aux (μF)	Number	Style	Size (in.)	Туре	C (in.)	Code
	9.5	6.5	27L543	С	1.75	Oval	2.88	P923
	10.5	8.0	27L542	С	1.75	Oval	2.88	P923
	11.5	7.0	27L850	С	1.75	Oval	3.88	P923
	14.0	10.5	27L541	С	1.75	Oval	2.88	P923
0	15.0	11.0	27L539	С	1.75	Oval	3.88	P923
33	16.5	11.5	27L540	С	1.75	Oval	3.88	P923
3	18.0	10.0	27L827	С	1.75	Oval	3.88	P923
	33.0	15.0	27L476	D	2.00	Oval	3.88	P924
	39.0	13.0	27L600	C	1.75	Oval	4.75	P923
	45.0	19.0	27L562	C	1.75	Oval	5.75	P923

Case Style C and D



Case Style	а	b
С	2.91	1.91
D	3.66	1.97

MAIN SECTION: C to A

AUXILIARY SECTION: B to C





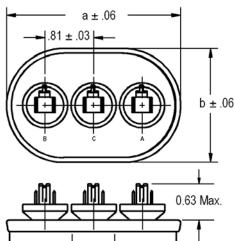


HID Lighting Capacitors - GEM III

Dual Ratings - 2 Sections

Voltage	Capac	itance	Catalog	Case	Base	Can	Height	UL
(VAC)	Main (µF)	Aux (µF)	Number	Style	Size (in.)	Туре	C (in.)	Code
	7.0	3.0	25L6252	С	1.75	Oval	2.12	P923
	8.0	2.0	97F6960	С	1.75	Oval	2.12	P923
	10.0	5.0	27L589	С	1.75	Oval	2.88	P923
	11.5	3.0	97F6927	С	1.75	Oval	2.88	P923
	12.0	12.0	97F6950	С	1.75	Oval	3.88	P923
	15.0	6.0	27L865	С	1.75	Oval	3.88	P923
	15.0	7.5	27L797	С	1.75	Oval	3.88	P923
	15.0	9.0	27L973	С	1.75	Oval	3.88	P923
	15.0	10.0	27L427	С	1.75	Oval	2.88	P923
400	16.0	10.0	27L531	С	1.75	Oval	3.88	P923
1	17.0	7.0	27L443	С	1.75	Oval	3.88	P923
7	20.0	4.0	27L729	С	1.75	Oval	3.88	P923
	20.0	6.0	27L480	С	1.75	Oval	3.88	P923
	20.0	8.0	27L576	С	1.75	Oval	3.88	P923
	24.0	10.0	27L853	С	1.75	Oval	3.88	P923
	24.0	15.0	27L428	С	1.75	Oval	3.88	P923
	26.0	15.0	27L53	С	1.75	Oval	3.88	P923
	30.0	18.0	27L68	D	2.00	Oval	3.88	P924
	35.0	24.0	27L862	D	2.00	Oval	3.88	P924
	42.0	22.0	27L667	D	2.00	Oval	3.88	P924

Case Style C and D



Case Style	а	b
С	2.91	1.91
D	3.66	1.97

0.63 Max. Ø .75 ± .03 C + .12 - .06

MAIN SECTION: C to A

AUXILIARY SECTION: B to C



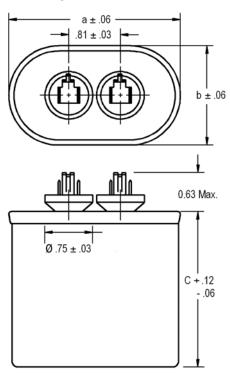




HID Lighting Capacitors – GEM III 100°C Max – Single Ratings – 1 Section

Voltage	Capacitance	Catalog	Case	Base	Can	Height	UL
(VAC)	(μF)	Number	Style	Size (in.)	Туре	C (in.)	Code
280	48.0	27L7000	С	1.75	Oval	3.88	P923
330	14.0	27L7002	А	1.25	Oval	3.12	P921
330	26.0	27L7003	С	1.75	Oval	2.88	P923
360	24.0	27L7004	С	1.75	Oval	3.12	P923
400	10.0	27L7001	С	1.75	Oval	2.88	P922
400	24.0	27L7009	C	1.75	Oval	3.12	P923

Case Style A and C



Case Style	а	b
Α	2.16	1.31
С	2.91	1.91



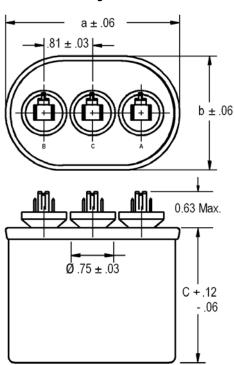




HID Lighting Capacitors – GEM III 100°C Max – Dual Ratings – 2 Sections

Ī	Voltage	Capacitance		Catalog	Case	Base	Can	Height	UL
l	(VAC)	Main (µF)	Aux. (μF)	Number	Style	Size (in.)	Туре	C (in.)	Code
ľ	280	36.0	12.0	27L7005	С	1.75	Oval	3.88	P923
ľ	330	11.0	6.0	27L7008	С	1.75	Oval	3.88	P923
ı	330	18.0	8.0	271 7007		1 75	Oval	2.88	P923

Case Style C



Case Style	а	b
С	2.91	1.91
D	3.66	1.97

MAIN SECTION: C to A

AUXILIARY SECTION: B to C

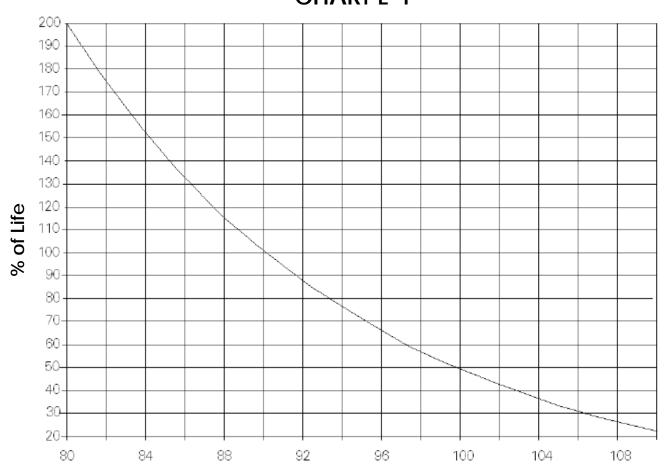






LIFE vs TEMPERATURE





Temperature (Degrees °C)

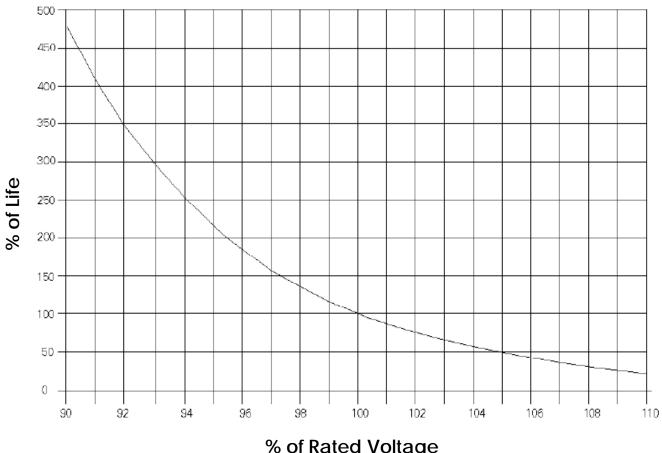






LIFE vs VOLTAGE

CHART L-2



% of Rated Voltage

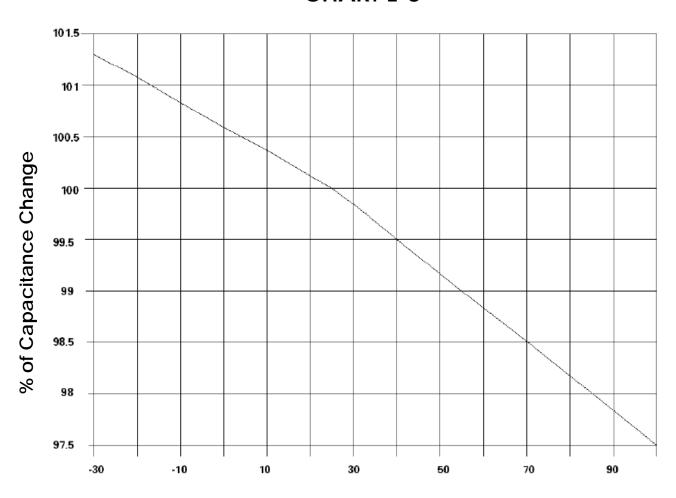






% CAPACITANCE vs. TEMPERATURE

CHART L-3

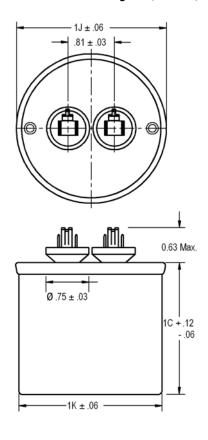


Temperature (Degrees °C)





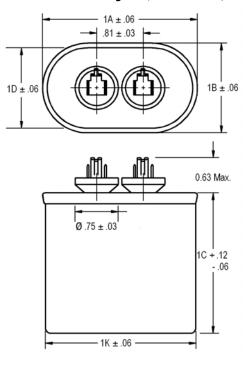
Round Case Style (P, S, T)



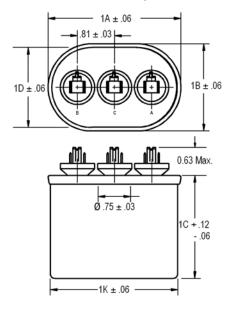
Oval		Dimensions			
Case Style		1A	1B	1D	1K
А	Oval	2.16	1.31	1.21	2.06
В	Oval	2.69	1.56	1.47	2.58
С	Oval	2.91	1.91	1.81	2.81
D	Oval	3.66	1.97	1.88	3.56
С	Dual Oval	2.91	1.91	1.81	2.81
D	Dual Oval	3.66	1.97	1.88	3.56

Round		Dimensions			
Case Style		1K			1J
Р	Round	1.75			1.88
S	Round	2.00			2.12
T	Round	2.50			2.62

Oval Case Style (A, B, C, D)



Dual Oval Case Style (C and D)



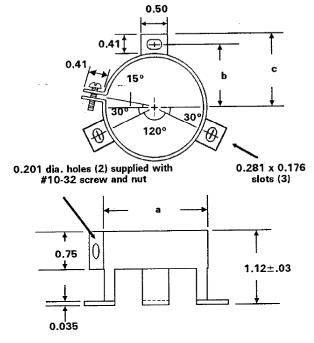




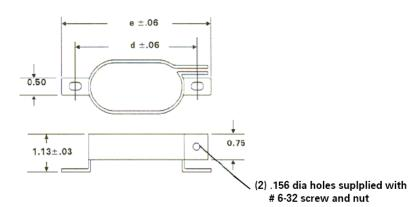


UNIVERSAL WRAP AROUND BRACKETS - Round Cases

Case Style	Bracket Part Number	а	b	С
Р	M295A601631	1.75	1.12	1.31
S	M295A601632	2.00	1.25	1.44
T	M295A601633	2.50	1.50	1.69



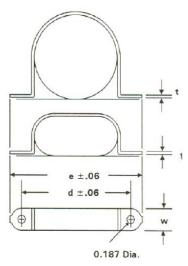
UNIVERSAL WRAP AROUND BRACKETS - Oval Cases



Case Style	Bracket Part Number	d	е
А	M128A2244AC21	2.69	3.13
В	M128A2244AB25	3.27	3.70
С	M128A2244AB22	3.44	3.88
D	M128A2244AB23	4.19	4.63

WRAP AROUND BRACKETS - Oval & Round Cases

Case Style	Bracket Part Number	d	е	w	t
Α	M982706521	2.56	2.94	0.50	0.02
В	M982706531	3.06	3.50	0.63	0.02
С	M614A30161	3.31	3.81	0.75	0.03
D	M614A30151	4.06	4.56	0.75	0.03
Р	M279A723524	2.50	2.88	0.75	0.04
S	M279A723522	2.75	3.12	0.75	0.04
T	M279A723523	3.25	3.62	0.75	0.04





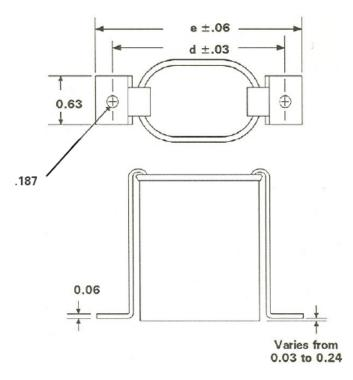




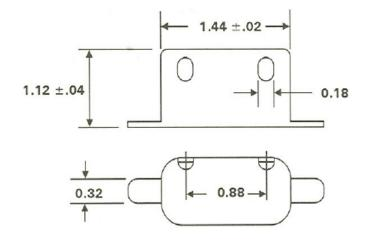
FOOTED BRACKETS - Oval & Round Cases

Case Height	Bracket Part Number
J	
2.12	M302C920210
2.88	M302C920113
3.88	M302C920115
4.75	M302C920116
5.75	M302C920209

Case Style	d	е
Α	2.56	3.00
В	3.13	3.56
С	3.38	3.81
D	4.13	4.56
Р	2.33	2.76
S	2.57	3.00
T	3.07	3.50

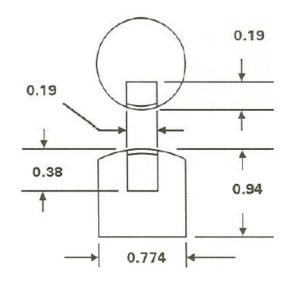


PROTECTIVE BOOT



Boot Part Number	Temperature Rating
M614A52721	60°C
M178A374421	105°C

PROTECTIVE CAP




Cap Part Number	M115A155223



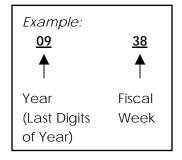






- 1. Product / Brand
- 2. Genteg Catalog Model Number
- 3. Capacitance in Micro-Farads
- 4. Tolerance
- UL Designation Including
 Available Fault Current (AFC) Rating
- 6. Genteq Product Name of Dielectric Fluid
- 7. Customer Part Number and Bar Code
- 8. AC Voltage Rating
- 9. Frequency
- 10. Manufacturing WIP Job Number
- 11. RoHS Compliant / No PCBs Statement
- 12. RoHs Compliant Logo
- 13. Self-Healing Symbol
- 14. UL Approved Logo

- 15. Data Matrix Bar Code
- 16. Manufacturing Date Code



- 17. Label Sequence Number
- Canadian Standards Association Approved Logo
- 19. Temperature Rating
- 20. Country of Origin
- 21. Label Part Number (Internal)







AVAILABLE REGAL-BELOIT COMPONENT CAPACITOR PUBLICATIONS				
Publication	Description	Replaces		
GTC-001	AC Capacitors for Motor Run Applications	CPD-510		
GTC-002	AC Capacitors for HID Lighting Applications	CPD-511		
GTC-003	Capacitors for AC and DC General Purpose Applications	CPD-512		
GTC-004	Screw Terminal Electrolytic Capacitors	CPD-517		
GTC-005	Snubber, High Current DC, and Switching Capacitors	CPD-518, 519, 520		
GTC-006	Dry Capacitors	New Pub.		
GTC-007	Snap-In Electrolytic Capacitors	New Pub.		
PLC-001	PROLINE Capacitors	New Pub.		

Please contact your local Regal-Beloit Sales Representative for further information.

Call or write directly to:

Genteq Capacitors

1946 West Cook Road Fort Wayne, Indiana 46818 USA

Phone: (260) 416-5400 **Fax**: (260) 416-5460

Email: capacitors@regalbeloit.com











Genteq Capacitors

1946 West Cook Road, Fort Wayne, Indiana 46818 USA

Phone: (260) 416-5400 Fax: (260) 416-5460 Email: capacitors@regalbeloit.com

www.genteqcapacitors.com

EGAL