Single Turn Trimmer

Model 93

Features:

- 1/2" diameter
- Single turn
- Cermet





Electrical

Standard Resistance Range, Ohms	20 to 2Meg
Standard Resistance Tolerance	±10% (<100 0hms = ±20%)
Input Voltage, Maximum	200 Vdc or rms not to exceed power rating
Slider Current, Maximum	100mA or within rated power, whichever is less
Power Rating, Watts	1.0 at 70°C derating to 0 at 125°C
End Resistance, Maximum	2 Ohms
Actual Electrical Travel, Nominal	270°
Dielectric Strength	900 Vrms
Insulation Resistance, Minimum	1,000 Megohms
Resolution	Essentially infinite
Contact Resistance Variation, Maximum	1% or 1 Ohm, whichever is greater

Environmental

Seal	85°C Fluorinert® (No Leaks)
Temperature Coefficient, Maximum	±100ppm/°C
Operating Temperature Range	-55°C to +125°C
Thermal Shock	5 cycles, -55°C to +125°C (1% ΔRT, 1% ΔVR)
Moisture Resistance	Ten 24 hour cycles (1% ΔRT, IR 100 Megohms Min.)
Shock, 6ms Sawtooth	100G's (1% ΔRT, 1% ΔVR)
Vibration	20G's, 10 to 2,000 Hz (1% ΔRT, 1% ΔVR)
High Temperature Exposure	250 hours at 125°C (2% ΔRT, 2% ΔVR)
Rotational Life	200 cycles (3% ΔRT)
Load Life at 1.0 Watts	1,000 hours at 70°C (2% ΔRT)
Resistance to Solder Heat	260°C for 10 sec. (1% ΔRT)

Mechanical

Mechanical Stops	24 ozin.
Stop Strength	1.5 lbin. (0.169 N-m)
Torque, Starting Maximum	5 ozin. (0.035 N-m)
Weight, Nominal	.052 oz. (1.5 grams)

General Note

TT Electronics reserves the right to make changes in product specification without notice or liability. All information is subject to TT Electronics' own data and is considered accurate at time of going to print.

TT Electronics | BI Technologies Circulo de la Amistad #102 PIMSA IV Mexicali B.C. Mexico C.P 21210 Ph: + 1 (714) 447-2345 www.ttelectronics.com/bi-technologies

Single Turn Trimmer

Model 93

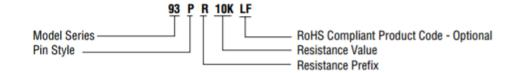


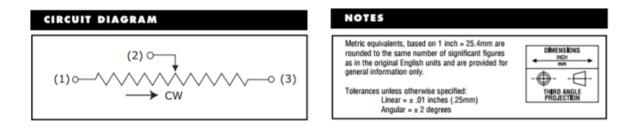
Packaging Information

Standard: Boxes Capacity = 50 units

Ordering Information







General Note

TT Electronics reserves the right to make changes in product specification without notice or liability. All information is subject to TT Electronics' own data and is considered accurate at time of going to print.

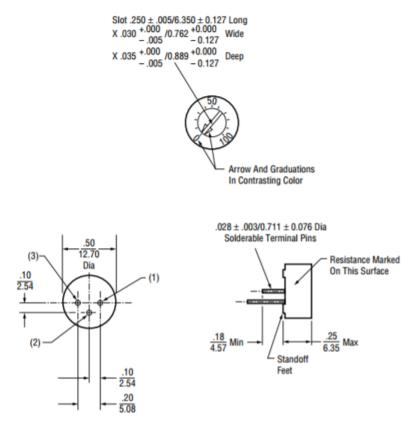
TT Electronics | BI Technologies Circulo de la Amistad #102 PIMSA IV Mexicali B.C. Mexico C.P 21210 Ph: + 1 (714) 447-2345 www.ttelectronics.com/bi-technologies

Single Turn Trimmer

Model 93



Outline Drawings



STANDARD RESISTANCE VALUES, OHMS

20	200	2K	20K	100K	500K	
50	500	5K	25K	200K	1Meg	
100	1K	10K	50K	250K	2Meg	

General Note

TT Electronics reserves the right to make changes in product specification without notice or liability. All information is subject to TT Electronics' own data and is considered accurate at time of going to print.

TT Electronics | BI Technologies Circulo de la Amistad #102 PIMSA IV Mexicali B.C. Mexico C.P 21210 Ph: + 1 (714) 447-2345 www.ttelectronics.com/bi-technologies