## Power Rocker and Lever Handle Switches



#### Features/Benefits

- Thermoset UL 94V-0 housing
- Rugged construction
- Variety of actuator and termination options
- RoHS compliant

### **Typical Applications**

- Small equipment
- Shut-off switch



#### **Specifications**

CONTACT RATING: 9201 Model: 6 AMPS @ 120 V AC or 28 V DC; 3 AMPS @ 250 V AC. 9221 Model: 10 AMPS @ 125 V AC or 28 V DC; 5 AMPS @ 250 V AC.

ELECTRICAL LIFE: 25,000 make-and-break cycles at full load.

CONTACT RESISTANCE: Below 10 m  $\Omega$  typ. initial @

2-4 V DC, 100 mA.

INSULATION RESISTANCE:  $10^9 \Omega$  min.

DIELECTRIC STRENGTH: 2,500 Vrms min. @ sea level.

OPERATING TEMPERATURE: -30°C to 85°C.

SOLDERABILITY: Per MIL-STD-202F method 208D, or EIA RS-186E method 9 (1 hour steam aging).

NOTE: Any models supplied with Q contact material are RoHS compliant.

**NOTE**: Specifications and materials listed above are for switches with standard options. For information on specific and custom switches, consult Customer Service Center.

#### **Materials**

CASE: Diallyl phthalate (DAP) (UL 94V-0).

ACTUATOR: Nylon, black standard.

FRAME-REAR MOUNT OPTIONS: Spring steel, black.

BUSHING: Brass, nickel plated. HOUSING: Stainless steel.

SWITCH SUPPORT: Brass or steel, matte-tin plated.

MOUNTING BRACKET: Stainless steel.

END CONTACTS: 9201 Model: Coin silver, silver plated.

9221 Model: Silver cadmium oxide.

CENTER CONTACTS: Copper alloy, silver plated

ALL TERMINALS: 9201 Model: Copper alloy, silver plated. 9221 Model: Copper alloy, matte-tin plated.

TERMINAL SEAL: Epoxy.

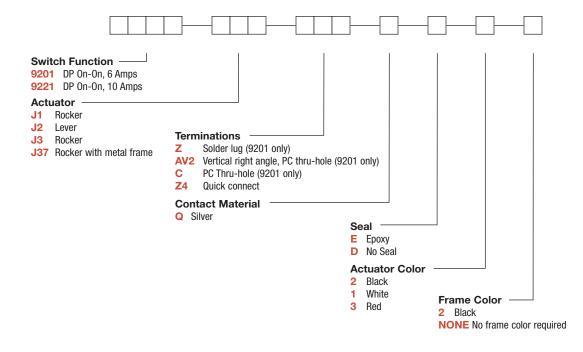
Service Center.

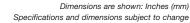
HARDWARE: Nut, Screw & Lockwasher: Stainless steel. Standoff: Nylon standard, aluminum available, consult Customer

\*Cadmium used in electrical contacts is acceptable for RoHS.

#### **Build-A-Switch**

To order, simply select desired option from each category and place in the appropriate box. Available options are shown and described on pages G-53 through G-56. For additional options not shown in catalog, consult Customer Service Center.

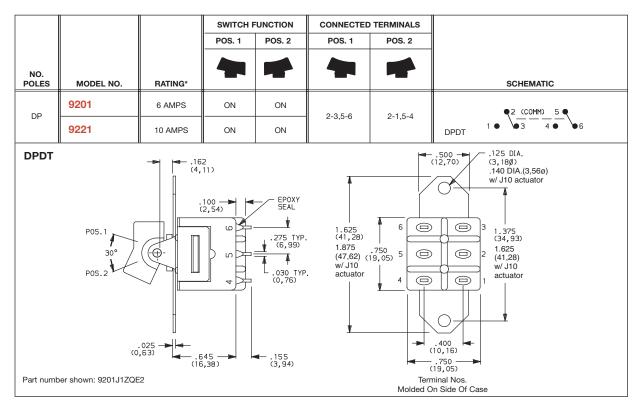






# **Power Rocker and Lever Handle Switches**

#### **SWITCH FUNCTION**



\* See CONTACT MATERIAL, page G-55, for complete ratings.

9221 model must be ordered with Z4 terminations and D seal option.

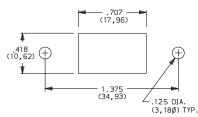
### **ACTUATOR-PANEL MOUNT**

OPTION CODE	ACTUATOR COLOR	
2	BLACK	
1	WHITE	
3	RED	

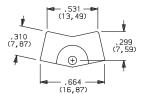
Finish: Matte. Other colors, custom actuator markings and legends available, consult Customer Service Center.

NOTE: Hardware: two each-mounting screws, nuts, lockwashers and standoffs for 1/8 inch thick panel are supplied standard on all switches with panel mounting brackets. Actuators available separately, see page G-55-56. Hardware available separately, see Technical Data section of this catalog.

#### PANEL MOUNTING



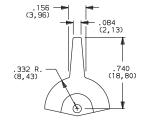
ROCKER






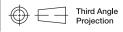


J2 LEVER









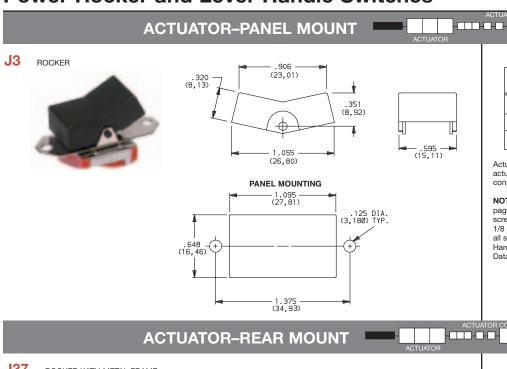


Dimensions are shown: Inches (mm) Specifications and dimensions subject to change



# 9000 Series

# **Power Rocker and Lever Handle Switches**

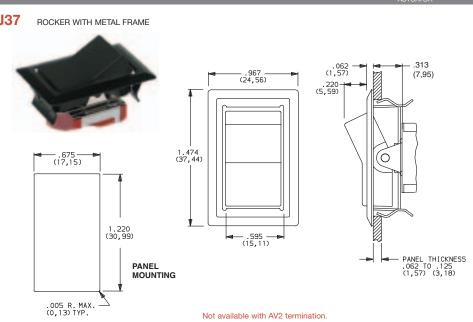


OPTION CODE	ACTUATOR COLOR	
2	BLACK	
1	WHITE	
3	RED	

Actuator finish: Matte. Other colors, custom actuator markings and legends available, consult Customer Service Center.

NOTE: Actuators available separately, see page G-55-56. Hardware: two each—mounting screws, nuts, lockwashers and standoffs for 1/8 inch thick panel are supplied standard on all switches with panel mounting brackets. Hardware available separately, see Technical Data section of this catalog.



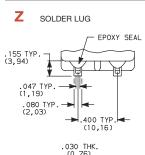


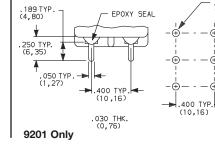
OPTION CODE	ACTUATOR COLOR	
2	BLACK	
1	WHITE	
3	RED	

OPTION CODE	FRAME COLOR
2	BLACK

Actuator finish: Matte. Frame finish: Gloss. Other colors, custom actuator markings and legends available, consult Customer Service Center.

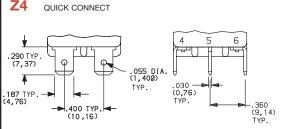
NOTE: Actuators & frames available separately, see page G-55-56. Hardware: two each—mounting screws, nuts, lockwashers and standoffs for 1/8 inch thick panel are supplied standard on all switches with panel mounting brackets. Hardware available separately, see Technical Data section of





PC THRU-HOLE

**TERMINATIONS** 



#### 9201 and 9221

NOTE: Only termination available with 9221 model. Must be ordered with D seal option. Mating terminal standard Nema .187" quick connect.



Dimensions are shown: Inches (mm) Specifications and dimensions subject to change



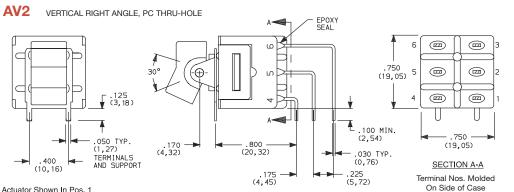
9201 Only

PC MOUNTING

.073 DIA. (1,850) TYP

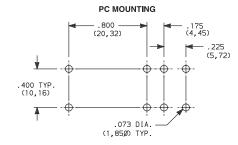
.275 TYP. (6,98)

# **TERMINATIONS**





9201J1AV2QE2 Vertical Actuation **DPDT** 



#### 9201 Only

NOTE: Terminal bend radii and lead-in manufacturing option. Terminal spacing greater than 3mm at all points.

# **CONTACT MATERIAL**

SEAL

OPTION CODE	MODEL	CONTACT MATERIAL	TERMINAL PLATING	RATINGS	
Q	9201	SILVER 1,2	SILVER OR TIN 2,5	POWER	6 AMPS @120 V AC OR 28 V DC; 3 AMPS @ 250 V AC.
	9221	SILVER CADMIUM OXIDE 3,4,0	TIN <sup>5</sup>		10 AMPS @125 V AC OR 28 V DC; 5 AMPS @ 250 V AC.

G-55

- <sup>1</sup> END CONTACTS: Coin silver, silver plated.
- $^2$  CENTER CONTACTS & ALL TERMINALS: Copper alloy, silver plated.
- <sup>3</sup> END CONTACTS: Silver cadmium oxide.
- <sup>4</sup> CENTER CONTACTS: Copper alloy, silver plated.
- $^{5}\ \mathrm{Z4}\ \mathrm{TERMINALS}$  ONLY: Copper alloy, tin plated.
- <sup>6</sup> Cadmium used for electrical contacts is acceptable for RoHS.

#### NOTE: Any models supplied with Q contact material is RoHS compliant.

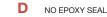
9221 model must be ordered with Z4 terminations and D seal option.

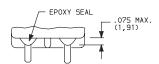
All 9000 Series models meet international dimensional and electrical requirements. , **N** 🐠 🚵













Not available with 9221 model or Z4 terminations.

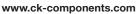
Must be ordered with 9221 model and Z4 termination.



Dimensions are shown: Inches (mm) Specifications and dimensions subject to change



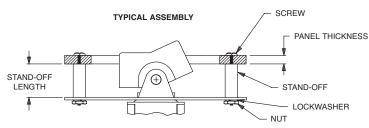




<sup>\*</sup> Note: See Technical Data section of this catalog for RoHS compliant and compatible definitions and specifications.

## **AVAILABLE HARDWARE**

Panel mounting hardware for rocker and lever handle switches is available separately. Mounting hardware consists of two screws, two nuts, two standoffs and two lockwashers per switch, and is available for panel thicknesses of 1/16, 3/32 and 1/8 inch. See part numbers below.



#### J1 & J2 actuators

PART NO.	PANEL THK.	STANDOFF LENGTH
761101000	1/16 IN. (1,59)	.295 (7,49)
761102000	3/32 IN. (2,38)	.264 (6,71)
761103000	1/8 IN. (3,18)	.233 (5,92)

#### J1 Actuator



#### PART NO. 776A01000 WHITE 776A02263 BLACK

776A03000 RED

Material: Nylon Finish: Matte

#### J2 Actuator



#### PART NO.

760501000 WHITE 760502263 BLACK 760503000 RED

Material: Nylon Finish: Matte

#### J3, J37 Actuators



#### PART NO.

766601000 WHITE 766602263 BLACK 766603000

Material: Nylon Finish: Matte

#### Frame for J37 Actuators



**445400746** BLACK ENAMEL **445400747** WHITE ENAMEL

Material: Spring Steel

NOTE: Additional nuts, screws and lockwashers available separately, see Technical Data section of this catalog.

Other colors available, consult Customer Service Center.

