



Part No. 9001118 V2X Ceramic Patch Antenna

5.9 GHz DSRC Band

Supports: V2V/V2I/V2P Applications, Automotive, Vehicle Safety Applications, Intelligent Transportation System



V2X Ceramic Patch Antenna

US – Band 5850 – 5925 MHz EU – Band 5870 – 5905 MHz

KEY BENEFITS

Reduced Costs and Time-to-Market

Standard antenna eliminates design fees and cycle time associated with a custom solution; getting products to market faster.

Greater Flexibility with Unique Form Factors

Ethertronics' technology helps you deliver more advanced ergonomic designs without adverse impact on product performance.

RoHS Compliant

Products are the latest RoHS version compliant.

APPLICATIONS

- Vehicle Safety Applications
- Automotive
- Connected car application
- safety driving support
- Embedded system

Ethertronics family of ceramic patch antennas are designed to offer the best performances for a wide range of applications. The 9001118 antenna is specifically designed for Dedicated Short Range Communication systems. This high performance antenna is perfect for V2X applications to provide the high-secure and high-speed wireless communication between vehicle and Infrastructure

Global Operations & Design Support

Ethertronics' global operations support an integrated network of design centers that can take projects from concept to production.

Electrical Specifications

Typical performance measured with 70 x 70 mm PCB

Frequency (GHZ)	5.850 – 5.925			
Gain 0° xz plane	4 dB			
Average Efficiency	55 %			
Return Loss	< -15 dB			
Polarization	R.H.C.P			
Impedance	50 ohm			

Mechanical Specifications & Ordering Part Number

Ordering Part Number	9001118				
Dimensions (mm)	13.00 ± 0.20 length 13.00 ± 0.20 width 4.00 ± 0.20 thickness				
Mounting	Adhesive 3M (11x11x0.05) 1 trough-hole Soldered Pin				
Weight (grams)	12				
Operating Temperature (°C)	-40 to +70				

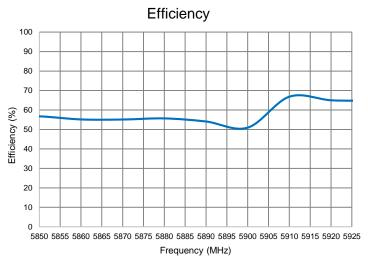


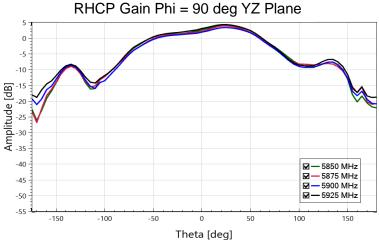
5.9 GHz DSRC Ceramic Patch Antenna Specifications Ethertronics produces a wide variety of standard and custom antennas to meet user needs

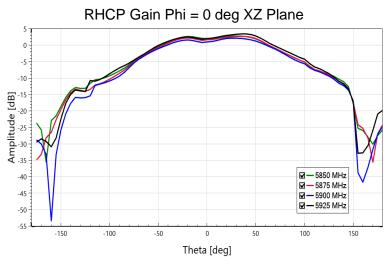
Return Loss, Efficiency ,Peak Gain and RHCP Gain Plots

Typical performance measured with 70 x 70 mm PCB












5.9 GHz DSRC Ceramic Patch Antenna Specifications
Ethertronics produces a wide variety of standard and custom antennas to meet user needs

Antenna Radiation Patterns and Axial Ratio

Typical performance measured with 70 x 70 mm PCB

Measured at 5870



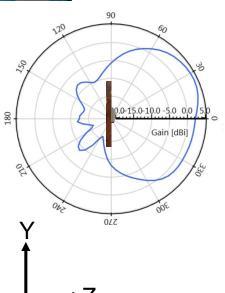


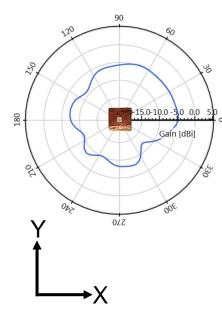
Measured at 5870 MHz

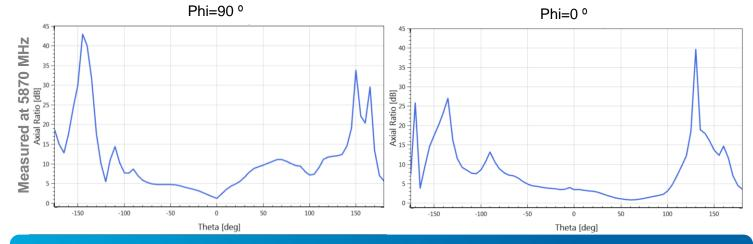
Separated at 5870 MHz

Gain [dBi]

OZZ









5.9 GHz DSRC Ceramic Patch Antenna Specifications Ethertronics produces a wide variety of standard and custom antennas to meet user needs

Mechanical Dimensions

Typical antenna dimensions (mm)

Part Number	A (mm)	B (mm)	C(mm)	Ø1 (mm)	D (mm)	E(mm)	F (mm)	Ø2 (mm)
9001118	13.00 ± 0.20	13.00 ± 0.20	4.00 ± 0.20	1.42 ± 0.10	0.81 ± 0.03	3.00 ± 0.30	1.30 ±0.10	2.80 ± 0.20

