Hall Effect, Non-Contacting Position Sensor OBSOLETE

Electronics

Features:

- Non-contact technology provides clean outputs without sliding contact noise
- Absolute position output through multiple turns
- ± 0.50% independent linearity (± 0.25% is available)
- 10 million shaft rotations minimum life
- Ratiometric output
- 12 mA max current
- -40°C to +125°C operating temperature
- Lead-free
- RoHS 2 compliant



Designed to operate reliably in demanding conditions, the MagnePot 8150 series are available in three, five, and ten turn models. Incorporating Hall effect non-contacting technology means they do not wear out, as in contacting devices, and there is no degradation of the output signal over life, making them ideal for applications where minimal maintenance is required.

The 8150 family features a bushing mount with a 7/8" diameter package and a minimum of 10 million shaft rotations. Servo mount is also available. Optional models with sealed shafts and rear lids for protection from severe environments are also possible. A supply voltage of 5 Vdc is required and the ratiometric output can go from 4% to 96% of the supply voltage.

Other output voltage options are also available. These sensors are operational from -40°C to 125°C.

Applications:

- Joystick controls
- Factory automation
- Medical device positioning
- Vision system position feedback
- Targeting systems
- Aircraft flight and panel controls
- Rotary position sensing
- Motion control feedback

Model Styles Available

8151	1/8" shaft, 1/4" bushing
8153	1/8" shaft, servo mount
8154	6 mm shaft, 3/8" bushing
8156	1/4" shaft, 3/8" bushing

OBSOLETE



Hall Effect, Non-Contacting Position Sensor

 DC.	trı	cal

4.5 to 5.5 Vdc nominal 0.2 Vdc (4%) to 4.8 Vdc (96%) typical (see Feature Codes table)
Vdc to –0.3 Vdc; output may be shorted to ground or supply without damage
±15mA maximum
1 k Ω min., 10 k Ω typical
20 Vdc max., -10 Vdc minimum
±0.5% (0.25% available)
10° maximum (10 turn), 5° maximum (5 turn), 3° maximum (3 turn)
0.88° for 3600° travel, 0.44° for 1800° travel, 0.27° for 1080° travel
8.5 mA typical, 12 mA maximum
750 V rms
1,000 Meg Ω minimum
Passes 2 kV human body model and 15 kV air discharge
Passes 2-500 MHz at 200 mA
Same as mechanical travel
±20 ppm/°C

Mechanical

Total mechanical travel	Up to 3600° continuous
Bearing	Bushing models use bronze sleeve, servo model uses two ball bearings
Weight	0.7 oz. nominal
Panel nut tightening torque	25 in. lb. maximum
Start/run torque (ES option adds 0.5 ozin.)	< 0.1 ozin.

OBSOLETE

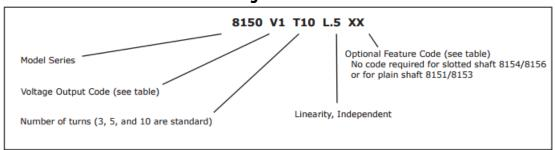


Hall Effect, Non-Contacting Position Sensor

_				
Ηn	vir	on	me	ntal

Operating temperature range	-40°C to +125°C
Shock	Per MIL R-39023, 6 ms saw-tooth 100 G's
Vibration	Per MIL R-39023, 10 G's, 100 to 500 Hz
Moisture resistance, powered	Per MIL 202G, method 106G
Rotational life	8153: 50 million shaft revolutions with side load < 0.33 lb, 100 million with side load < 0.25 lb
	All other models: 10 million shaft revolutions with up to 8 oz. side load
Storage temperature range	-55°C to +125°C
Ingress protection rating (IP code)	IP50, IP66 available as option (feature code ES)

Ordering Information



Codes

Voltage Outp	ut Codes
--------------	----------

	•	
V0	≤ 3% to ≥ 96°	%
V1	4% to 96	%
V2	5% to 95	%
V3	10% to 90°	%
V4	15% to 85	%
V5	20% to 80°	%

When V0 is used the angle specified is the theoretical angle over which the output would vary if the output could actually reach 0% and 100% of V_{CC} .

Optional Feature Codes

8151, 8153 plain shaft; 8154, 8156 slotted shaft
Slotted shaft (8151, 8153 only; not used for 8154, 8156)
Flatted shaft
Linearity data
Shaft lock (8156 only)
Reverse direction
High torque (8156 only)
Seal IP66 (8154, 8156 only)

When multiple feature codes are used the P/N shall be in the same sequence as listed in this table (top to bottom).

OBSOLETE



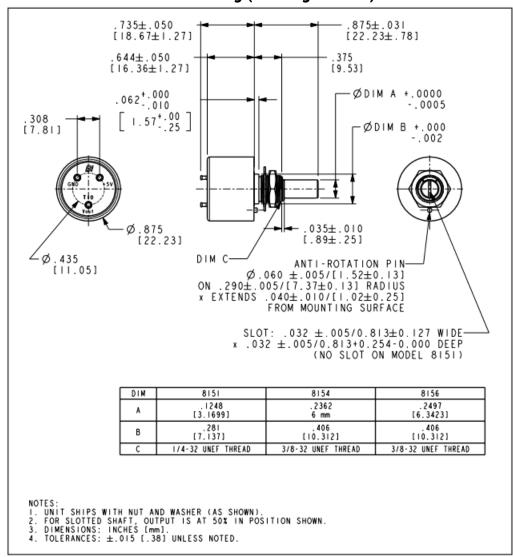
Hall Effect, Non-Contacting Position Sensor

Matching Turns Counting Dials

8151: RBJ, 2601, 2641

8154, 8156: RB, 2126, 2606, 2606S, 2607, 2607S, 2626, 2627, 2646, 2646S, 2647, 2647S

Outline Drawing (bushing mounts)

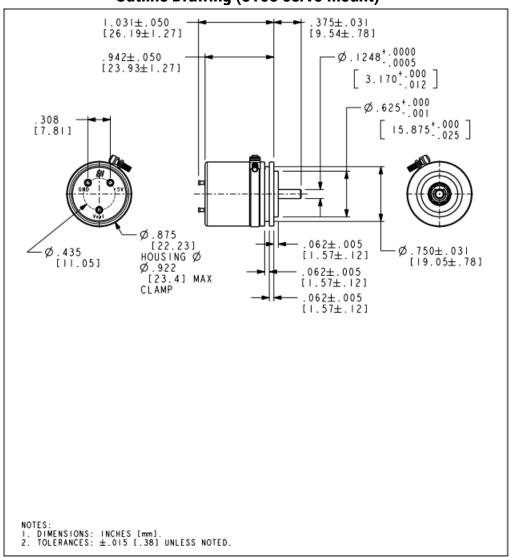


OBSOLETE



Hall Effect, Non-Contacting Position Sensor

Outline Drawing (8153 servo mount)



Issue C 04/2019 Page 5