

Series 801 Mighty Mouse Double-Start ACME Threads Plug Connector Ordering Information 801-007 and 801-008



Series 801 Plug Connector

Glenair's Series 801 Mighty Mouse connector features a double-start modified stub ACME mating thread for improved protection against cross-mating and theread damage. Connector shells are machined aluminum or stainless steel. Supplied with crimp contacts, packaged separately. Terminate contacts with standard M22520 tools. Metal clips inside the connector body lock contact into place. Contacts are removable. Fluorosilicone seals and rear grommet protect connector from water ingress. Choose hex or knurled coupling nut. Terminate cable shield directly to connector body with BAND-IT strap, or choose rear accessory thread to attach optional cable clamp or backshell. Available in shell sizes 5 through 21 in 43 contact arrangements.

HOW TO ORDER						
Sample Part Number						
801-007	-16	M	7-10	P	Α	
Series	Shell Style	Shell Material / Finish	Shell Size- Insert Arrangement	Contact Type	Shell Key Position	
801-007 Banding Platform 801-008 Rear Accessory Thread	-16 Plug with Anti- Decoupling Spring -26 Self-Locking Plug with Ratchet Mechanism (the "Clicker")	Aluminum / Black Anodize (Non-Conductive) RoHS Compliant M Aluminum / Electroless Nickel RoHS Compliant NF Aluminum / Cadmium with Olive Drab Chromate ZN Aluminum / Zinc-Nickel with Olive Drab Chromate ZNU Aluminum / Zinc-Nickel with Black Chromate MT Aluminum / Nickel-PTFE RoHS Compliant Z1 Stainless Steel / Passivated RoHS Compliant	SEE CONTACT ARRANGEMENTS PAGE D-2	Connector supplied with contacts Pein Socket Connector supplied without contacts Aein BSocket Connector Connectors with contacts are supplied with signal and/or power crimp contacts. These contacts are not installed. Coaxial contacts and nonstandard signal contacts are ordered separately.	A Normal Alternate Key Positions: B C D E F	

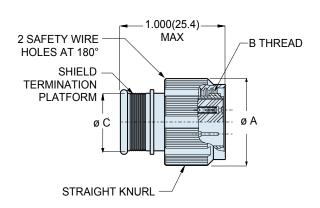
Dimensions in inches (millimeters) and are subject to change without notice.

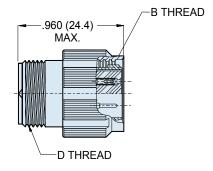
© 2010 Glenair, Inc. CAGE Code 06324 Printed in U.S.A.

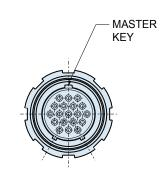
Series 801 Mighty Mouse Double-Start ACME Threads Plug Connector Dimensions

801-007 and 801-008









Integral Band Platform 801-007

Accessory Thread 801-008

DIMENSIONS								
	Styl	e 16	Style 26					
Shell	ØA		ØA			ØC DT		D Thread
Size	ln.	mm.	ln.	mm.	B Thread	ln.	mm.	UNEF-2A
5	.540	13.72	.640	16.26	.312505P-1L-2B	.245	6.22	.250-32
6	.600	15.24	.700	17.78	.37505P-1L-2B	.290	7.37	.3125-32
7	.680	17.27	.780	19.81	.437505P-1L-2B	.390	9.91	.4375-28
8	.750	19.05	.850	21.59	.500005P1L-2B	.445	11.30	.5000-28
9	.810	20.57	.910	23.11	.562505P1L-2B	.500	12.70	.5625-24
10	.880	22.35	.980	24.89	.625005P-1L-2B	.560	14.22	.6250-24
13	1.050	26.67	1.150	29.21	.81251P2L-2B	.650	16.51	.6875-24
16	1.240	31.50	1.340	34.04	1.0001P2L-2B	.805	20.45	.9375-20
17	1.300	33.02	1.400	35.56	1.0621P2L-2B	.850	21.59	.9375-20
21	1.550	39.37	1.650	41.91	1.31251P2L-2B	1.110	28.19	1.1875-18

PLUG KEY POSITIONS					
	A°	В°			
Α	150°	210°			
В	75°	210°			
С	95°	230°	В А Д		
D	140°	275°			
Е	75°	275°			
F	95°	210°			

Dimensions in inches (millimeters) and are subject to change without notice. CAGE Code 06324

© 2010 Glenair, Inc.

Printed in U.S.A.