



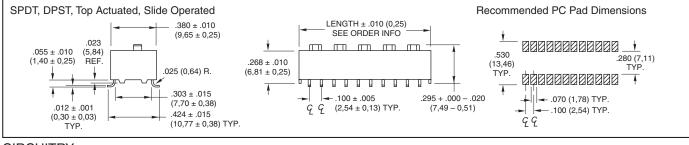
# SERIES 78H SPDT and DPST



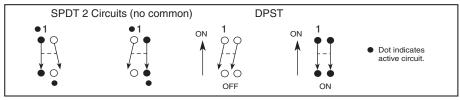
- Compatible with SMT Assembly Including Infrared Reflow and Vapor-Phase
- Reliable Spring and Ball Contact



# **DIMENSIONS** In inches (and millimeters)



# **CIRCUITRY**



# SPECIFICATIONS

**Electrical Ratings** 

Make-and-break Current Rating: 2,000 operations per switch position at 1 mA, 5 Vdc; 50 mA, 30 Vdc; or 150 mA, 30 Vdc

Contact Resistance: Initial: 30 mohms max. After Life: 100 mohms max. (10 mA at 50 Vdc, open circuit)

Insulation Resistance: Minimum, at 100 Vdc between adjacent closed contacts and also across open switch contacts. Initial: 2,000 Mohms; After Life: 1,000 Mohms

Dielectric Strength: Minimum voltage (AC, RMS) measured between adjacent closed contacts and also across open switch contacts. Initial: 750 volts; After Life: 500 volts

Current Carry Rating: 4 amps, maximum rise of 20°C

Switch Capacitance: 2 pF at 1megahertz

#### Mechanical Ratings

Mechanical Life: 2,000 operations per switch position

Vibration Resistance: Per method 204, Test Condition B. 1 mS opening (10 mS allowed) Mechanical Shock: Per Method 213, Test Condition A. 1 mS opening (10 mS allowed) **Terminal Strength:** Per specification

Thermal Aging: 1,000 hours at 85°C; no failures

Thermal Shock: Per specification; no failures; passes contact resistance

# **Environmental Ratings**

Meets all requirements of MIL-S-83504\*\*. Where Grayhill performance is superior, the MIL spec is listed in parentheses.

Operating Temperature Range: -40°C to + 85°C

Storage Temperature Range: -55°C to + 85°C Moisture Resistance: Per MIL-STD-202, Method 106

# Soldering Information

Solderability: Per MIL-STD-202, Method 208 Soldering Heat Resistance: Per MIL-S-83504, six second test

Recommended Processing Temperature: 220°C–230°C (1 pass—260°C maximum) Processing Position: Switch is to be processed

with all actuators in the closed (on) position as shipped.

#### Materials and Finishes

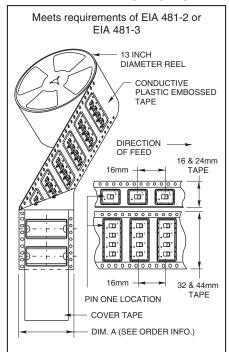
Shorting Member: Brass, gold-plated over nickel barrier.

Base Contacts: Copper alloy, gold-plated over nickel barrier.

Terminals: Copper alloy, matte tin-plated over nickel barrier.

Non-Conductive Parts: Cover is natural color thermoplastic, actuators are white thermoplastic (UL94V-O)

# TAPE AND REEL PACKAGING



Each reel has a 15.750 inch (390 mm) minimum leader and a 6.30 inch (160 mm) minimum trailer.

# ORDERING INFORMATION: Tube Packaging

	3 3					
ſ	No. of	Length	Length	Carrier Width	Part Number*	
	Positions	(inches)	(metric)	Dim. A	SPDT	DPST
Ī	1	0.280"	7,1 mm	24 mm	78HJ01GWT	78HF01GWT
١	2	0.480"	12,2 mm	24 mm	78HJ02GWT	78HF02GWT
١	3	0.680"	17,3 mm	32 mm	78HJ03GWT	78HF03GWT
١	4	0.880"	22,4 mm	44 mm	78HJ04GWT	78HF04GWT
	5	1.080"	27,4 mm	44 mm	78HJ05GWT	78HF05GWT
L						

<sup>\*</sup> Insert "R" before the "T" in the Grayhill part number for tape and reel packaging (500 switches/reel).

Available from your local Grayhill Distributor. For prices and discounts, contact a local Sales Office, an authorized local Distributor or Grayhill.

<sup>\*\*</sup> Note: 100% matte tin terminal plating does not meet MIL-S-83504 for lead content.