Search for a product-LEAVE OUT any letters from the part number:

Home > Products > Plastic Enclosure

Veronex Enclosures

printable page

VERONEX is a breakthrough in plastic enclosure design, combining the versatility and functionality demanded by engineers, with the modern styling appreciated by their customers.

The VERONEX range, available in 5 different plan sizes and 9 heights, is manufactured in UL94-V0 flame retardant ABS. The enclosures boast an attractive, lightly textured non-scratch finish which has been achieved using a unique chemical etch process. A selection of quality accessories ideally suits VERONEX enclosures to a wide variety of OEM and consumer electronics, electrical and Telecommunications applications.

To order items on line left click on the active part numbers to go to our order pages.


Veronex Hand Held Cases:

The VERONEX hand held range have been designed for a variety of portable applications including data acquisition, field test and measurement. The size 1 units, are supplied with the belt clip fitted as standard, but do not have a LCD cut out or recessed area for membranes. Unique to the two larger units are the top covers which feature a recessed membrane keypad area designed to accept a 74mm x 40mm (size 2) or 96mm x 60mm (size 3) membranes and an LCD cutout to accept meters and displays – see page 11 for details. The size 2 units will accept a 40mm x 20mm LCD (viewing area 31 x 14mm) and size 3 will accept a 60 x 30mm LCD (viewing area 47 x 18mm).



Hand Held Case - Kit Contents:

Description Base Moulding	Qty 1	Material / Finnish Black ABS UL94 V0
Top Moulding	1	Black ABS UL94 V0
Moulded End Panels	2	Black ABS UL94 V0
Fixing Screws	4	
Self Tapping Screws	4	
LCD Lens Cover where applicable	1	Clear Polycarbonate




Please click on images to Enlarge

Veronex Hand Held Case Part Number Selection Chart:

To download a drawing of the case for engineering purposes please use the icons shown against each part number. Multiple drawings may be required.

Assemblies Without Battery Compartment:

Size 1	H 90	W 50	D 16	Order Code <u>75-228111</u>	Colour RAL7035	DWG 1	DWG 2	DWG 3	DWG4
1	90	50	24	75-228112	RAL7035				
2	120	60	30	75-228113	RAL7035				
3	150	80	30	75-228114	RAL7035				
3	150	80	45	<u>75-228115</u>	RAL7035				



Veronex Instrument Case:

The instrument case range consists of two cover mouldings and two end panels - one plastic and one aluminium. Battery compartments with sliding covers are supplied as standard in 9 different unit sizes. Battery holders, used in conjunction with the battery compartment are designed to accept a variety of battery sizes. The two smaller plan sizes (2 and 3) can be fitted with an optional belt clip accessory, and the larger units are supplied with 4 self adhesive non slip feet for table top instrumentation applications. Knock-out keyslots are stamped in the mouldings for wall mounted instrumentation applications.



1 of 4 27/04/2009 08:58

Veronex Inst Case Kit Contents:

Description	Qty	Material / Finish
Base Moulding	1	ABS UL94Vo in RAL7035
Top Moulding	1	ABS UL94Vo in RAL7035
Moulded End Panels	2	ABS UL94Vo in RAL7035
Aluminium End Panel	2	1.6mm Anodised Aluminium
Fixing Screws	4	
Self Tapping Screws	4	

LCD Lens (Sizes 2 & 3 only)


1 Clear Polycarbonate

Veronex Instrument Case WITHOUT Battery Compartment - Order Code Selection Chart

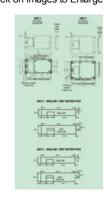
Size	Н	W	D	Order Code	Colour
2	120	60	30	75-228099	RAL7035
2	120	60	40	<u>75-228100</u>	RAL7035
2	120	60	50	<u>75-228101</u>	RAL7035
3	120	60	30	<u>75-228102</u>	RAL7035
3	120	60	40	<u>75-228103</u>	RAL7035
3	120	60	50	<u>75-228104</u>	RAL7035
4	190	100	40	<u>75-228105</u>	RAL7035
4	190	100	60	<u>75-228106</u>	RAL7035
4	190	100	80	<u>75-228107</u>	RAL7035
5	185	135	40	<u>75-228108</u>	RAL7035
5	185	135	60	<u>75-228109</u>	RAL7035
5	185	135	80	<u>75-228110</u>	RAL7035

Veronex Instrument Case WITH Battery Compartment - Order Code Selection Chart:

Size	Н	W	D	Order Code	Colour
2	120	60	30	<u>75-227915</u> *	RAL7035
2	120	60	40	<u>75-227916</u> **	RAL7035
3	120	60	30	<u>75-227917</u> *	RAL7035
3	120	60	45	<u>75-227918</u> **	RAL7035
4	190	100	40	<u>75-227920</u> *	RAL7035
4	190	100	60	<u>75-227921</u> **	RAL7035
5	185	135	40	<u>75-227922</u> *	RAL7035
5	185	135	65	<u>75-227923</u> **	RAL7035



Please click on images to Enlarge



NOTE:

- * Case will accept shallow battery box
- ** Case will accept either shallow or deep battery box

Veronex Case with Membrane Top

Vero Technologies has introduced a new size of its popular and stylish Veronex hand-held case family, sized to accept today's industry Character and Dot Matrix standard display modules. The maximum viewable width of the display is 70mmwith an 82.5mm PCB, enabling the great majority of units from the leading manufacturers to be housed. The new hand-held unit measures 150 x 90 x 30 mm the top cover is furnished with a recessed area to accept a 70 x 137 mm membrane keypad.

Two plastic end panels, held in place without fixings when the unit is assembled, provide I/O facilities at each end of the enclosure. The internal fixing pillars are placed as wide as possible to give maximum width end panels so accommodate a large number of i/o connectors.

Features

- Handles large dot matrix and character display such as a 24 x 2Easy i/o at both ends of enclosure
- Wide internal end openings to allow max width for connector i/o
- · Orientation marks internally for easy assembly
- MC and colour options
- Custom machining and silk screen printing to your requirements, in house

Veronex Membrane Case Kit Contents:

Descriptio	Qty	Material / Finish
Base Moulding	1	ABS UL 94 V0 in RAL7035
Top Moulding	1	ABS UL 94 V0 in RAL7035
Moulded End Panels	2	ABS UL 94 V0 in RAL7037
Case Fixing Screws	4	
Self Tappiong Screws	4	


Veronex Membrane Case - Part Number Selection Chart:

Size	Н	W	D	Order Code	Material / Finish
2	150	00	20	75 220110	ADC 041/0 in DAI 7025

Other services

The additional options that can be provided are

- EMC screening
- Custom colours to your RAL specified colour.





- Machining of the end panels and the box to allow for i/o connectors etc.
- Silk screen printing

Veronex IP - 64 Cases.

The VERONEX IP64 range is available in 4 plan sizes and 9 different heights. The enclosure is a simple two part construction with plastic end panels which are readily push fitted between two ribs in the case moulding. This, together with the tongue-and-groove joint which connects the two covers, achieves the IP64 seal against the ingress of dust and water.

IP rating stands quite literally for 'Ingress Protection'

An IP (Ingress Protection) number is used to specify the environmental protection of enclosures around electronic equipment. These ratings are determined by specific tests. The IP (Ingress Protection) number is composed of two numbers, the first referring to the protection against solid objects and the second against liquids. The higher the number the better the protection. First Digit - solid matter

- 0 = No protection
- 1 = Protected against solid objects up to 50mm2
- 2 = Protected against solid objects up to 12mm2
- 3 = Protected against solid objects up to 2.5mm2
- 4 = Protected against solid objects up to 1mm2
- 5 = Protected against dust limited ingress permitted no harmful deposit allowed.
- 6 = Totally protected no ingress allowed

Second Digit - Water


- 0 = No protection
- 1 = Protection against vertically falling drops of water (example, condensation
- 2 = Protection against direct sprays of water up to 15 degrees from vertical.
- 3 = Protection against direct sprays of water up to 60 degrees from vertical.
- 4 = Protection against water sprayed from all directions limited ingress permitted.
- 5 = Protected against low pressure jets of water from all directions limited ingress permitted.
 6 = Totally protected fully immersed to a depth greater than 2 meters.

Veronex IP rated Case kit contents:

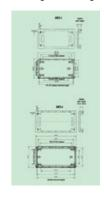
Description	Qty	Material / Finish
Base Moulding	1	ABS UL94Vo in RAL7035
Top Moulding	1	ABS UL94Vo in RAL7035
Moulded End Panels	2	ABS UL94Vo in RAL7035
Aluminium End Panel	2	1.6mm Anodised Aluminium
Fixing Screws	4	
Self Tapping Screws	4	
Self Adhesive Feet (Sizes 3 & 4 only)	4	

Veronex IP 64 Case - Order Code Selection Chart:

Colour	Order Code	D	W	н	Size
RAL7035	75-227894	16	50	90	1
RAL7035	<u>75-227895</u>	24	50	90	1
RAL7035	<u>75-227896</u>	32	50	90	1
Black	<u>75-237424</u>	16	50	90	1
Black	<u>75-237425</u>	24	50	90	1
RAL7035	<u>75-227897</u>	30	60	120	2
RAL7035	75-227898	40	60	120	2
RAL7035	75-227899	50	60	120	2
Black	<u>75-227426</u>	30	60	120	2
Black	75-227898	40	60	120	2
RAL7035	<u>75-227900</u>	30	80	150	3
RAL7035	<u>75-227901</u>	45	80	150	3
RAL7035	75-227902	60	80	150	3
Black	75-237429	30	80	150	3
Black	<u>75-237430</u>	45	80	150	3
RAL7035	<u>75-227903</u>	40	100	190	4
RAL7035	75-227904	60	100	190	4



Please click on images to enlarge



100 <u>75-227905</u> RAL7035 4 190 80

Company Information: Registered address: Unit 25, Solent Ind. Est., Hedge End, Hants. SO30 2FY Registration No. 4796344 VAT No. GB 816049142 Site developed by livelinknewmedia.com

27/04/2009 08:58 4 of 4