Handheld Megohmmeters

Models 6522, 6524, 6526, 6532, 6534 & 6536

Insulation Resistance Testers Including Multimeter Functions



Easy To Use

- Selectable test voltages from 10 to 1000V (model dependent)
- Insulation resistance measurement up to 200G Ω (model dependent)
- Automatic discharge at the completion of the test
- Manual, Lock & Timer test modes
- PI / DAR Ratio calculations (model dependent)
- Active voltmeter detects live voltage prior to starting a test
- Automatic test inhibition if live voltage above 25 volts detected
- 200mA / 20mA continuity measurement with active protection without fuses
- Measures V (AC & DC), Hz, Ω, kΩ, capacitance and cable length (model dependent)
- measurements displayed as a value or %
- Test lead compensation eliminates lead resistance from continuity measurements
- Data storage of test results (model dependent)
- Computer report generation of test results (model dependent)











Our products are backed by over 100 years of experience in test and measurement equipment, and encompass the latest international standards for quality and safety.





MODELS 6522, 6524 and 6526

Ideal for testing cables, small motors, pumps, transformers and industrial equipment












Model 6522

Model 6524

▼ FEATURES

- Simple to use, handheld, compact and lightweight
- General purpose multimeter functions including voltage, frequency, resistance, continuity and capacitance (model dependent)
- Spot test and timed insulation resistance measurement
- PI and DAR ratios calculated to determine the quality of the insulation independent of ambient temperature (model dependent)
- AREL function enables measurement of the difference between a reference value and new measured value (Models 6524 and 6526)
- Data storage allows comparison of results with previous test and report generation (Models 6524 and 6526)
- Alarms with Green/Red Pass/Fail indicator light (Model 6526)
- FREE DataView[®] software for configuring real-time communication with a PC and report generation with pre-defined or user defined templates for use with Model 6526
- Bluetooth (Class 2 wireless communication from up to 30 ft away) with Model 6526



DESCRIPTION	CATALOG NO.
Megohmmeter Model 6522 (Digital w/Analog Bargraph, 250V, 500V, 1000V, Continuity, V)	2155.51
Megohmmeter Model 6524 (Digital w/Analog Bargraph, Alarm, 50V, 100V, 250V, 500V, 1000V, Ohm, Continuity, V, kΩ, Mem)	2155.52
Megohmmeter Model 6526 (Digital w/Analog Bargraph, Alarm, 50V, 100V, 250V, 500V, 1000V, Ohm, Continuity, V, kΩ, Cap, Mem, Bluetooth w/DataView® Software)	2155.53



MEGOHMMETERS

MODEL 6532

Ideal for insulation measurements on communication cables, Ethernet cables and other low voltage DC wiring

▼ FEATURES

- Simple to use, handheld, compact and lightweight
- 50 or 100V insulation test voltage selection
- Insulation resistance measurement up to 20GΩ
- Measures resistance, capacitance, leakage current, AC voltage and frequency
- AREL function enables measurement of the difference between a reference value and new measured value
- Measure and display cable length up to 328,084 ft (100km)
- FREE DataView® software for configuring real-time communication with a PC and report generation with pre-defined or user defined templates
- Bluetooth (Class 2 wireless communication from up to 30 ft away)













MODEL 6534

Ideal for insulation measurements on electronic components and circuits, Ethernet cables and other low voltage DC wiring

▼ FEATURES

- · Simple to use, handheld, compact and lightweight
- 10 to 500V insulation test voltage selection
- Insulation resistance measurement from 2kΩ to 50GΩ
- Compatible with the specific requirements of the electronics industry for both low current applications and power stages
- AREL function enables measurement of the difference between a reference value and new measured value
- FREE DataView® software for configuring real-time communication with a PC and report generation with pre-defined or user defined templates
- Bluetooth (Class 2 wireless communication from up to 30 ft away)
- General purpose multimeter functions including voltage, resistance & continuity











Megohmmeter Model 6532 (Digital w/Analog Bargraph, Alarm, 50V, 100V, Ohm, Continuity, V, kΩ, Cap, Mem, Bluetooth

CATALOG NO.

Megohmmeter Model 6534 (Digital w/Analog Bargraph, Alarm, 10V, 25V, 100V, 250V, 500V, Ohm, Continuity, V, kΩ, Mem, Bluetooth w/DataView® Software)





MODEL 6536

Ideal for special applications in the aerospace and defense sectors and for ESD testing where specific test voltages are required

▼ FEATURES

- · Simple to use, handheld, compact and lightweight
- Variable test voltage selection from 10 to 100V in 1V increments
- Insulation resistance measurement from $2k\Omega$ to $20G\Omega$
- Covers the specific requirements which require a low test voltage and strict adherence to testing procedures
- AREL function enables measurement of the difference between a reference value and new measured value
- Test lead compensation eliminates lead resistance from continuity measurements
- General purpose multimeter functions including voltage resistance and continuity
- Available in an optional ESD Floor Test Kit











DESCRIPTION	ATALOG NO.
Megohmmeter Model 6536 (Digital w/Analog Bargraph, Alarm, Variable 10V to 100V, Ohm, Continuity, V, kΩ)	2155.56
Megohmmeter Model 6536 ESD Floor Test Kit	2155.57

▼ HOW TO CHOOSE THE RIGHT MEGOHMMETER FOR YOUR APPLICATION NEEDS















	C. Marie and and	modes sale	modes and	and and	motor story	more, said
FUNCTIONS	6522	6524	6526	6532	6534	6536
Applications	In	dustrial Maintenan	ce	Telecom	Electronics / ESD	Special
Test voltage	250-500-1000V	50-100-250-500-1000V		50-100V	10-25-100-250- 500V	10 to 100V 1V Increments
Range	40 G Ω	200G $Ω$	200GΩ	20 G Ω	50 G Ω	20G Ω
Leakage Current	_	•	•	•	•	*
Manual / Lock / Duration Modes	•	*	*	•	•	*
PI / DAR Ratios	_	•	•	•	_	_
Alarms	-	*	•	•	*	*
ΔREL	-	*	•	•	•	*
Continuity	•	*	•	•	•	*
Voltage	*	*	•	•	•	*
Frequency	-	*	•	•	-	_
Resistance	-	*	•	•	•	*
Capacitance	-	-	•	•	_	_
Cable Length	-	-	_	•	-	-
Magnetic Mounting	-	*	•	•	•	•
Data Storage	-	*	•	•	•	_
Bluetooth Communication	-	-	•	•	•	_
Remote Probe Compatible	•	*	•	•	•	•
Categories	600V CAT IV					
Display	Dual Line with Bargraph					

LOCK

MEGOHMMETERS

SPECIFICATIONS	6522	6524	6526	6532	6534	6536
INSULATION TESTS						
Test Voltages	250V, 500V, 1000V	50V, 100V, 250	OV, 500V, 1000V	50V, 100V	10V, 50V, 100V,	Variable 10 to 100V
Total Total goo	2001, 0001, 10001	001, 1001, 200	,,,,,,,,,,,,,,,,,,,,,,,,,,,,,,,,,,,,,,,	001, 1001	250V, 500V	(1V steps)
Measurement Range: 10V	-	_	_	_	2k to 1GΩ	2k to 2GΩ
25V	_	_	-	-	5k to 2GΩ	5 k Ω to 5 G Ω
50V	_	10k to	10 G Ω	10k to 10GΩ	_	10kΩ to 10GΩ
100V	-	20k to	20GΩ	20k to 20GΩ	20k to 10G Ω	20k to 20GΩ
250V	50k to 10G Ω	50k to	50 G Ω	-	50k to 25G Ω	_
500V	100k to 20G Ω	100k to	100GΩ	-	100k to 50 G Ω	_
1000V	200k to 40G Ω	200k to	200GΩ	-	_	_
Variable Test Voltage	-	_	-	-	_	(V/5)kΩ - (V/5)GΩ
Measurement Range/Resolution	10 ⁽¹⁾ to $999k\Omega$ and 1.000 to $3.999M\Omega$ / 1kΩ; 4.00 to $39.99M\Omega$ / 10kΩ; 4.00 to $399.9M\Omega$ / 100kΩ; 400 to $3.999M\Omega$ / 1MΩ; 4.00 to $39.99G\Omega$ / 10MΩ; 40.0 to $200G\Omega$ / 100MΩ					
Accuracy			$\pm (3\% + 2cts)^{(2)}$			±(3% + 2cts)(3)
Test Voltage (I < 1mA)			0% + 20%			±0.5V
Test Voltage Accuracy			±(3%	+ 3cts)		
Test Current Display/Resolution	_	0	.01 to 39.99µA / 10nA;	40.0 to 399.9μA / 100nA;	0.400 to 2.000mA / 1	μΑ
Test Current Accuracy	_			±(10% + 3cts)		
PI/DAR Ratios	_	Yes	Yes	Yes	_	_
Test Lock			Υ	es		
Timer (min:s)	0 to 40min	0 to 40min	0 to 40min	0 to 40min	0 to 40min	0 to 40min
Discharge Time (at 25V)	< 2 s/µF					
Automatic Test Inhibit	If live voltage > 25V detected					
Alarms			2 fixed thresholds + 1	programmable threshold		
EC 61557	Yes		Up to 2G		$2G\Omega$	2GΩ
VOLTAGE						
Measurement Range/Resolution			0.3 to 399.9V / 0.1	V; 400 to 700V / 1V		
Accuracy/Input Impedance			±(3% + 20	ts) / 400kΩz		
Operating Frequency			DC; 15.3	3 to 800Hz		
FREQUENCY						_
Measurement Range /	_	15.3 to 399.9Hz /0.1Hz	/±(1% + 2cts): 400 to 8	300Hz/1Hz/±(1% + 1ct)	_	_
Resolution /Accuracy						
CONTINUITY	0.000 10.000	l	0.004-407	200 (000A) 0.0 t- 400	00 (001)	
Measurement Range /Test Current	0.00Ω - 10.00Ω (200mA); 0.0 to 10.00Ω (20mA) (200mA)					
Accuracy/Open Circuit Voltage	±(2% + 2cts) / ≥ 6V					
Measurement Current	200mA range: 200mA (-0mA + 20mA); 20mA range: 20mA ± 5mA					
Continuity Thresholds (Quick Beep) Lead Compensation	2Ω fixed 2Ω , 1Ω , programmable threshold					
RESISTANCE			ир ю	9.99Ω		
Measurement Range/Resolution/ Accuracy	_			00Ω ; 4.00k to 39.99k Ω / 10.00 Ω ; 400k to 1000k Ω /		
CAPACITANCE		<u> </u>	10.01. 10 000.0122 / 1	0022, 100K to 1000K22/	(070 + 2010)	
Measurement Range/Resolution	-	_		F, 400 to 3999nF / 1nF .0µF / 10nF	-	_
Accuracy	_	_		+ 2cts)	_	_
Cable Length Measurement	_	_	-	0 to 100km	_	_
GENERAL SPECIFICATIONS						
Display		2	line 4000cts + logarithm	ic bargraph; with backlig	ht	
Storage	_	300 measurements	Ŭ i	1300 measurements		_
Communication	_	-	Blueto	oth, Class II (approximatel	y 30 ft)	_
Power Supply			·	line batteries	- ,	
DataView® Software	_	_	Included	Included	Included	_
Auto Power OFF	Yes					
Dimensions/Weight		8.30		08 x 60mm) / 1.873lb (85	50g)	
IP Rating	IP 54 / IK 04					
Safety Rating/CE Rating	IEC 61326 - 1 / IEC 61010 - 1 and IEC 61010 - 2 - 030, 600V CAT IV					
Compliance With Standards	IEC 61557 parts 1, 2, 4 and 10					

⁽¹⁾ $2k\Omega$ for Models 6532, 6534 & 6536 (2) To be added: 10V: 1% per 0.16Ω ; 25V: 0.4% per 0.16Ω , 50V: 2% per $G\Omega$, 100V: 1% per $G\Omega$; 250V: 0.4% per $G\Omega$; 500V: 0.2% per $G\Omega$; 1000V: 0.1% per $G\Omega$ (3) 10% / U_N is added per $100M\Omega$





MEGOHMMETERS

FRONT/TOP PANEL & FUNCTIONAL DISPLAYS

Model Dependent



FRONT PANEL ▼



▼ FUNCTIONAL DISPLAY



- Bargraph display of insulation measurement
- Secondary display
- 3 Main display
- 4 Function indicators



KEY	FUNCTION
<u> </u>	Select the LOCK, TIMER, PI or DAR functions
*	Switch the display back lighting on and off
HOLD	Freeze / unfreeze the measurement display
SET UP	Configure user programmable functions
→ 0 ←	Eliminate test lead resistance from continuity measurement
\Diamond	Models 6524, 6526, 6532, 6534 and 6536 - the ALARM key is used to activate / deactivate the alarms. Model 6526 - the ALARM key also has a two-color (green and red) indicator to indicate pass/fail conditions
A >	Select test time, voltage or test current results to show on the secondary display: • Program test duration for insulation measurements • Choose 200 or 20mA continuity test current • Program alarm thresholds for Models 6524, 6526, 6532 and 6534
∆REL	Δ REL key is used to display the measurement from which a stored reference measurement is subtracted (Models 6524, 6526, 6532 and 6534)
MEM	MEM key is used to store measurements (Models 6524, 6526, 6532 and 6534)
CLR	CLR key is used to erase stored measurements (Models 6524, 6526, 6532 and 6534)
*	Activate/deactivate Bluetooth wireless communication (Models 6526, 6532 and 6534)







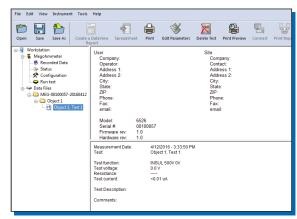
DataView®

Data Analysis & Reporting Software

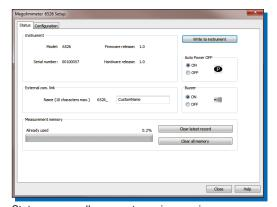
DataView® Software automatically recognizes the instrument when it is connected to the PC and opens the corresponding control panel. The tree structure menu offers users direct access to the data recorded in the instrument and its configuration.

Other Functions Available:

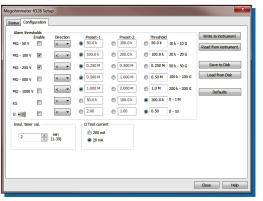
- Start and stop tests for your PC
- Real-time display of active tests
- DAR and PI ratio programming and display
- Graphical plot of the tests
- Generate reports from test results



Tree structured status screen provides the ability to select connected instruments, configure instruments, see the instrument's status and review stored test results.



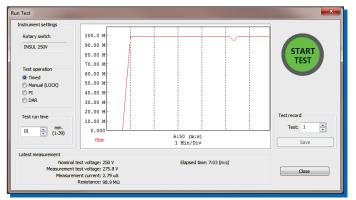
Status screen allows you to assign a unique name for the instrument and to check and clear memory as needed.



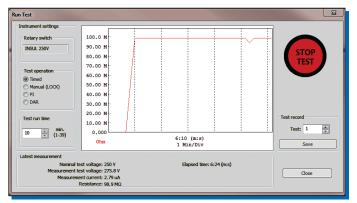
Configuration screen allows you to set alarm levels, test time and to read and write configurations from and to the instrument.



Select individual or multiple tests to download and review on your computer.



Select test conditions and start a test from the PC and display real-time measurement results graphically.



Stop a test in progress and display the test results.

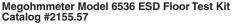


All Models

▼ ELECTRO STATIC DISCHARGE (ESD) FLOOR TEST KIT

The Model 6536 is also available as a floor kit. The kit contains the meter, two 5 pound (2.3 kg) floor weights, also referred to as NFPA probes, that are in compliance with EOS/ ESD 11.11 specifications. Each floor weight is coated with insulative paint and a conductive rubber base. The instrument, floor weights and test leads are packaged in a rugged field case. The kit provides all the necessary elements for compliance with the ANSI/ESD S20-20-2007 standard for testing ESD flooring. The system is ideal for testing both point to ground and point to point ESD flooring

measurements.



▼ ORDERING INFORMATION



▼ OPTIONAL ACCESSORIES

The Continuity Pole facilitates continuity measurements on multiple points that are in hard to reach areas or areas in close proximity to dangerous voltages

Continuity Pole Catalog #2138.54



The Megohmmeter Test Probe provides the ability to access test points at distances and places where it is not practical to initiate the test from the front panel of the

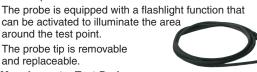
The test button on the probe is active for all Megohmmeter switch positions on the instrument and will initiate an insulation test when pressed

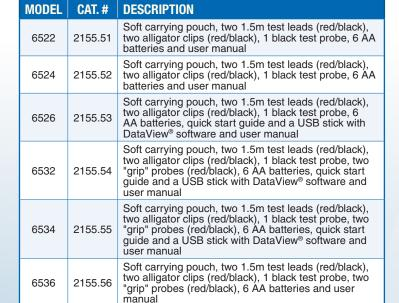
For multimeter functions, the probe is active without the need to press the Test button.

can be activated to illuminate the area

and replaceable.

Megohmmeter Test Probe Catalog #2155.75







Included with Model 6532 & Model 6534 (batteries and quick start guide, not shown)

ACCESSORIES CAT	TALOG NO.
Megohmmeter Test Probe	2155.75
Case - Field Case for all Handheld Megohmmeters (Waterproof)	2118.98
Case - Hands Free Carrying Case for all Handheld Megohmmeters	2118.99
Continuity Pole	2138.54



