

# **SERIES 62HS High Torque**

## **FEATURES**

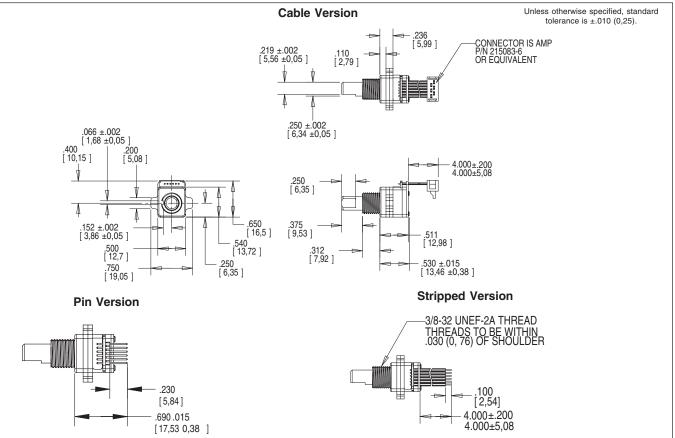
- High Rotational Torque Provides
- Positive Tactile Feedback
- · Optically Coupled for More than a Million Cycles
- Optional Integral Pushbutton
- Compatible with CMOS, TTL and HCMOS Logic
- Available in 8,12 and 16 Detent Positions
- · Choice of Cable Length and Terminations

## **APPLICATIONS**

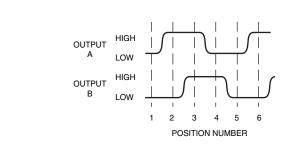
Avionics



## **DIMENSIONS** In inches (and millimeters)

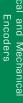


## WAVEFORM AND TRUTH TABLE



Clockwise Rotation		
Positio	on Output A	Output B
1		
2	•	
3	•	•
4		•

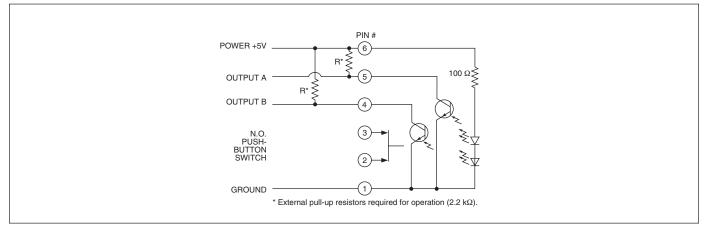
Indicates logic high; blank indicates logic low. Code repeats every 4 positions.



RoHS



#### CIRCUITRY



## **SPECIFICATIONS**

#### **Pushbutton Switch Ratings**

Rating: at 5 Vdc, 10 mA, resistive Contact Resistance: less than 10 ohms (TTL or CMOS compatible) Pushbutton Life: 3 million actuations minimum Voltage Breakdown: 250 Vac between

mutually insulated parts Contact Bounce: less than 4 mS at make and less than 10 mS at break Actuation Force: 1100 ±300g

#### **Encoder Ratings**

Coding: 2-bit quadrature coded output Operating Voltage: 5.0 ±.25 Vdc Supply Current: 30 mA maximum@5.0 Vdc Logic Output Characterisitics: Logic High: 3.0 Vdc minimum Logic Low: 1.0 Vdc maximum Mechanical Life: 1,000,000 cycles minimum (One cycle is a rotation through all positions and a full return)

Minimum Sink Current: 2.0 mA for 5 Vdc Power Consumption: 150mW maximum Output: open collector phototransistor Logic Rise and Fall: less than 30 mS max

Operating Torque: 5.0 in-oz +/- 1.5 in-oz initial

Shaft Push Out Force: 45 lbs minimum Mounting Torque: 15 in-lbs maximum Terminal Strength: 15 lbs cable pull-out force minimum

Operating Speed: 100 RPM maximum

#### **Environmental Ratings**

Operating Temperature Range: -40°C to 85°C Storage Temperature Range: -55°C to 100°C Vibration Resistance: Harmonic motion with amplitude of 15G, within a varied 10 to 2000 Hz frequency for 12 hours

Mechanical Shock: Test 1: 100G, 6 mS, half sine, 12.3 ft/s; Test 2: 100G, 6 mS, sawtooth, 9.7 ft/s

Relative Humidity: 90-95% at 40°C for 96 hours

## **Materials and Finishes**

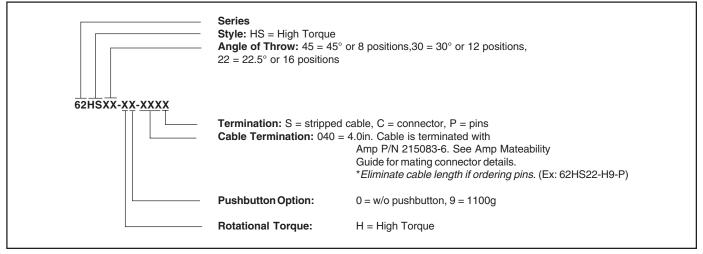
Code Housing: Reinforced thermoplastic Shaft: Stainless Steel

Bushing: Zinc casting Shaft Retaining Ring: Stainless steel Detent Spring: Stainless steel Detent Ball: Stainless steel Detent Section: Hiloy 610 Printed Circuit Boards: NEMA grade FR-4 gold over nickel or palladium Terminals: Brass, tin-plated Mounting Hardware: One brass, nickel-plated nut and stainless steel lockwasher supplied with each switch. Nut is 0.094 inches thick by 0.562 inches across flats Rotor: Thermoplastic Pushbutton Dome: Stainless steel Phototransistor: Planar Silicon NPN Infrared Emitter: Gallium aluminum arsenide Flex Cable: 28 AWG, stranded/top coated wire, PVC coated on .050" centers (cabled version) Header Pins: Brass, tin-plated Spacer: Hiloy 610

Shim: Stainless Steel

Backplate/Strain Relief: Stainless steel

## **ORDERING INFORMATION**



Encoders