SERIES 62A,V,D

1/2" Package

FEATURES

- Low Cost
- Long Life
- Available in 3.3 or 5.0 Vdc **Operating Voltages**
- High Torque Version to Emphasize Rotational Feel
- Economical Size
- Optically Coupled for More than a Million Cycles
- Optional Integral Pushbutton
- · Compatible with CMOS, TTL and HCMOS Logic
- Available in 12,16, 20, 24 and 32 Detent Positions (Non-detent also available)
- Choice of Cable Lengths and **Terminations**

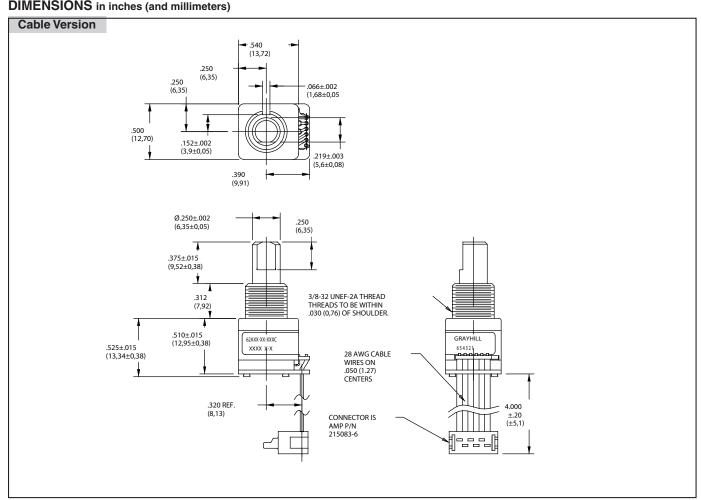
APPLICATIONS

 Global Positioning/Driver Information Systems

Medical Equipment

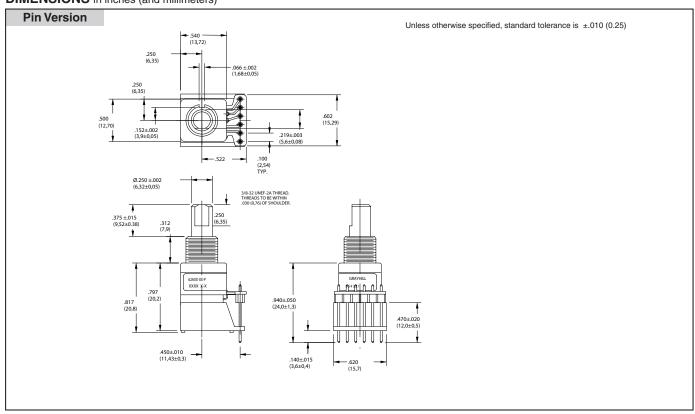


DIMENSIONS in inches (and millimeters)

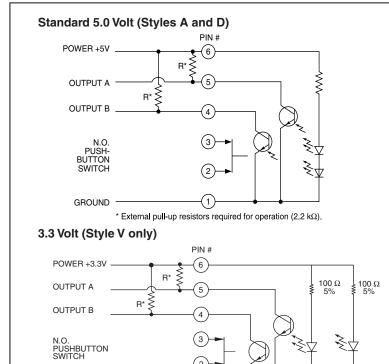




DIMENSIONS in inches (and millimeters)



CIRCUITRY, TRUTH TABLE, AND WAVEFORM Standard Quadrature 2-Bit Code

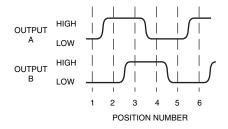


* External pull-up resisitors required for operation (2.2k Ω)

GROUND

Clockwise Rotation		
Position	Output A	Output B
1		
2	•	
3	•	•
4		•

Indicates logic high; blank indicates logic low. Code repeats every 4 positions.





SPECIFICATIONS

Electrical and Mechanical Ratings

Rating: 5 Vdc, 10 mA, resistive

Contact Resistance: less than 10 ohms (TTL

or CMOS compatible)

Pushbutton Life: 3 million actuations min. Contact Bounce: less than 4 mS at make

and less than 10 mS at break Actuation Force: 1000 ±300 grams Pushbutton Travel: .010/.025 inch Coding: 2-bit quadrature coded output Operating Voltage: 5.0 ±.25 Vdc, 3.30±.125

Vdc (style V only)

Voltage Breakdown: 250 Vac between

mutually insulated parts Supply Current: 30 mA maximum Logic Output Characterisitics:

Logic High: 3.8 Vdc (5.0 Vdc); 2.3 (3.3 Vdc)

minimum

Logic Low: 0.8 Vdc maximum

Rotational Life: 1,000,000 cycles minimum (One cycle is a rotation through all positions and a full return)

Minimum Sink Current: 2.0 mA for 5 Vdc;

1.0 mA for 3.3 Vdc

Power Consumption: 150 mW maximum for

5 Vdc: 80 mW for 3.3 Vdc

Optical Rise and Fall Times: less than 30 mS

maximum

Operating Torque:

Style A and V: 2.0 ±1.4 in-oz. initially Style D: 3.5 ±1.4 in-oz initially Non-detent: less than 1.5 in-oz initially Shaft Push Out Force: 45 lbs minimum Mounting Torque: 15 in-lbs maximum Terminal Strength: 15 lbs cable pull-out force

minimum

Operating Speed: 100 RPM maximum Axial Shaft Play: .010 maximum

Environmental Ratings

Operating Temperature Range: -40°C to 85°C

Storage Temperature Range:

-55°C to 100°C

Relative Humidity: 90-95% at 40°C

for 96 hours

Vibration Resistance: Harmonic motion with amplitude of 15G, within a varied 10 to 2000 Hz frequency for 12 hours per MIL-STD-202,

Method 204

Mechanical Shock: Test 1: 100G for 6 mS, half sine, 12.3 ft/s; Test 2: 100G for 6 mS, sawtooth,

9.7 ft/s

Materials and Finishes

Code Housing: Reinforced thermoplastic

Shaft: Zinc or aluminum **Bushing:** Zinc casting

Shaft Retaining Ring: Stainless steel

Detent Spring: Stainless steel

Printed Circuit Boards: NEMA grade FR-4

gold over nickel or palladium Terminals: Brass, tin-plated

Mounting Hardware: One brass, nickel-plated nut and zinc-plated spring steel with clear trivalent chromate finish lockwasher supplied with each switch. Nut is 0.094 inches thick by

0.435 inches across flats. Rotor: Thermoplastic

Code Housing: Thermoplastic Pushbutton Dome: Stainless steel Dome Retaining Disk: Thermoplastic Pushbutton Housing: Thermoplastic Phototransistor: Planar Silicon NPN Infrared Emitter: Gallium aluminum arsenide Pushbutton Contact: Brass, nickel-plated Flex Cable: 28 AWG, stranded/top coated wire, PVC coated on .050 or .100" centers (cabled

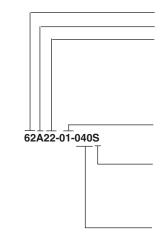
version)

Header Pins: Phospher bronze, tin-plated

Spacer: ABS

Backplate/Strain Relief: Stainless steel

ORDERING INFORMATION



Style: A = 1/2" package, 5.0 Vdc Input, D = high torque w/5.0 Vdc input, V = 3.3 Vdc input

Angle of Throw: Detent

 $11 = 11.25^{\circ}$ or 32 positions $15 = 15^{\circ}$ or 24 positions 18= 18° or 20 positions $22 = 22.5^{\circ}$ or 16 positions

 $30 = 30^{\circ}$ or 12 positions

 $01 = 11.25^{\circ} \text{ or } 32 \text{ positions}$ $05 = 15^{\circ}$ or 24 positions 08= 18° or 20 positions $02 = 22.5^{\circ}$ or 16 positions $03 = 30^{\circ}$ or 12 positions

Non-detent (Styles A&V only)

Pushbutton Option: 01 = w/o pushbutton, 02 = with pushbutton

Termination: S = Stripped cable; .050" centers SH = Stripped cable; .100" centers C = Connector; .050" centers

CH = Connector; .100" centers

P = Pin; .100" centers

Cable Length: Cable Terminination: 040 = 4.0in. Cable is terminated with Amp P/N 215083-6. See Amp Mateability Guide for Mating Connector details.

*Eliminate cable length if ordering pins. (Ex: 62A22-02-P).

These switches have Quadrature 2-bit code output and an optional shaft actuated pushbutton switch.

Custom materials, styles, colors, and markings are available. Control knobs available.

Available from your local Grayhill Component Distributor.

For prices and discounts, contact a local Sales Office, an authorized local Distributor, or Grayhill.