## IEC Appliance Inlet C6, insert Mounting, Front or Rear Side, Solder, PCB or Quick-connect Terminal







with optional retaining bracket



#### 70° C

#### App

# **Description**

- Drop-in type
- Appliance Inlet, Pin temperature 70 °C Protection class I
- The optional retaining bracket has to be ordered separately: 4700.0023
- Solder, Quick Connect or PCB Terminal

## See below:

# **Approvals and Compliances**

#### **Characteristics**

- Contact pins are turned from solid material

#### References

We recommend for new applications the type 0724

## Weblinks

pdf datasheet, html-datasheet, General Product Information, Distributor-Stock-Check, Accessories, Detailed request for product

#### **Technical Data**

Ratings IEC	2.5 A / 250 VAC; 50 Hz
Ratings UL/CSA	2.5 A / 250 VAC; 60 Hz
Dielectric Strength	> 4 kVAC between L-N > 2 kVAC between L/N-PE
	(1 min/50 Hz)
Allowable Operation Temperature	-25 °C to 70 °C
IP-Protection	from front side IP 20 acc. to IEC 60529
Insulation cover	Suitable for appliances with protection class I acc. to IEC 61140
Material: Housing	PA6, black, UL 94V-0

appliance inlet/-outlet	C6 acc. to IEC 60320-1
	UL 498, CSA C22.2 no. 42 (for cold
	conditions) pin-temperature 70 °C,
	2.5 A, Protection Class I

## **Approvals and Compliances**

Detailed information on product approvals, code requirements, usage instructions and detailed test conditions can be looked up in Details about Approvals

### **Approvals**

The approval mark is used by the testing authorities to certify compliance with the safety requirements placed on electronic products. Approval Reference Type: 2563

Approval Logo	Certificates	Certification Body	Description
_DVE	VDE Approvals	VDE	VDE Certificate Number: 40002273
<b>A</b>	UL Approvals	UL	UL File Number: E96454
C⊕ is	CSA Approvals	CSA	CSA Certification Record: 27324

### **Product standards**

Product standards that are referenced

Organization	Design	Standard	Description
<u>IEC</u>	Designed according to	IEC 60320-1	Appliance couplers for household and similar general purposes
<b>(I)</b>	Designed according to	UL 498	Standard for Attachment Plugs and Receptacles
GF Group	Designed according to	CSA C22.2 no. 42	General Use Receptacles, Attachment Plugs, and Similar Wiring Devices

# **Application standards**

Application standards where the product can be used

Organization	Design	Standard	Description
<u>IEC</u>	Designed for applications acc.	IEC/UL 60950	IEC 60950-1 includes the basic requirements for the safety of information technologyequipment.

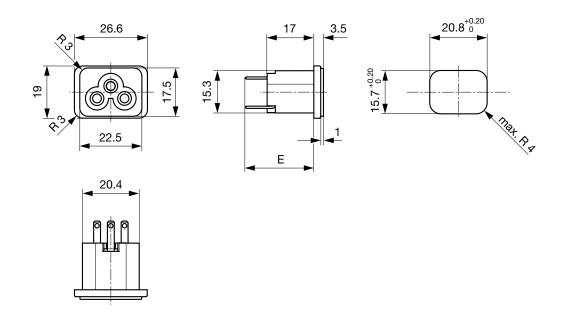
## Compliances

The product complies with following Guide Lines

Identification	Details	Initiator	Description
C€	CE declaration of conformity	SCHURTER AG	The CE marking declares that the product complies with the applicable requirements laid down in the harmonisation of Community legislation on its affixing in accordance with EU Regulation 765/2008.
RoHS	RoHS	SCHURTER AG	EU Directive RoHS 2011/65/EU
<b>50</b>	China RoHS	SCHURTER AG	The law SJ / T 11363-2006 (China RoHS) has been in force since 1 March 2007. It is similar to the EU directive RoHS.
REACH	REACH	SCHURTER AG	On 1 June 2007, Regulation (EC) No 1907/2006 on the Registration, Evaluation, Authorization and Restriction of Chemicals 1 (abbreviated as "REACH") entered into force.

# Dimensions [mm]

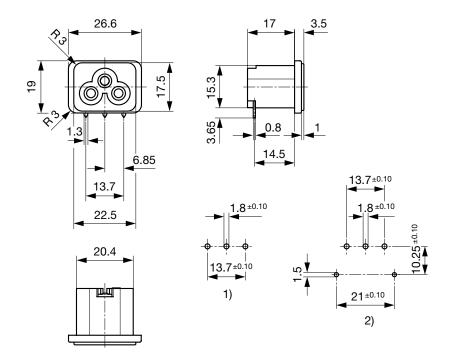
Solder or quick connect terminals



E: Solder terminals short: 18.9 mm

E: Solder terminals long: 22.6 mm E: Quick connect terminals 2.8x0.8 mm: 24.9 mm

### Solder terminals for PCB




- 1) without retaining bracket
- 2) with retaining bracket

### Config. Code

# 2563 - H - A B C 0- D - E

The characters are placeholders for the correspondingly keys of selections from the key tables.



Terminal Ground	Configuration key	Color	Configuration key
short solder terminal (L = 4.8 mm)	2	Black	Α
long solder terminal ( $L = 8.5 \text{ mm}$ )	3		
PCB-terminal standard (additional solder terminal)	4		
Blade terminal (2.8 x 0.8 mm)	7	2563 - H - A B C 0- D - <b>E = Style</b>	
Symbols similar as in table A		2000 11 / 10 0 0 D E = 0tylo	
		Style	Configuration key
2563 - H - A B C 0- <b>D</b> - E <b>= Color</b>		insert type	5

### **All Variants**

Terminals L / N	Terminal Ground	Config. Code	Order Number	
PCB-terminal standard (additional solder terminal)	PCB-terminal standard (additional solder terminal)	2563-X-4440-A-5	6160.0003	

The listet variants should be available from stock Other versions on request <a href="www.schurter.com/contact">www.schurter.com/contact</a>

Most Popular.

Availability for all products can be searched real-time:https://www.schurter.com/en/Stock-Check/Stock-Check-SCHURTER

100 Pcs Packaging unit

product selected for their own applications.