SERIES 60C

Multi-Function Joystick

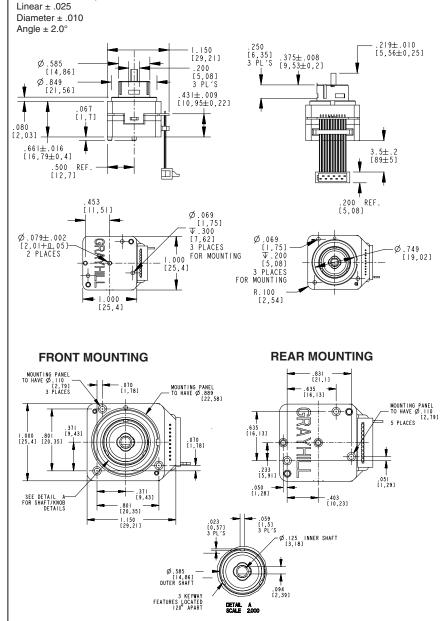
FEATURES

- Three-in-One Joystick, Optical Encoder and Pushbutton
- Compact Packaging
- Choices of Cable Length and Termination
- Customized Solutions Available

APPLICATIONS

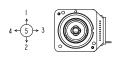
- Avionics
- Medical Equipment
- Automotive Navigation, Information & Entertainment Equipment


DIMENSIONS in inches (and millimeters) Unless otherwise specified, standard tolerance are:











TRUTH TABLE Standard Quadrature 2-Bit Code

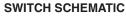
O INDICATES LOGIC HIGH O INDICATES LOGIC LOW

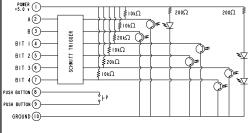
JOYSTICK

POSITION	BIT I	BIT 2	BIT 3	BIT 4
1	0	0	0	0
2	0	0	0	0
3	0	0	0	0
4	0	0	0	0
5	0	\circ	С	0

ENCODER

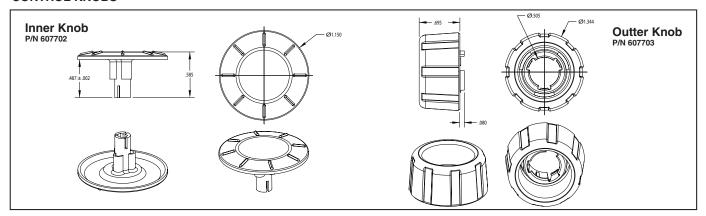
POSITION	OUTPUT A	OUTPUT B	
#1	0	0	
#2		0	
#3			
#4	0	0	







CONTROL KNOBS



SPECIFICATIONS

Rotary

Electrical and Mechanical Ratings
Operating Voltage: 5.00 ± 0.25 Vdc
Supply Current: 35mA TYP at 5 Vdc
Power Consumption: 175mW TYP at 5Vdc
Output: Direct output from inverting Schmitt
trigger

Output Code: 2-Bit quadrature, channel A leads channel B by 90° in cw rotation Logic Output Characteristics:

High: No less than 3.5 Vdc Low: No greater than 1.0 Vdc

Mechanical Life: 500K rotational cycles (through all positions and a full return) **Rotational Torque:** medium torque option 3.00±2.00 in-oz, torque shall be within 50% of initial value throughout life

Mounting Torque: 15 in-lbs. maximum
Shaft Push/Pull Out Force: 25 lbs minimum
Terminal Strength: 15 lbs terminal minimum

Joystick

Electrical and Mechanical Ratings Operating Voltage: 5.00 ± 0.25 Vdc

Supply Current: 35mA at TYP at 5 Vdc Power Consumption: 175mW TYP at 5Vdc Output: Direct output from inverting Schmitt trigger

Logic Output Characteristics:

High: No less than 3.5 Vdc Low: No greater than 1.0 Vdc **Mechanical Life:** 500K cycles (through all positions and a full return) **Angle of Throw:** 8° max. in all directions

Pushbutton

Electrical and Mechanical Ratings

Rating: 10 mA at 5 Vdc resistive
Contact Resistance: less than 10 ohms
Contact Bounce: < 4ms make, 10 ms break
Mechanical Life: 500K actuations minimum
Actuation Force: option 7 = 485 ± 115grams
Pushbutton Travel: 0.033 ± 0.015 inches to
contact; 0.075 inches maximum

Environmental Ratings

Operating Temperature Range: -40°C to

85°C

Storage Temperature Range: -55°C to 100°C.

100°C

Relative Humidity: 96 hours at 90-95%

humidity at 40°C

Vibration: Harmonic motion with amplitude of

15g, within a varied 10 to 2000 Hz

Mechanical Shock:

Test 1: 100g for 6ms half-sine wave with a

velocity change of 12.3 ft/s

Test 2: 100g for 6ms sawtooth wave with a

velocity change of 9.7 ft/s

Thermocycle: 4 hours cycling between

-40°C to 85°C

Materials and Finishes

Bushing: Thermoplastic
Shaft Outer: Thermoplastic
Upper Housing: Thermoplastic
Pushbutton Rocker: Thermoplastic
Pushbutton Actuator: Thermoplastic
Inner Shaft Slide: Thermoplastic

Slider Plate: Thermoplastic Backplate: Thermplastic

Lightpipe, Joystick: Thermoplastic **Lightpipe, 16 pos:** Thermoplastic **Centering Profile:** Thermoplastic

Shaft Inner: Aluminum
Pins: Stainless steel
Barbed Rivet: Stainless steel

Detent Balls: Carbon steel 100 with nickel

finish

Centering Balls: Carbon steel 100 with nickel

finish

Detent Springs: Tinned music wire **Centering Springs:** Tinned music wire **Cable ASM:** .050 round conductor flat cable, PVC coated. Conductors are stranded, top-coated wire

Solder: 95.5% SN, 4% AG, 0.5% CU

Dome: Stainless steel

PCB 16 Pos: NEMA grade FR-4. Plating is

gold or palladium over nickel

Infrared Emitter: Gallium aluminum arsenide

Phototransistor: Planar silicon

Resistor: Carbon film

Schmitt Trigger: RoHS Compliant TSSOP,

14 pin

Lubricating Grease: Nyogel 774L **Label:** TT406 Thermal transfer cast film

OPTIONS

Contact Grayhill for custom terminations, rotational torque, number of positions, shaft configurations, and resolutions. Control knobs are also available.

ORDERING INFORMATION



Sarias

Angle of Throw: 22= 22.5° or 16 positions **Rotation Torque:** M= Medium torque

Pushbutton: 7= 485 grams **Joystick:** 4= Four directions

Termination: 0.050" center ribbon cable with; C= Connector; S= 0.1" stripped end

Cable Length: 025 thru 250 in 1/2 inch increments, 060= 6.0 inch cable

Available from your local Grayhill Distributor. For prices and discounts, contact a local sales office, an authorized distributor, or Grayhill.