

LUMO 75 (40)

General data

LUMOTAST 75 IP40 pushbutton range

Illuminated pushbuttons, signal lamps and keylock switches
• Mounting hole diameter 16.2 mm

- Degree of protection IP40
- Solder terminals for the following wire cross-sections:
- Installed 0.5 mm² max.
- Factory terminated 0.35 mm² max.
- 250 V/4 A max.
- 2 NC + 2 NO max. (3 NC + 3 NO on request)
- Lamp socket T 4.5

Content

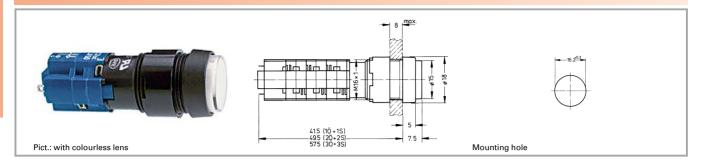
LUMOTAST 75 illuminated pushbutton IP40	1 - 38
LUMOTAST 75 illuminated pushbutton IP40, protruding lens, round collar	1 - 40
LUMOTAST 75 illuminated pushbutton IP40, flush lens, square collar	1 - 41
LUMOTAST 75 illuminated pushbutton IP40, flush lens, rectangular collar	1 - 42
LUMOTAST 75 illuminated pushbutton IP40, protruding lens, square collar	1 - 43
LUMOTAST 75 keylock switch IP40	1 - 44
LUMOTAST 75 keylock switch IP40, round collar	1 - 45
LUMOTAST 75 keylock switch IP40, rectangular collar	1 - 46
LUMOTAST 75 IP40 signal lamp with lamp socket T 4.5	1 - 48
LUMOTAST 75 IP40 signal lamp with lamp socket T 4.5, round collar, protruding lens	1 - 49
LUMOTAST 75 IP40 signal lamp, square collar, flush lens	1 - 50
LUMOTAST 75 IP40 signal lamp, rectangular collar, flush lens	1 - 50
LUMOTAST 75 IP40 signal lamp, square collar, protruding lens	1 - 51

Pushbuttons 1 - 37 **LUMO**

75 (40)



LUMOTAST 75 illuminated pushbutton IP40



Technical data

General information

Form of lens see order block Form of collar see order block Colour of collar see order block

Dimensions

Length of collar see order block Width of collar see order block see order block Diameter of collar Overall height 7.5 mm 41.5/49.5/57.5 mm Mounting depth

Mounting hole 16.2 mm

Mechanical design

Mounting ring nut Terminals solder terminals Contact system snap-action bridge contact Contact function see order block Contact arrangement see order block

Contact materials Ag Illuminability yes Lamp socket T 4.5

Mechanical characteristics

Operating force max. 3 ... 6.5 N Operating travel 2.7 mm Switching travel NC 1.6 mm Switching travel NO 0.9 mm Robustness min. 100 N

Electrical characteristics

Rated voltage AC max. 250 V Rated voltage DC max. 220 V Rated voltage AC/DC min. 12 V

Rated current AC max. 4 A 0.2 A Rated current DC max. Rated current AC/DC min. 5 mA Contact resistance acc. to life max. 200 m Ω Protection class

Other specifications

Operating life, at 250 V/2 A (operations) Operating life, at 250 V/4 A (operations)

Degree of protection from front side

Ambient temp. operating

Ambient temp. operating

without lamp max. Ambient temp. operating

with lamp max.

Storage temperature min. Storage temperature max. Resistance to constant environment

Resistance at variable

environment

Approvals

Flame class acc. to UL 94 Hot wire ignition acc. to IEC 60695-2-1

200000 (momentary)

60000 (momentary), 10000 (latching)

IP40

-25 °C

+70 °C

+55 °C

-40 °C +80 °C

according to

IEC 600 68-2-3 and 2-30

according to

IEC 600 68-2-14 and 2-33 ENEC 25 T 55 (70), UL,

CSA V 1

yes

Accessories LUMOTAST 75 illuminated pushbutton IP40

Description	Photo	Order no.	Page
Filament lamp, T 4.5 base, 12 V		1.90.100.022/0000	5 - 6
Filament lamp, T 4.5 base, 24 V		1.90.100.023/0000	5 - 6



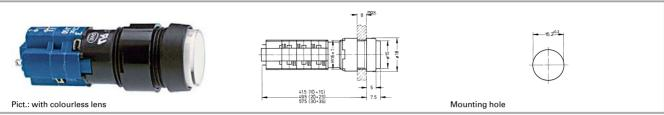
Accessories LUMOTAST 75 illuminated pushbutton IP40

Description	Photo	Order no.	Page
LED T 4.5 superbright, red, 24 V		1.90.690.331/0000	5 - 18
LED T 4.5 superbright, green, 24 V		1.90.690.332/0000	5 - 18
LED T 4.5 superbright, yellow, 24 V		1.90.690.333/0000	5 - 18
LED T 4.5 superbright, blue, 24 V		1.90.690.334/0000	5 - 18
LED T 4.5 superbright, white, 24 V		1.90.690.335/0000	5 - 18
LED T 4.5, red, 2-3 V		1.90.692.001/0000	5 - 18
LED T 4.5, green, 2-3 V		1.90.692.002/0000	5 - 18
LED T 4.5, yellow, 2-3 V		1.90.692.003/0000	5 - 18
Lamp extractor for T 4.5/5.5, lamp diameter 4 mm		1.90.900.002/0000	5 - 22
Lamp extractor for lamp diameter 5-6 mm		1.90.900.004/0000	5 - 22
Protective cap (for 18 x 24 collar)	্য	5.05.800.027/0000	5 - 26
Blanking cap, black, to cover spare holes, dimensions 18 x 18 mm	1	5.52.006.020/0103	5 - 28
Blanking cap, black, to cover spare holes, dimensions 18 x 24 mm	N.	5.52.006.021/0100	5 - 28
Blanking cap, black, to cover spare holes, round 18 mm	P	5.52.006.022/0100	5 - 28
Fixing spanner M 15, M 16		5.58.002.019/0105	5 - 23

LUMO

75 (40)

LUMOTAST 75 illuminated pushbutton IP40, protruding lens, round collar



Contact arrangement	Contact function	Colour of collar	Order no. without lens	Note
1 NC + 1 NO	momentary	black	1.15.108.451/0000	Please include the desired lens and diffuser in your order.
1 NC + 1 NO	latching	black	1.15.108.551/0000	Please include the desired lens and diffuser in your order.
2 NC + 2 NO	momentary	black	1.15.108.452/0000	Please include the desired lens and diffuser in your order.
2 NC + 2 NO	latching	black	1.15.108.552/0000	Please include the desired lens and diffuser in your order.

LUMO 75 (40)

Technical data see page 1 - 38

Lens, round, transparent colourless, for filament lamp or LED: 5.49.257.011/1002

Lens, round, transparent red, for LED: 5.49.257.011/1301

Lens, round, transparent red, for filament lamp: 5.49.257.011/1303

Lens, round, transparent yellow, for filament lamp or LED: 5.49.257.011/1402

Lens, round, transparent green, for filament lamp: 5.49.257.011/1502 Lens, round, transparent green, for LED: 5.49.257.011/1503

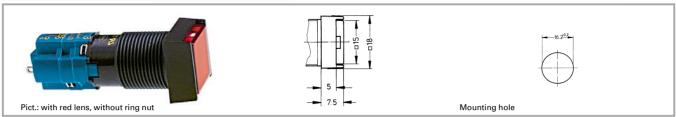
Lens, round, transparent blue, for filament lamp: 5.49.257.011/1601

Diffuser, round, for filament lamp, without legend: 5.72.050.000/0202

Diffuser, round, for LED, without legend: 5.72.050.000/0214



LUMOTAST 75 illuminated pushbutton IP40, flush lens, square collar



Contact arrangement	Contact function	Colour of collar	Order no. without lens	Note
1 NC + 1 NO	momentary	black	•	Please include the desired lens and diffuser in your order.
1 NC + 1 NO	latching	black	1.15.108.351/0000	Please include the desired lens and diffuser in your order.
2 NC + 2 NO	momentary	black	1.15.108.252/0000	Please include the desired lens and diffuser in your order.
2 NC + 2 NO	latching	black	1.15.108.352/0000	Please include the desired lens and diffuser in your order.

Technical data see page 1 - 38

Lens, square, transparent colourless, for filament lamp or LED: 5.49.275.036/1002

Lens, square, transparent red, for LED: 5.49.275.036/1301

Lens, square, transparent red, for filament lamp: 5.49.275.036/1303

Lens, square, transparent yellow, for filament lamp or LED: 5.49.275.036/1402

Lens, square, transparent green, for filament lamp: 5.49.275.036/1502 Lens, square, transparent green, for LED: 5.49.275.036/1503

Lens, square, transparent blue, for filament lamp: 5.49.275.036/1601

Accessories:

Sealing cap IP65 (for 18 x 18 collar): 5.05.200.009/0000 Protective cap (for 18 x 18 collar): 5.05.800.030/0000

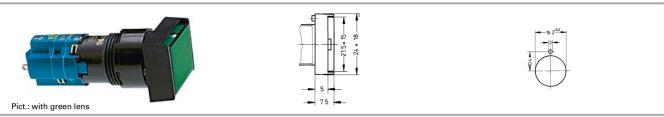
Diffuser, square, for filament lamp, without legend: 5.73.013.000/0202

Diffuser, square, for LED, without legend: 5.73.013.000/0214

LUMO 75 (40)



LUMOTAST 75 illuminated pushbutton IP40, flush lens, rectangular collar



Contact arrangement	Contact function	Colour of collar	Order no. without lens	Note
1 NC + 1 NO	momentary	black	1.15.108.051/0000	Please include the desired lens and diffuser in your order.
1 NC + 1 NO	latching	black	1.15.108.151/0000	Please include the desired lens and diffuser in your order.
2 NC + 2 NO	momentary	black	1.15.108.052/0000	Please include the desired lens and diffuser in your order.
2 NC + 2 NO	latching	black	1.15.108.152/0000	Please include the desired lens and diffuser in your order.

LUMO 75 (40)

Technical data see page 1 - 38

Lens, rectangular, transparent colourless, for filament lamp or LED: 5.49.275.032/1002

Lens, rectangular, transparent red, for LED: 5.49.275.032/1301 Lens, rectangular, transparent red, for filament lamp: 5.49.275.032/1303

Lens, rectangular, transparent yellow, for filament lamp or LED: 5.49.275.032/1402

Lens, rectangular, transparent green, for filament lamp: 5.49.275.032/1502

Lens, rectangular, transparent green, for LED: 5.49.275.032/1503

Lens, rectangular, transparent blue, for filament lamp: 5.49.275.032/1601

Accessories:

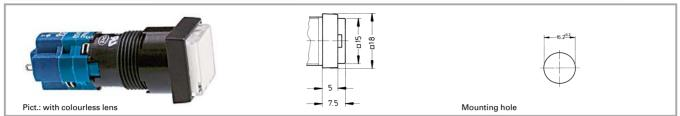
Sealing cap IP65 (for 18 x 24 collar): 5.05.200.008/0000 Protective cap (for 18 x 24 collar): 5.05.800.027/0000

Diffuser, rectangular, for filament lamp, without legend: 5.73.012.000/0202

Diffuser, rectangular, for LED, without legend: 5.73.012.000/0214



LUMOTAST 75 illuminated pushbutton IP40, protruding lens, square collar



Contact arra	angement	Contact function	Colour of collar	Order no. without lens	Note
1 NC +	1 NO	momentary	black	•	Please include the desired lens and diffuser in your order.
1 NC +	1 NO	latching	black		Please include the desired lens and diffuser in your order.
2 NC +	2 NO	momentary	black		Please include the desired lens and diffuser in your order.
2 NC +	2 NO	latching	black	1.15.108.357/0000	Please include the desired lens and diffuser in your order.

Technical data see page 1 - 38

Lens, square, transparent colourless, for filament lamp or LED: 5.49.275.036/1002

Lens, square, transparent red, for LED: 5.49.275.036/1301

Lens, square, transparent red, for filament lamp: 5.49.275.036/1303

Lens, square, transparent yellow, for filament lamp or LED: 5.49.275.036/1402

Lens, square, transparent green, for filament lamp: 5.49.275.036/1502

Lens, square, transparent green, for LED: 5.49.275.036/1503

Lens, square, transparent blue, for filament lamp: 5.49.275.036/1601

Sealing cap IP65 (for 18 x 18 collar): 5.05.200.009/0000 Protective cap (for 18 x 18 collar): 5.05.800.030/0000

Diffuser, square, for filament lamp, without legend: 5.73.013.000/0202

Diffuser, square, for LED, without legend: 5.73.013.000/0214

LUMO 75 (40)



LUMOTAST 75 keylock switch IP40



Technical data

General information
Form of lens

LUMO

75 (40)

rm of lens Colour of collar Form of collar

Dimensions Length of collar see order block Diameter of collar see order block Width of collar see order block

Overall height (without key)

Mounting depth Mounting hole

Mechanical design

Mounting ring nut Terminals solder terminals

snap-action bridge contact Contact system Contact function see order block

7.5 mm

16.2 mm

Contact arrangement see order block

Contact materials Ag Illuminability no Lock

cylinder lock Wafers 4 pins Lock type 1D 21 Number of locking

45 positions . Main key nο Symmetric key

Key removal position see order block

Mechanical characteristics

Rotating angle see order block

Electrical characteristics

Rated voltage AC max. 250 V Rated voltage DC max. 220 V

Rated voltage AC/DC min. 12 V Rated current AC max. 4 A Rated current DC max. 0.02 A Rated current AC/DC min. 5 mA Contact resistance acc. 200 m Ω to life max. 10 ms Bouncing time max. ESD-strength min.

Other specifications

Operating life, at 250 V/2 A (operations) Operating life, at 250 V/4 A (operations) 50000 (momentary) Degree of protection

from front side IP40 Ambient temp, operating

min. Ambient temp, operating

max.

Storage temperature min. Storage temperature max. Resistance to constant environment

Resistance at variable environment

Weight max.

Approvals

Flame class acc. to UL 94

Hot wire ignition acc. to IEC 60695-2-1

14 kV

50000 (momentary)

-25 °C

+70 °C -40 °C

+80 °C

according to

IEC 600 68-2-3 and 2-30

according to

IEC 600 68-2-14 and 2-33

ENEC 25 T 55 (70), UL,

CSA V 1

yes

Accessories LUMOTAST 75 keylock switch IP40

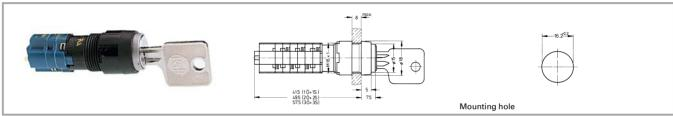
Description	Photo	Order no.	Page
Blanking cap, black, to cover spare holes, dimensions 18 x 24 mm	T.	5.52.006.021/0100	5 - 28
Blanking cap, black, to cover spare holes, round 18 mm	P	5.52.006.022/0100	5 - 28



Accessories LUMOTAST 75 keylock switch IP40

Description	Photo	Order no.	Page
Fixing spanner M 15, M 16		5.58.002.019/0105	5 - 23
Key cap for LUMO 75		5.58.002.030/0000	
Spare key for LUMO 75		5.58.004.721/0000	

LUMOTAST 75 keylock switch IP40, round collar



Contact arrangement	Contact function	Rotating angle		Key removal position	Colour of collar	Order no.
1 NC + 1 NO	latching	90°	Ů,	0	black	1.15.108.851/0000
1 NC + 1 NO	latching	90°	Ď,	0+1	black	1.15.108.911/0000
1 NC + 1 NO	momentary	45°	\bar{\bar{\bar{\bar{\bar{\bar{\bar{	0	black	1.15.108.941/0000
2 NC + 2 NO	latching	90°	Ď,	0	black	1.15.108.852/0000
2 NC + 2 NO	latching	90°	L L	0+1	black	1.15.108.912/0000

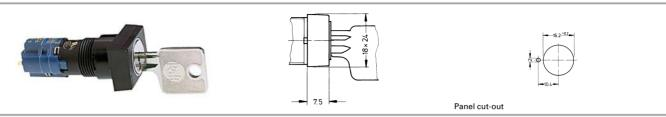
Technical data see page 1 - 44

Included: 2 keys.

Other lock variants and contacts available on request.

LUMO 75 (40) LUMO 75 (40)

LUMOTAST 75 keylock switch IP40, rectangular collar



Contact arrangement	Contact function	Rotating angle		Key removal position	Colour of collar	Order no.
1 NC + 1 NO	latching	90°	Ľ,	0	black	1.15.108.571/0100
1 NC + 1 NO	latching	90°		0+1	black	1.15.108.631/0100
1 NC + 1 NO	momentary	45°		0	black	1.15.108.661/0100
2 NC + 2 NO	latching	90°	Ľ,	0	black	1.15.108.572/0100
2 NC + 2 NO	latching	90°	Ľ,	0+1	black	1.15.108.632/0100

Technical data see page 1 - 44

Included: 2 keys.

Other lock variants and contacts available on request.