

# **SERIES 572**

**Crimp Contact:** 

Part No (Material)

570-290-751 (Brass)

570-291-731 (Ph. Brz.)

570-290-731 (Brass)

570-290-711 (Brass)

Part No (Material)

570-290-761 (Brass)

570-291-741 (Ph. Brz.)

570-290-741 (Brass)

570-291-721 (Ph. Brz.)


570-290-721 (Brass)

Contact EDAC for more information.

Ø 4.9



## Wire to Wire / Wire to Board 5.8mm Pitch



### 5.8mm Pitch, Rated Current: 10A max

- Fully Waterproof with Double Latch Solution
- Available in Wire-to-Wire and Wire-to-Board Options
- Seals preassembled into housing; no external sealing required available in 1, 2, or 3 Positions
- True Crimp and Poke Solution

Male Contact (Pin)

AWG#

14

20-16

20-16

22-20

Female Contact (Socket)

AWG#

14

20-16

20-16

22-20

22-20

5.0

\*\*Crimp Contacts are also available in strips of 40pcs.

Internal Polarization to Prevent Mismating

Ins. Dia.

Max. Ø3.1

Max. Ø3.1

Max. Ø3.1

Max. Ø2.7

Ins. Dia.

Max. Ø3.1

Max. Ø3.1

Max. Ø3.1

Max. Ø2.7

Max. Ø2.7

Pcs/Reel

4,000

4,000

4,000

4,000

Pcs/Reel

4,000

4,000

4,000

4,000

4,000

570-260-001

570-260-002

- Available with wire already installed
- Wide range of wire sizes available
- Waterproof Grade IP67 Certified



### **Specifications:**

| No. of Positions      | 1, 2, 3             |
|-----------------------|---------------------|
| Pitch                 | 5.8mm               |
| Rated Voltage         | 300V                |
| Rated Current         | 10A max             |
| Withstanding Voltage  | 1700V AC (rms)      |
| Contact Resistance    | 10 mΩ max           |
| Insulation Resistance | 1000 MΩ min./DC500V |
| Temperature Range     | -40°C to +105°C     |
| PCB Thickness         | 1.6mm               |
|                       |                     |

### Materials:

|                      | Housing | PBT, UL 94V-0            |
|----------------------|---------|--------------------------|
| Poke                 | Contact | Ph. Brz. or Brass        |
| PCB Header           | Housing | PBT with Glass, UL 94V-0 |
|                      | Contact | Brass                    |
| Contact Plat         | ing     | Tin Plating              |
| Wire & Housing Seals |         | Silicone Rubber          |

#### Wire

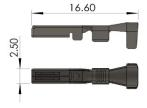
570-260-004

**Ordering Guide:** 

| & Housing seals | Silicone Rub | ber        | **Housing  | coals are alre | adv pro-acco | mbled in the  |
|-----------------|--------------|------------|------------|----------------|--------------|---------------|
| re Seal:        |              |            | connector. |                | auy pre-asse | indieu in the |
| Part No.        | Wire O.D.    | Color      | AWG#       | Ø Dia.         | Height       |               |
| 570-260-001     | Ø1.7~Ø2.1    | Black      | 22         | Ø 5.0          | 6.0          |               |
| 570-260-002     | Ø2.1~Ø2.7    | Light Blue | 22-20      | Ø 5.0          | 6.0          | 200           |
| 570-260-003     | Ø2.1~Ø2.7    | Blue       | 22-20      | Ø 5.0          | 6.7          | DIA           |

20-14

572-002-000-100

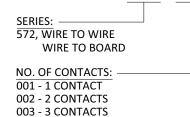


570-260-004

23

Assembly Layout

570-260-003



Ø2.7~Ø3.1

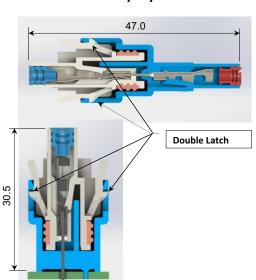
Brown

CONTACT CODE: -000 - NO CONTACTS (ONLY FOR CRIMP CONTACTS)

420 - BOARD MOUNT CONTACTS

### STYLE: -

101 - WHITE MALE HOUSING (ONLY FOR BOARD MOUNT CONTACTS) 301 - BLUE MALE HOUSING (ONLY FOR BOARD MOUNT CONTACTS) **100 - WHITE MALE HOUSING FOR CRIMP CONTACTS** 300 - BLUE MALE HOUSING FOR CRIMP CONTACTS 200 - WHITE FEMALE HOUSING FOR CRIMP CONTACTS 400 - BLUE FEMALE HOUSING FOR CRIMP CONTACTS






# **SERIES 572**



Wire to Wire / Wire to Board 5.8mm Pitch

### Male Housing:


572-001-000-XXX



572-002-000-XXX



572-003-000-XXX




## Male Housing:


| Housing | ххх |
|---------|-----|
| Color   |     |
| White   | 100 |
| Blue    | 300 |

## Female Housing:

572-001-000-YYY



572-002-000-YYY



572-003-000-YYY

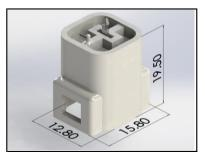


## Female Housing:


| Housing<br>Color | YYY |
|------------------|-----|
| White            | 200 |
| Blue             | 400 |

### **PCB Header**


572-001-420-XXX



572-002-420-XXX



572-003-420-XXX



**PCB Header** 

| Housing | ххх |  |
|---------|-----|--|
| Color   |     |  |
| White   | 101 |  |
| Blue    | 301 |  |



G-Seal

Wire to Wire / Wire to Board 5.8mm Pitch

**SERIES 572** 

## **Recommended PCB Layout**

