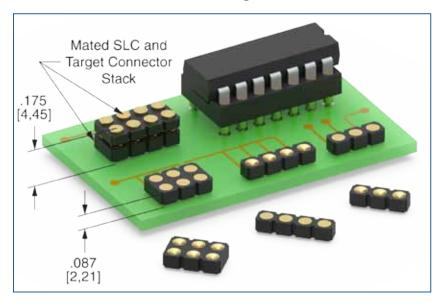
# MAXIMUM SOLUTIONS

#### **New Low Profile Target Connectors**



Mill-Max is excited to announce the release of our lowest profile target connectors with an above board height of only .087" (2,21mm). Target connectors are used in place of SMT pads on a PCB as the mating surface for spring-loaded pins. They provide increased durability and are useful in achieving specific distances between boards.

To augment our existing .100" (2,54mm) grid target connector lineup we are introducing four new, low profile products. These connectors are all surface mount, available in single or double row packages and are offered with flat or concave target faces. Concave face targets provide additional surface area for mating and can aid in centering/alignment of components and/or boards fitted with spring-loaded connectors. Precision-machined pins with an overall length tolerance of +/- .0015" (+/-.0381mm) help to achieve a co-planarity of .005" (,13mm) or better for connectors up to 1" (25,4mm) long. Advanced machining techniques are used to ensure no burr protrusion on either the target face or the surface mount termination end.

Here is the part number breakdown for these new connectors:

Part Number	Number of Rows	Target Face Style
319-10-1XX-30-540000	Single	Flat
319-10-1XX-30-550000	Single	Concave
419-10-2XX-30-540000	Double	Flat
419-10-2XX-30-550000	Double	Concave



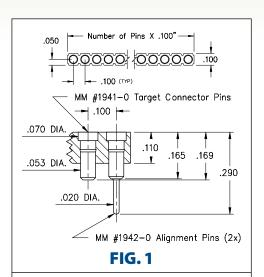


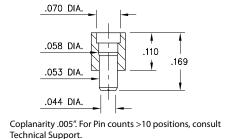
Combining target connectors with spring-loaded connectors on opposing boards can be a simple and convenient solution for making connections between stacked boards or docking stations and devices. These new connectors are ideally suited for low profile applications where multiple connections are required. To achieve an ultra-low profile mated pair using these target connectors, the Mill-Max series 815 and 817 (single and double row respectively) are the ideal choice. The 815/817 connectors, compressed to ½ stroke and used in combination with these new low profile target connectors, provide a board to board spacing of just .175" (4,45mm).

All the pins are precision-machined and gold-plated for environmental protection, durability and good conductivity. The connector insulators are molded from high temperature plastic suitable for most soldering process including RoHS environments. All of these products are RoHS compliant. See the attached catalog pages for further details.

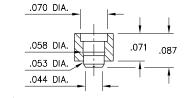
For more information, please visit: www.mill-max.com/PR674.

### SERIES 319, 399 • .100" GRID TARGET CONNECTORS FOR SPRING-LOADED ASSEMBLIES • SINGLE ROW STRIPS



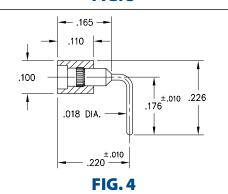


#### FIG. 2




Coplanarity .005" For Pin counts >10 positions, consult Technical Support.

#### FIG. 3

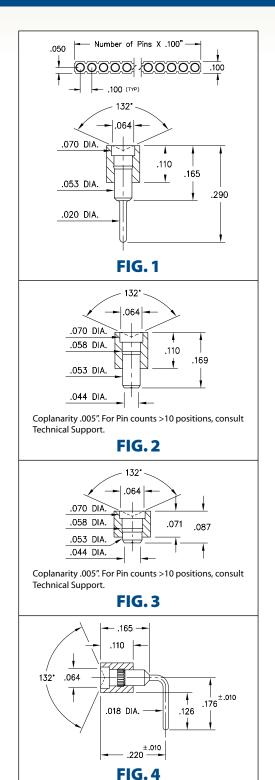


- Series 319 and 399 Spring Target Connectors, supplied in single row strips. Available in SMT and right angle through-hole termination configurations
- Target Connectors provide an excellent goldplated conductive mating surface for spring loaded connectors. These series are offered with a flat face for making contact with our standard .042" dia. spring pin plungers
- Target connectors use MM #1940, #1941/1942, #1953 and #1954 pins. See pages 218 & 223.3 for details
- Insulators are high temperature thermoplastic




	Series 319041 Surface	Mount w/ Alignments Pins	
FIG. 1	319-10-1	-30-041000	
	Specify number of pins	03-64	
	Series 319008	Surface Mount	
FIG. 2	319-10-1	-30-008000	
	Specify number of pins	O1-64	
	Series 319054	Low Profile Surface Mount	
FIG. 3	319-10-1	-30-054000	
	Specify number of pins	···· 01-64	
	Series 399008	Right Angle Solder Tails	
FIG. 4	399-10-1	-10-008000	
	Specify number of pins	··· 01-64	
RoHS-2 2011/65/EU  XX=Plating Code See Below  For Electrical, Mechanical & Environmental Data, See page 264			
SPECIFY PLATING CODE XX= 10 ◆			
Pin Plating 💳	10 μ" Au		

### SERIES 319, 399 • .100" GRID CONCAVE FACE TARGET CONNECTORS FOR SPRING-LOADED ASSEMBLIES • SINGLE ROW STRIPS



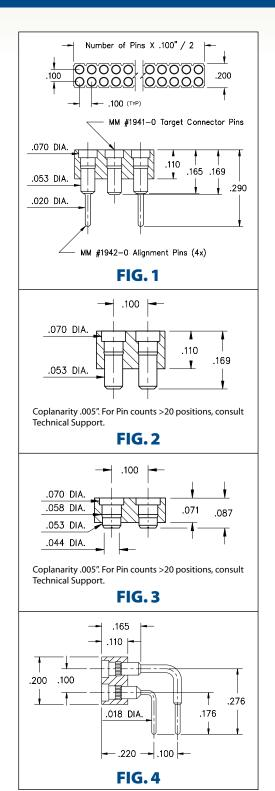
- Series 319 and 399 Spring Target Connectors, supplied in single row strips. Available in SMT and right angle through-hole termination configurations
- Target Connectors provide an excellent goldplated conductive mating surface for spring loaded connectors. These series are offered with a concave face for making contact with our standard .042" dia. spring pin plungers
- Target connectors use MM #1948, #1955, #1957 and #1960 pins. See pages 223.1, 223.2 and 223.3 for details
- Insulators are high temperature thermoplastic




	Series 319006	Standard Solder Tails
FIG. 1	319-10-100-006000	
	Specify number of pins	01-64
	Series 319007	Surface Mount
FIG. 2	319-10-130-007000	
	Specify number of pins	01-64
	Series 319055	Low Profile Surface Mount
FIG. 3	319-10-1	30-055000
	Specify number of pins	01-64
	Series 399007	Right Angle Solder Tails
FIG. 4	399-10-110-007000	
	Specify number of pins	01-64
ROHS-2 2011/65/EU  XX=Plating Code See Below  For Electrical, Mechanical & Environmental Data, See page 264		
SPECIFY PLATING CODE XX= 10 ◆		
Pin Plating =	10 μ" Au	



### SERIES 419, 499 • .100" GRID TARGET CONNECTORS FOR SPRING-LOADED ASSEMBLIES • DOUBLE ROW STRIPS



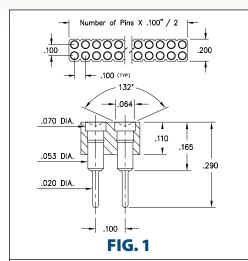
- Series 419 and 499 Spring Target Connectors, supplied in double row strips. Available in SMT and right angle through-hole termination configurations
- Target Connectors provide an excellent goldplated conductive mating surface for spring loaded connectors. These series are offered with a flat face for making contact with our standard .042" dia. spring pin plungers
- Target connectors use MM #1940, #1941/1942, #1953 and #1954 pins. See pages 218 & 223.3 for details
- Insulators are high temperature thermoplastic

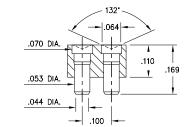


	Series 419042 Su	rface Mount w/ Alignments Pins
FIG. 1	419-10 <sup>-</sup>	-230-042000
	Specify number of pins	06-72
	Series 419041	Surface Mount
FIG. 2	419-10-230-041000	
	Specify number of pins	04-72
	Series 419054	Low Profile Surface Mount
FIG. 3	419-10-	-230-054000
	Specify number of pins	04-72
	Series 499008	Right Angle Solder Tails
FIG. 4	499-10-210-008000	
	Specify number of pins	04-64
ROHS-2 2011/65/EU  XX=Plating Code See Below  For Electrical, Mechanical & Environmental Data, See page 264		
SPECIFY PLATING CODE XX= 10 ◆		
Pin Plating =	10 μ" Au	



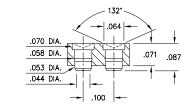
### SERIES 419, 499 • .100" GRID CONCAVE FACE TARGET CONNECTORS FOR SPRING-LOADED ASSEMBLIES • DOUBLE ROW STRIPS





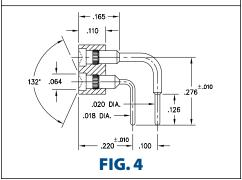
Coplanarity .005". For Pin counts >20 positions, consult Technical Support.

#### FIG. 2



Coplanarity .005". For Pin counts >20 positions, consult Technical Support.

#### FIG. 3



- Series 419 and 499 Spring Target Connectors, supplied in double row strips. Available in SMT and right angle through-hole termination configurations
- Target Connectors provide an excellent goldplated conductive mating surface for spring loaded connectors. These series are offered with a concave face for making contact with our standard .042" dia. spring pin plungers
- Target connectors use MM #1948, #1955, #1957 and #1958/1960 pins. See pages 223.1, 223.2 and 223.3 for details
- Insulators are high temperature thermoplastic



	Series 419006	Standard Solder Tails	
FIG. 1	419-10-200-006000		
	Specify number of pins	04-64	
	Series 419007	Surface Mount	
FIG. 2	419-10-230-007000		
	Specify number of pins	04-72	
FIG. 3	Series 419055	Low Profile Surface Mount	
	419-10-230-055000		
	Specify number of pins	04-72	
	Series 499007	Right Angle Solder Tails	
FIG. 4	499-10-210-007000		
	Specify number of pins	04-64	
RoHS-2 2011/65/EU  XX=Plating Code See Below  For Electrical, Mechanical & Environmental Data, See page 264			
SPECIFY PLATING CODE XX= 10 ◆			
Pin Plating 10 μ" Au			

