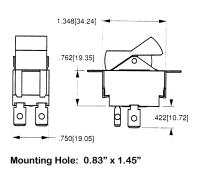
WITCHES ROCKER

AC/DC HEAVY DUTY ROCKER SWITCHES





1.240[31.50]

1.070[27.17]

.080[2.03] T

> ۲ .375[9.53]

SPECIFICATIONS:

	-					
Current Rating:	15A @ 125V AC, 10A @ 250V AC					
-		3/4	HP @ 12	5-250V AC		
Insulation Resistance:		100 Meg ohm (Min.)				
Dielectric Strength:		1000V (Min.)				
Base Material:		Phenolic				
Terminal Type:	.250" Quick Connect					
Part No.	Туре		Action	Actuator		
30-16600	SPST	ON	-	OFF	Black Nylon	
30-16610	SPDT	ON	-	ON	Black Nylon	
30-16620	SPDT	ON	OFF	ON	Black Nylon	
30-16630	DPST	ON	-	OFF	Black Nylon	
30-16660	DPST	(ON)	-	OFF	Black Nylon	
30-16640	DPDT	`ΟΝ΄	-	ON	Black Nylon	
30-16680	DPDT	ON	-	(ON)	Black Nylon	
Note: () = Momentary						

SPECIFICATIONS:

1.145[29.08]

Π 顅

1.086[27.58]

.784[19.91]

.180[29.97]

725[18.42]

.215[5.46]

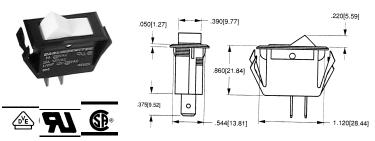
Mounting Hole: 0.872" x 1.072"

Current Rating: Insulation Resistance: Dielectric Strength: Base Material: Terminal Type:				20A @ 125V AC, 15A @ 250VAC, 125A Peak Inrush current 100 Meg ohm (Min.) 1000V (Min.) Nylon .250" Quick Connect		
Part No.	Туре	Action		n	Actuator	
30-16564	DPST	ON	-	OFF	Black Nylon	
30-16625*	DPST	ON	-	OFF	Black Nylon w/on-off Legend	

* 30-16625 = 3/4HP 125-250VAC

"V" STYLE ROCKER SWITCHES

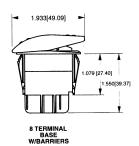
HEAVY DUTY ROCKER SWITCHES



Mounting Hole: 0.55" x 1.125" _____

SEALED LIGHTED ROCKER SWITCHES

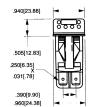




Mounting Hole: 0.83" x 1.45"



BOTTOM VIEW TERMINAL ARRANGEMENT 8 TERMINAL BASE



8 TERMINAL BASE W/BARRIERS

SPECIFICATIONS:

Current Ra		10A @ 125VAC, 5A @ 250 VAC, 1/2HP 125-250VAC					
Insulation Resistance: Dielectric Strength:				100 Meg ohms (Min.) 1000V (Min.)			
Base Mater Terminal T	•	Nylon .250" Quick Connect					
Part No.	Туре	Action		n	Actuator		
30-370	SPST	ON	-	(OFF)	White Nylon		
30-16751*	SPST	OFF	-	(ON)	White Nylon		

Note: () = Momentary

* 30-16751 = 15A @ 125VAC, 10A @ 250VAC, 3/4HP 125-250VAC

_____ SPECIFICATIONS:

Part No. Type Action Actuator 30-16500 SPST ON - OFF Black with Amber Lens 30-16505 SPST ON - OFF Black with Green Lens 30-16510 SPST ON - OFF Black with Red Lens 30-16515 SPST ON - OFF Black with Red Lens 30-16515 SPST ON - OFF Black with Green Lens 30-16520 DPDT ON OFF ON Black with Green Lens 30-16525 DPDT ON OFF ON Black with Green Lens 30-16530 DPDT ON OFF ON Black with Blue Lens 30-16535 DPDT ON OFF ON Black with Blue Lens 30-16560 DPDT ON OFF ON Black with Green Lens 30-16565 DPDT (ON) OFF (ON) Black with Green Lens 30-16565 DPDT (ON) OFF <th></th>	
30-16505SPSTONOFFBlack with Green Lens30-16510SPSTONOFFBlack with Red Lens30-16515SPSTONOFFBlack with Blue Lens30-16520DPDTONOFFON30-16525DPDTONOFFON30-16530DPDTONOFFON30-16535DPDTONOFFON30-16535DPDTONOFFON30-16560DPDTONOFFON30-16565DPDT(ON)OFF(ON)30-16565DPDT(ON)OFF(ON)30-16565DPDT(ON)OFF(ON)30-16570DPDT(ON)OFF(ON)30-16570DPDT(ON)OFF(ON)Black with Red LensSo-16570DPDT(ON)	
30-16510 SPST ON OFF Black with Red Lens 30-16515 SPST ON OFF Black with Blue Lens 30-16520 DPDT ON OFF ON Black with Amber Lens 30-16525 DPDT ON OFF ON Black with Green Lens 30-16530 DPDT ON OFF ON Black with Green Lens 30-16535 DPDT ON OFF ON Black with Blue Lens 30-16560 DPDT ON OFF ON Black with Blue Lens 30-16565 DPDT (ON) OFF (ON) Black with Green Lens 30-16565 DPDT (ON) OFF (ON) Black with Green Lens 30-16565 DPDT (ON) OFF (ON) Black with Green Lens 30-16565 DPDT (ON) OFF (ON) Black with Green Lens 30-16565 DPDT (ON) OFF (ON) Black with Red Lens	
30-16515 SPST ON - OFF Black with Blue Lens 30-16520 DPDT ON OFF ON Black with Amber Lens 30-16525 DPDT ON OFF ON Black with Green Lens 30-16530 DPDT ON OFF ON Black with Green Lens 30-16535 DPDT ON OFF ON Black with Blue Lens 30-16535 DPDT ON OFF ON Black with Blue Lens 30-16560 DPDT ON OFF ON Black with Blue Lens 30-16565 DPDT ON OFF (ON) Black with Amber Lens 30-16565 DPDT (ON) OFF (ON) Black with Green Lens 30-16570 DPDT (ON) OFF (ON) Black with Red Lens	
30-16520 DPDT ON OFF ON Black with Amber Lens 30-16525 DPDT ON OFF ON Black with Green Lens 30-16530 DPDT ON OFF ON Black with Green Lens 30-16535 DPDT ON OFF ON Black with Blue Lens 30-16560 DPDT (ON) OFF (ON) Black with Amber Lens 30-16565 DPDT (ON) OFF (ON) Black with Green Lens 30-16565 DPDT (ON) OFF (ON) Black with Green Lens 30-16565 DPDT (ON) OFF (ON) Black with Green Lens 30-16570 DPDT (ON) OFF (ON) Black with Red Lens	
30-16525 DPDT ON OFF ON Black with Green Lens 30-16530 DPDT ON OFF ON Black with Red Lens 30-16535 DPDT ON OFF ON Black with Blue Lens 30-16535 DPDT ON OFF ON Black with Blue Lens 30-16560 DPDT (ON) OFF (ON) Black with Amber Lens 30-16565 DPDT (ON) OFF (ON) Black with Green Lens 30-16570 DPDT (ON) OFF (ON) Black with Red Lens	
30-16530 DPDT ON OFF ON Black with Red Lens 30-16535 DPDT ON OFF ON Black with Red Lens 30-16535 DPDT ON OFF ON Black with Blue Lens 30-16560 DPDT (ON) OFF (ON) Black with Amber Lens 30-16565 DPDT (ON) OFF (ON) Black with Green Lens 30-16570 DPDT (ON) OFF (ON) Black with Red Lens	
30-16535 DPDT ON OFF ON Black with Blue Lens 30-16560 DPDT (ON) OFF (ON) Black with Amber Lens 30-16565 DPDT (ON) OFF (ON) Black with Green Lens 30-16570 DPDT (ON) OFF (ON) Black with Red Lens	
30-16560 DPDT (ON) OFF (ON) Black with Amber Lens 30-16565 DPDT (ON) OFF (ON) Black with Green Lens 30-16570 DPDT (ON) OFF (ON) Black with Red Lens	
30-16565 DPDT (ON) OFF (ON) Black with Green Lens 30-16570 DPDT (ON) OFF (ON) Black with Red Lens	
30-16570 DPDT (ON) OFF (ON) Black with Red Lens	
30-16575 DPDT (ON) OFF (ON) Black with Blue Lens	
30-16580* SPST ON - OFF Black Nylon**	
30-16585 DPDT ON - ON Black Nylon**	
30-16590 DPDT ON OFF ON Black Nylon**	

Note () = Momentary

* 30-16580 15A @ 125VAC, 10A@ 250VAC, 1/2HP 125-250VAC, UL/CSA ** =Non Lighted

Lamp is incandescent 12V Rated @ 10,000 Hrs.

162