275 Series - Motor Reversing Contactor 2X - 3PST, 15 Amp



The 275 series is a 2 coil, compact motor reversing contactor which finds extensive applications in the industrial door operator industry, the hoist industry and electronic wheel balancers, to name a few. The 275 series has Quick connect coil terminals extending out the back (opposite the contact terminals), mechanically interlocked armatures is a standard feature.



GENERAL SPECIFICATIONS (@ 25° C)

Contacts: Contact Configuration Contact Material Contact Rating 120 / 240VAC Resistive Motor 120VAC 1 Phase Motor 240VAC 1 Phase Motor 240VAC 2-3 Phase Motor 480 / 600VAC 2-3 Phase Contact Resistance, Initial

Coil:

Timing:

Operate Time (max)

Release Time (max)

Coils Available Nominal Coil Power Input Voltage Tolerance - AC Input Voltage Tolerance - DC Drop-out voltge Duty 3Hp 100milliohms max @ 6VDC AC and DC 17VA 4.9W 85% to 110% of nominal

80% to 110% of nominal

10% of nominal

Continuous

50mS

30mS

3PST-NO Double Make per side

Silver alloy

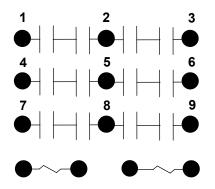
15 Amp / 10 Amp

1Hp

1.5Hp 3Hp



275 Wire Diagram



Dielectric Strength:
Across Open Contacts
Between Mutally Insulated Points
Insulation Resistance

2500 VRMS 2500 VRMS 1000 Megohms @ 500 VRMS

Temperature:

 Operating
 -34 to 74°C (-30 to 165°F)

 Storage
 -40 to 105°C (-40 to 221°F)

Life Expectancy:

Electrical (full load operations) Mechanical (no load operations)

Miscellaneous: Mounting Position

Enclosure Weight Vertical , Contacts Up Semi-Enclosed 16.0oz (406 grams)

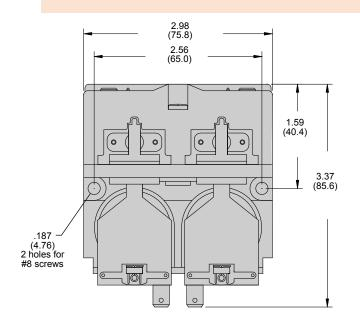
100,000

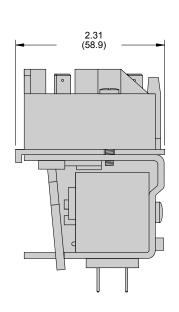
5,000,000

3/7

Motor Relays 15 - 75 Amp

Outline Dimensions Dimensions Shown in inches & (millimeters)





UP Recommended Mounting Position Section 3

Coil Specifications AC Coil, 50/60HZ DC Coil Nominal Resistance Resistance Nominal voltage ohms ±10% voltage ohms ±10% 12 1.24 12 31 24 4.80 24 125 110-120 125 32 210 220-240 500 48 500

Coil Voltage AC: 12, 24, 120, 240 (Add VAC) DC: 12, 24, 125 (Add VDC)



www.struthers-dunn.com (843) 664-3303