# Fair-Rite Products Corp. Your Signal Solution<sub>®</sub>

Fair-Rite Products Corp. PO Box J,One Commercial Row, Wallkill, NY 12589-0288 Phone: (888) 324-7748 www.fair-rite.com

# 

Figure 5

Part Number:	2644373841
Frequency Range:	Connector Plates
Description:	44 MULTI-HOLE PLATE
Application:	Suppression Components
Where Used:	Cable Component
Part Type:	Connector EMI Suppression Plates
	· • • • •

#### **Mechanical Specifications**

Weight: 2.800 (g)

#### Part Type Information

To provide suppression of conducted EMI at critical interfaces Fair-Rite has available a line of suppression plates that can be used with many types of connectors. All connector plates are supplied in the NiZn 44 grade ideally suited for this application because of its high impedance along with a high resistivity.

-Connector plates are controlled for impedances only. Minimum impedance values are specified for the + marked frequencies. The minimum impedance is typically the listed typical impedance less 20%. Single turn impedance tests are performed on the 4193A Vector Impedance Analyzer, using the shortest practical wire length.

-The 'C' Dimension can be modified to suit specific applications.

-For any connector EMI suppression plate requirement not listed here, feel free to contact our customer service group for availability and pricing.

-Explanation of Part Numbers: Digit 1&2 = product class and 3&4 = the 44 material grade.

Fair-Rite Product's Catalog Part Data Sheet, 2644373841 Printed: 2013-07-03



Fair-Rite Products Corp. Your Signal Solution®

### Ferrite Components for the Electronics Industry

Fair-Rite Products Corp. PO Box J.One Commercial Row, Wallkill, NY 12589-0288 Phone: (888) 324-7748 www.fair-rite.com

#### Fair-Rite Product's Catalog Part Data Sheet, 2644373841 Printed: 2013-07-03



#### **Mechanical Specifications**

Dim	mm	mm	nominal	inch
		tol	inch	misc.
А	20.30	±0.25	0.800	-
В	10.15	-0.40	0.392	-
С	3.18	±0.13	0.125	-
D	2.54	±0.13	0.100	-
E	2.54	±0.10	0.100	-
F	1.22	±0.07	0.048	-
G	-	-	-	-
H	-	-	-	-
J	-	-	-	_
К	-	-	-	-

#### **Electrical Specifications**

Typical Impedance ( )		
25 MHz+ 30		
100 MHz+	51	

Electrical Properties	

### Land Patterns

$\vee$	W	Х	Υ	Z
	ref			
-	-	-	-	-
-	-	-	-	-

#### Winding Information

Turns	Wire	1st Wire	2nd Wire
Tested	Size	Length	Length
-	-	-	-

#### **Reel Information**

Tape Width	Pitch	Parts 7 "	Parts 13 "	Parts 14 "
mm	mm	Reel	Reel	Reel
-	-	-	-	-

#### Package Size

Pkg Size
-
(-)

#### **Connector Plate**

# Holes	# Rows
16	2

Legend

+ Test frequency

Preferred parts, the suggested choice for new designs, have shorter lead times and are more readily available.

The column H(Oe) gives for each bead the calculated dc bias field in oersted for 1 turn and 1 ampere direct current. The actual dc H field in the application is this value of H times the actual NI (ampere-turn) product. For the effect of the dc bias on the impedance of the bead material, see figures 18-23 in the application note How to choose Ferrite Components for EMI Suppression.

A ½ turn is defined as a single pass through a hole.

I/A - Core Constant

A<sub>e</sub>: Effective Cross-Sectional Area

 $A_{I}$  - Inductance Factor  $\left(\frac{L}{N^{2}}\right)$ 

N/AWG - Number of Turns/Wire Size for Test Coil

I e: Effective Path Length

V<sub>e</sub>: Effective Core Volume

NI - Value of dc Ampere-turns




Fair-Rite Product's Catalog Part Data Sheet, 2644373841 Printed: 2013-07-03



## **Ferrite Material Constants**

Specific Heat	0.25 cal/g/ºC
Thermal Conductivity	3.5 - 4.5 mW/cm - °C
Coefficient of Linear Expansion	8 - 10x10 <sup>-6</sup> /ºC
Tensile Strength	4.9 kgf/mm <sup>2</sup>
Compressive Strength	42 kgf/mm <sup>2</sup>
Young's Modulus	15x10 <sup>3</sup> kgf/mm <sup>2</sup>
Hardness (Knoop)	650
Specific Gravity	$\approx$ 4.7 g/cm <sup>3</sup>
The above quoted properties are typical for Fair-Rit	e MnZn and NiZn ferrites.

See next page for further material specifications.



Fair-Rite Products Corp. PO Box J,One Commercial Row, Wallkill, NY 12589-0288 Phone: (888) 324-7748 www.fair-rite.com

A NiZn ferrite developed to combine a high suppression performance, from 30 MHz to 500 MHz, with a very high dc resistivity.

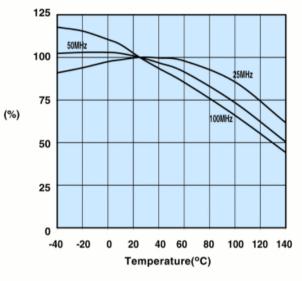
SM beads, PC beads, wound beads, round cable snap-its, and connector EMI suppression plates are all available in 44 material.

#### Fair-Rite Product's Catalog Part Data Sheet, 2644373841 Printed: 2013-07-03



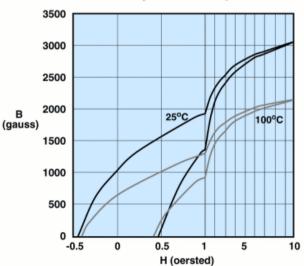
#### 44 Material Characteristics: Unit Property Symbol Value Initial Permeability 500 μ, @ B < 10 gauss Flux Density в 3000 aauss @ Field Strength oersted н 10 **Residual Flux Density** В, 1100 gauss Coercive Force oersted H, 0.45 Loss Factor 10-6 125 $tan \delta/\mu_1$ @ Frequency MHz 1.0 Temperature Coefficient of %/°C 0.75 Initial Permeability (20 -70°C) **Curie Temperature** °C T<sub>e</sub> >160 Resistivity $\Omega$ cm 1x10<sup>s</sup> ρ

#### Percent of Original Impedance vs. Temperature

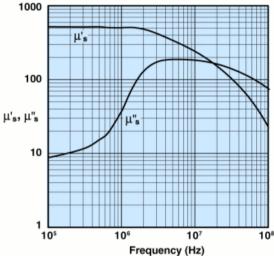


Measured on a 2644000301 using the HP4291A.

Hysteresis Loop

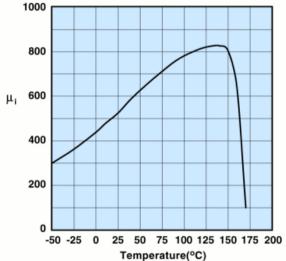


Complex Permeability vs. Frequency




Measured on a 17/10/6mm toroid using the HP 4284A and the HP 4291A.



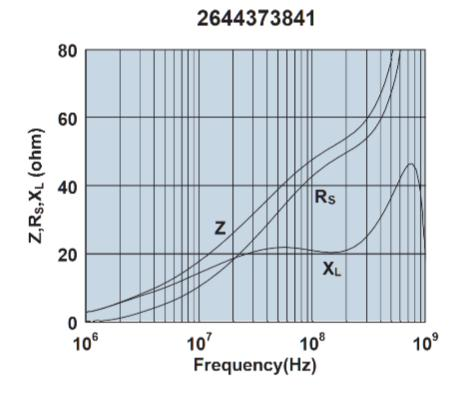


Measured on a 17/10/6mm toroid at 100kHz.

Measured on a 17/10/6mm toroid at 10kHz.



Fair-Rite Product's Catalog Part Data Sheet, 2644373841 Printed: 2013-07-03



Impedance, reactance, and resistance vs. frequency.