SOLID STATE DIGITAL HOURMETERS & COUNTERS

700 SERIES





DESCRIPTION

The Curtis 700 Series are highly reliable solid state hour meters and counters that offer an unprecedented combination of patented technology, performance, reliability and value.

MODEL 700:	2-Wire Hour Meter, displays only when powered.
	Available in AC/DC.

MODEL 701: 3-Wire Hour Meter, has a provision or continuous display. Available in AC/DC and DC-only.

MODEL 703: Pulse Counter. Available in AC/DC and DC-only.

APPLICATIONS

A wide variety of industrial and commercial applications, including scheduled maintenance, warranty and leasing – for medical equipment, transport and industrial vehicles and other industrial equipment.

FEATURES

- All-8's LCD function test: each digit displays an eight for one second after power-up.
- Attractive 6-digit LCD 5mm or 7mm high digits (7mm with optional backlighting) are much easier to read than electromechanical meters, which have only 3mm high digits.
- Silent operation no moving parts. Eliminates annoying gear and motor noise.
- Exceptional reliability due to nonvolatile memory (EEPROM) which retains data for 25+ years.
- Wide voltage ranges, for example, one unit can be powered from 75 to 270 VAC anywhere between 48 and 440 Hz – ideal for distribution and worldwide markets without having to stock multiple model types.
- Electrical reset (optional).
- Available in ten case styles all fit in standard hour meter/ counter cutouts.
- Multiple mountings available Metal U-bracket, "U" clamp/ stud (D, Q, R and S cases), flange mount with hardware (F, T, G, J cases), or mounting clip (G, L, Y, Z, cases).
- Backlit units allow external illumination control, i.e., on/off or dimmer (12VDC only).
- Flashing hourglass icon indicates when the hour meter is accumulating time.
- Memory will arm only when power has been applied for five seconds (with no loss of time or counts).
- Low power consumption.
- UL and CE recognized.

SPECIFICATIONS

Case Style	Bezel Shape	Lens Material	Case Material	IP Rating Front/Rear	Termination	UL ⁵ /CE	Suggested Panel Cutout m
D	Rectangular	Acrylic	ABS	65/50	3/16″ Spade	Yes	45.0 x 22.2
F/T	Hexagonal	Acrylic	ABS	65/65	Spade ⁷	Yes	36.8 x 24.1
G	Hexagonal	Acrylic	ABS	65/65 ¹	Packard (2 pin) ²	Yes	36.8 x 24.1
J	Hexagonal	Acrylic	ABS	65/65 ¹	Packard (4 pin) ³	Yes	36.8 x 24.1
L	Rectangular	Polycarbonate	Polycarbonate	65/40	Molex ⁴	Yes	36.8 x 24.1
Q	Round	Glass	Polycarbonate	65/50 ⁶	1/4″ Spade	Yes	ø52 (ø2–1/16)
R (5mm)	Round	Glass	Polycarbonate	65/50 ⁶	3/16″ Spade	Yes	ø52 (ø2–1/16)
R (7mm)	Round	Glass	Polycarbonate	65/50	1/4″ Spade	Yes	ø52 (ø2–1/16)
S	Square	Glass	ABS	52/50	1/4″ Spade	Yes	45.0 x 45.0
Y	Rectangular	Acrylic	ABS	65/65 ¹	Packard (4 pin) ³	Yes	36.8 x 24.1
Z	Rectangular	Acrylic	ABS	65/65	1/4″ Spade	Yes	36.8 x 24.1

Display	6 digit LCD, 5 or 7mm high, 6 o'clock viewing angle
Range & Resolution	Hour meters: 99,999.9 hours Counters: 999,999 counts
Accuracy	Hour meters: 0.1% Counters: ±1 count
Humidity	95%, non-condensing at 38°C
Operating Temperature	-40°C to +85°C (-40°F to +185°F)
Storage Temperature	–50°C to +85°C (–58°F to +185°F)
Mechanical Shock	SAE J 1378, 55g
Mechanical Vibration	SAE J 1378, 20g
Operating Frequency (AC powered units)	48 to 440 Hz
Memory	Main power must be applied for 5 seconds to arm memory (with no loss of time/counts). EEPROM, data retained for 25+ years without power.
Current Consumption (Power Terminals)	0.5mA max. @ 5VDC (0512D models) 0.8mA max. @ 12VDC (1248D models) 1.0mA max. @ 120VAC 2.0mA max. @ 230VAC
Input Signal (DC-only)	Counters (703 only): 500 Hz. max., 50% duty cycle (1 ms low, min., between consecutive highs).
Input Signal (AC/DC)	Hour meters (701 only): Power must be applied for 0.5s, min., to accumulate time. Counters (703 only): 1 Hz. max., 50% duty cycle (500ms low, min., between consecutive highs)
Reset	50ms min. at operating voltage. Main power must be applied for a minimum of 250ms prior to reset signal.

NOTES:

1. Mating connector must be installed.

2. Equivalent to Delphi-Packard connector P/N 12162000 2-pin.

3. Equivalent to Delphi-Packard connector P/N 15336035 4-pin.

4. Equivalent to Molex connector P/N 43045-0412.

- 5. UL files AU1841 and E45175.
- 6. R(5mm) and Q housings also available in a 65/65 version (see model encodement).
- 7. F= 1/4", T= 3/16"

MODEL ENCODING

700	R	R	001	ο	0512D0612A
Model	Case Style	Resetability	Additional Feature	Logo*	Operating Voltage
700 =	D	$\mathbf{R} = \text{Electrically}$	001 = 5mm, non-	0 =	0512D = 5–12VDC nom., 4.75–15VDC abs.
(2-wire hour meter,	F/T	resettable	backlit display (Standard)	Curtis Logo	1248D = 12-48VDC nom., 9-60VDC abs.
AC/DC only)	G1	N = Non- resettable	091 = Epoxy filled unit	N =	48150D = 48–150VDC nom., 36–185VDC abs.
701 =	J		(moisture resis- tant, Q, R (5mm),	No Logo	0512D0612A = 5–12VDC nom., 4.75–15VDC abs.
(3-wire	L2		cases only)	LOGO	6–12VAC nom., 5–15VAC abs.
hour meter, AC/DC or	Q		601 = 7mm, backlit		1248D2060A = 12–48VDC nom., 9–60VDC abs. 20–60VAC nom., 15–75VAC abs.
DC-only	R		display (R or S case only)		48150D100230A = 48–150VDC nom., 36–185VDC abs.
703 = (3-wire	S		701 = 7mm, non-backlit		100–230VAC nom., 75–270VAC abs.
counter, AC/DC or	Y		display (R or S case only)		
DC-only)	Z		cuse only		

1. Only model offered: 700GN001N1248D2060A

2. Only models offered: 700LN001N1248D2060A, 700LN001N48150D100230A and 701LN001N1248D

* Custom logos are available

Backlight available on 7mm R or S cases only.

WIRING GUIDE

Case Style	Pin 1	Pin 2	Pin 3	Pin 4	Pin 5	Pin 6
D, F, T, J,Q, R (5mm), Y &	Z V+	V–	I	R	N/A	N/A
G	V+	V–	N/A	N/A	N/A	N/A
L	V+	V–	I	N/A	N/A	N/A
R (7mm), S	V+	V-	R	I	L	N/A

V+ Operating voltage

V– Common (ground)

I Enable (Optional, use operating voltage to power this pin to record elapsed time (701) or increment count (703).)

R Reset (Optional, supply with operating voltage when unit is to be reset to 0.)

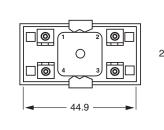
L Lighting control (Optional, 9–15VDC absolute only, regardless of operating voltage.)

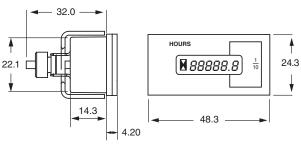
NC No connection

DIMENSIONS mm

Case Style D

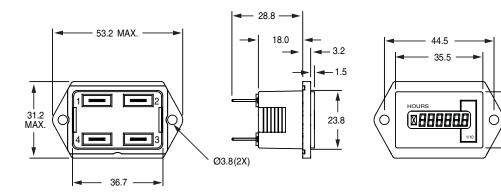






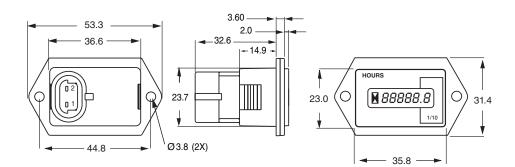
Case Style F/T





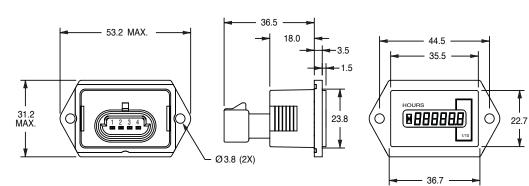
Case Style G





Case Style J





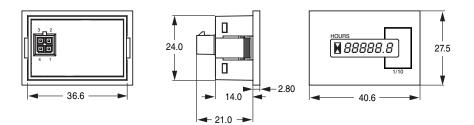
Î

22.7

DIMENSIONS mm continued

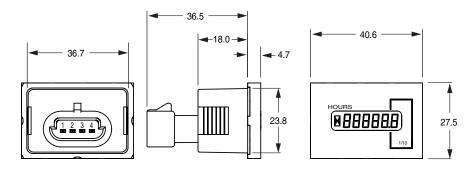
Case Style L





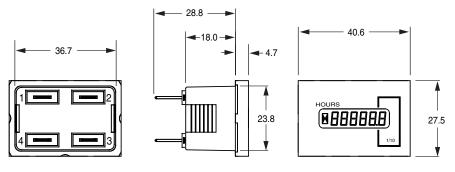
Case Style Y





Case Style Z

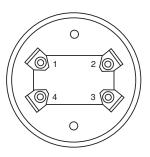


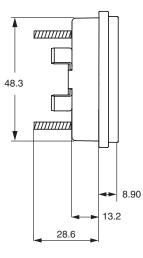


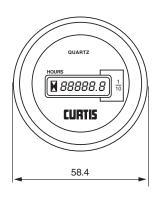
DIMENSIONS mm continued

Case Style Q



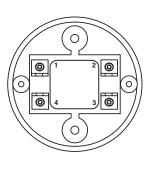


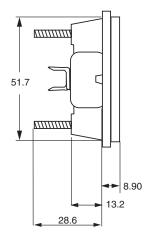


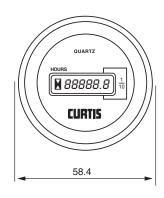


Case Style R (5mm)



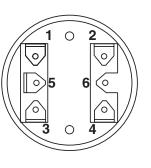


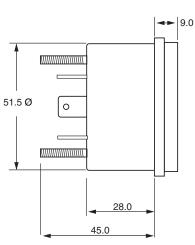


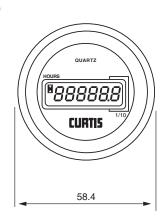


Case Style R (7mm)





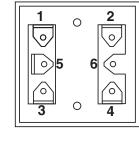


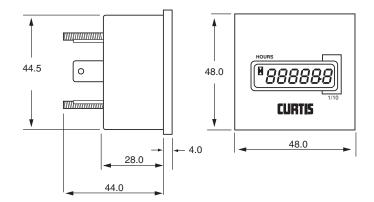


DIMENSIONS mm continued

Case Style S







700 SERIES HARDWARE

Case Style	F,	F, T		G,J		D,Q,R,S		Y		Z	
Shipping Style	Carton Bulk		Carton		BulkCarton		BulkCarton		BulkCarto		Bulk
Steel Slot Screws	2	2	2	2							
Steel Hex Nuts		2		2		2					
Plastic Thumb Nuts	2		2		2						
Lock Washers	2	2	2	2	2	2					
Faston Terminals	4				4				4		
Plastic Bracket							1	1	1	1	
Metal U Bracket					1	1					

Note: L case does not require hardware.

ACCESSORIES

Curtis P/N	Description
17607303	Plastic mounting bracket for F, T, G, J, Y & Z models
12237003	External Dash Mounting Bracket for 52mm round gauges
13210001	Meter Guard (1 box of 10 meter guards) R & Q models
13515801	3-Hole Mounting Kit, for Ø2.53" mounting holes
13515905	3-Hole Mounting Kit, for Ø2.44" mounting holes
15336002	Gasket for F, T, G and J cases
15336003	Gasket for R (5mm) case
15336005	Gasket for Q and R (7mm) cases

