16

1613 14

Power supply connectors

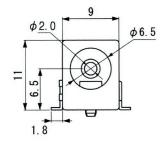


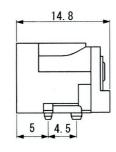
Power supply chassis socket, angular version, with break contacts, for printed circuit boards, surface mounting technology (SMT)

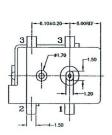
State: Active

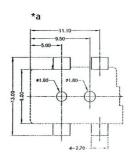
1 of 3 01/2018

16 1613 14











*a printed circuit board layout, components side view

Environmental conditions

Temperature range -25 °C/+85 °C

Materials

Insulating body PA, V-0 according to UL94
Contact CuZn/CuSn, silver-plated

Mechanical data

Diameter opening6,5 mmDiameter center pin2,0 mmMating cycles≥ 5000Insertion force1,96–19,6 N 1 Withdrawal force1,96–19,6 N 1

¹ measured with a gauge plug

Electrical data (at Tamb 20 °C)

 $\begin{array}{ll} \mbox{Contact resistance} & \leq 30 \ m\Omega \\ \mbox{Rated current} & 2,5 \ \mbox{A} \\ \mbox{Rated voltage} & 13,5 \ \mbox{V DC} \\ \mbox{Rated impulse voltage} & 500 \ \mbox{V/60 s} \\ \mbox{Insulation resistance} & \geq 100 \ \mbox{M}\Omega \\ \end{array}$

Associated products

Counterparts

 C² 1633 02
 C² 1633 03
 C² NES/J 21

 C² NES/J 21 W
 C² NES/J 210
 C² XNES/J 210

2 of 3 01/2018



16 1613 14

Designation	Pole Number	PU (Pieces)	MDQ (Pieces)
1613 14 VP3	2	350	350

Packaging:

on reel

3 of 3 01/2018