

## HIGH-PERFORMANCE FAN HEATER

# DCR 030 | DC 24 V, DC 56 V - 200 W to 800 W



- > High DC heating performance
- > Integrated adjustable thermostat or hygrostat
- > Small hysteresis

- > Integrated switch module
- > Screw mounting
- > Optical indicator (LED)

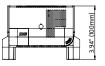
The compact high performance fan heater DCR 030 prevents formation of condensation and frost and provides an evenly distributed interior air temperature in enclosures with electric/electronic components. The fan heater is available with an integrated electronic thermostat or integrated electronic hygrostat. The model with thermostat is available with internal or external sensor. The fan heater with integrated hygrostat is equipped with an external sensor. The external sensor can be positioned freely anywhere in the enclosure for precise measurements of temperature and humidity. The DCR 030 was designed as a stationary unit for the bottom of the enclosure. For wall fixing the fan heater DCR 130 is recommended.



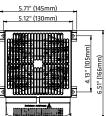










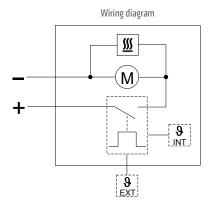




### TECHNICAL DATA

Heating element	high performance cartridge		
Overheat protection	with automatic reset and second-tier one shot fuse to protect against overheating in case of fan failure		
Heater body	extruded aluminium profile		
Axial fan, ball bearing	service life 50,000 h at +77 °F (+25 °C)		
Air flow, free blowing	94 cfm (160 m³/h)		
Connection	2-pole "Push-In" connection clamp stranded wire¹ AWG 16 (1.5 mm²) with strain relief; max. AWG 12 (2.5 mm²)		
Housing	plastic, UL 94V-0, black		
Mounting	M5 screws and washers (not included), torque 2 Nm max.		
Mounting position	vertical airflow (air outlet up)		
Dimensions	3.9 x 5.7 x 6.5" (100 x 145 x 166 mm)		
Weight	approx. 2.86 lbs. (1.3 kg)		
Operating temperature	-4 to +167 °F (-20 to +75 °C)		
Storage temperature	-40 to +176 °F (-40 to +80 °C)		
Operating / Storage humidity	max. 90 % RH (non-condensing)		
Protection type / Protection class	IP20 / II (double insulated)		
Approvals	UL File No. E234324, VDE, EAC		
Note	other versions (heating capacities, setting ranges) as well as operating voltage DC 48 V on request		

<sup>&</sup>lt;sup>1</sup> When connecting with stranded wires, wire end ferrules must be used.





Part No.	Model	Operating voltage	Heating capacity	Recommended pre-fuse T (time-delay)	Setting range <sup>3</sup> temperature / humidity
03092.1-16	Thermostat with internal sensor	DC 24 V	200 W	25.0 A	-4 to 104 °F
03092.1-17	Thermostat with connector for external sensor <sup>2</sup>	DC 24 V	200 W	25.0 A	-4 to 104 °F
03097.3-16	Thermostat with internal sensor	DC 56 V	800 W	25.0 A	-4 to 104 °F
03097.3-17	Thermostat with connector for external sensor <sup>2</sup>	DC 56 V	800 W	25.0 A	-4 to 104 °F
03092.1-03	Hygrostat with connector for external sensor <sup>2</sup>	DC 24 V	200 W	25.0 A	40 to 90 % RH
03095.3-03	Hygrostat with connector for external sensor <sup>2</sup>	DC 56 V	600 W	25.0 A	40 to 90 % RH


<sup>&</sup>lt;sup>2</sup> The external sensor needs to be ordered separately.

#### ACCESSORIES

The external sensor is not included in the delivery of the DCR 030. It can be ordered separately.

#### **EXTERNAL SENSOR**

The external sensor can be positioned freely anywhere in the enclosure for precise measurements of temperature and humidity.



Part No.	Length
267071	3.28 ft (1 m)
267072	6.56 ft (2 m)
267126	9.84 ft (3 m)

<sup>&</sup>lt;sup>3</sup> Switching difference temperature: 3 K (±1 K tolerance) at +77 °F (+25 °C), 50 % RH; Switching difference humidity: 4 % RH (±1 % tolerance) at +77 °F (+25 °C), 50 % RH.