

www.stego.de | www.stego.co.uk | www.stegonorden.se

# **FILTER FAN PLUS** FPI/FP0 291 x 291 mm



- > New air-flap outlet technology for high airflow
- > Easy mounting
- > Protection type test/Environmental rating by independent testing institutes (VDE and UL)
- > Two systems for optimal airflow (FPI/FPO)
- > Standard enclosure cut-out sizes (5 sizes)
- > One filter mat

Filter fans are used to provide an optimum climate in enclosures and cabinets with electrical/electronic components. The interior temperature of an enclosure can be reduced by channelling cooler filtered outside air into the enclosure thus expelling heated internal air. The resulting airflow prevents formation of localised hot pockets in installations and protects electronic components from overheating.

The Filter Fan Plus series uses a new air-flap outlet technology for the air outlet and thus reaches a high degree of airflow. A ratchet mechanism is used for mounting and provides high stability and tightness. Depending on the application there are two systems that are available -- the FPI or FPO system. The FPI system is a standard installation with a filter fan in the lower part of the enclosure which ensures that fresh air is fed into the enclosure (airflow direction "In"). This system consists of a filter fan and exit filter. Whereas in the FPO system, the filter fan is located in the upper area of the enclosure to avoid heat buildups (airflow direction "Out"). The FPO system is composed of an intake filter and exit filter fan. The Filter Fan Plus series has been designed for indoor use.

# **TECHNICAL DATA**



Axial fan, ball bearing	service life L10 at +40 °C (+104 °F): min. 76,000 h rotor metal
Connection	3-pole clamp for 2.5 mm <sup>2</sup> , clamping torque 0.8 Nm max.
Casing, hood, flaps	plastic according to UL94 V-0, light grey; UV light resistant according to UL746C (f1)
Enclosure cut-out	291 x 291 mm
Mounting frame	4 built-in ratchet braces for mounting (6 notches for wall thickness 1 – 4 mm). Additional use of screws possible if needed <sup>1</sup> .
Filter mat	G3 acc. to DIN EN 779, average arrestance $A_{\rm a}84$ %
Filter material	synthetic fibre with progressive construction, temperature resistant to +100 °C, self-extinguishing class F1, moisture resistant to 100 % RH, reusable
Operating temperature	50 Hz: -25 to +55 °C (-13 to +131 °F) 60 Hz: -25 to +35 °C (-13 to +95 °F)
Storage temperature	-40 to +70 °C (-40 to +158 °F)
Operating/Storage humidity	max. 75 % RH (non-condensing)
Protection type/Protection class	IP54 / I (earthed)
Environmental rating UL/NEMA	UL TYPE 12 / NEMA 12
Approvals	VDE, UL File No. E234324, EAC
Note	other voltages on request

<sup>1</sup> Drilling marks for screw mounting are indicated on mounting frame.

# AIRFLOW DIRECTION "IN": FILTER FAN FPI 018

Air outlet

Air intake through filter mat with fan

through flaps

**SYSTEM FPI** 

warm

cold

Art. No.	Operating voltage	Air volume, free flow	Air volume with exit filter	Current consumption (50/60 Hz)	Power consumption	Average noise level (DIN EN ISO 4871)	Depth in enclosure	Weight (approx.)	Filter mat
01874.0-30	AC 230 V, 50/60 Hz	433 m³/h	320 m³/h	400/480 mA	95 W	62 dB	160 mm	3.1 kg	G3
01874.9-30	AC 115 V, 50/60 Hz	394 m <sup>3</sup> /h	289 m³/h	660/800 mA	90 W	61 dB	160 mm	3.1 kg	G3

# AIRFLOW DIRECTION "IN": EXIT FILTER FPI 118

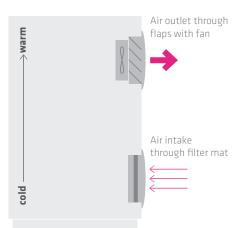
Art. No.	Depth in enclosure	Weight (approx.)	Air outlet	
11874.0-00	50 mm	1.0 kg	air-flap outlet technology	



•
<b>*</b>
h
m max.
)
ng class F1,
Filter mat
G3
G3



# SYSTEM FPO



# AIRFLOW DIRECTION "OUT": FILTER FAN FPO 018

Art. No.	Operating voltage	Air volume, free flow	Air volume with exit filter	Current consumption (50/60 Hz)	Power consumption	Average noise level (DIN EN ISO 4871)	Depth in enclosure	Weight (approx.)	air outlet
01884.0-00	AC 230 V, 50/60 Hz	727 m³/h	413 m³/h	400/480 mA	95 W	63 dB	160 mm	3.2 kg	air-flaps
01884.9-00	AC 115 V, 50/60 Hz	703 m³/h	391 m³/h	660/800 mA	90 W	62 dB	160 mm	3.2 kg	air-flaps

### AIRFLOW DIRECTION "OUT": INTAKE FILTER FPO 118

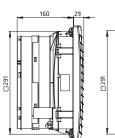
Art. No.	Depth in enclosure	Weight (approx.)	Filter mat
11884.0-30	25 mm	0.8 kg	G3 acc. to DIN EN 779, average arrestance $A_{\rm a}84$ %

#### FILTER MAT FM 086

Filter class	283 x 283 mm	Average arrestance Aa	1 packing unit	
G3 acc. to DIN EN 779	Art. No. 08637.0-00	84 %	5 pieces	

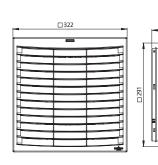
# TECHNICAL DRAWINGS

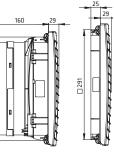




FPI 018

FPI 118





FPO 018 FPO 118





